

PLAN ON PRIORITY AREAS FOR INTERVENTION ON BASIC SERVICES AND HUMAN SETTLEMENTS

SEPTEMBER 2023

PRESENTATION OUTLINE

- 1. Purpose of the presentation
- 2. Background
- 3. Pressure areas
- 3.1. Water services
- 3.2. Sanitation services
- 3.3. Electricity services
- 3.4. Roads and Storm water infrastructure
- 3.5. Integrated humans settlement projects





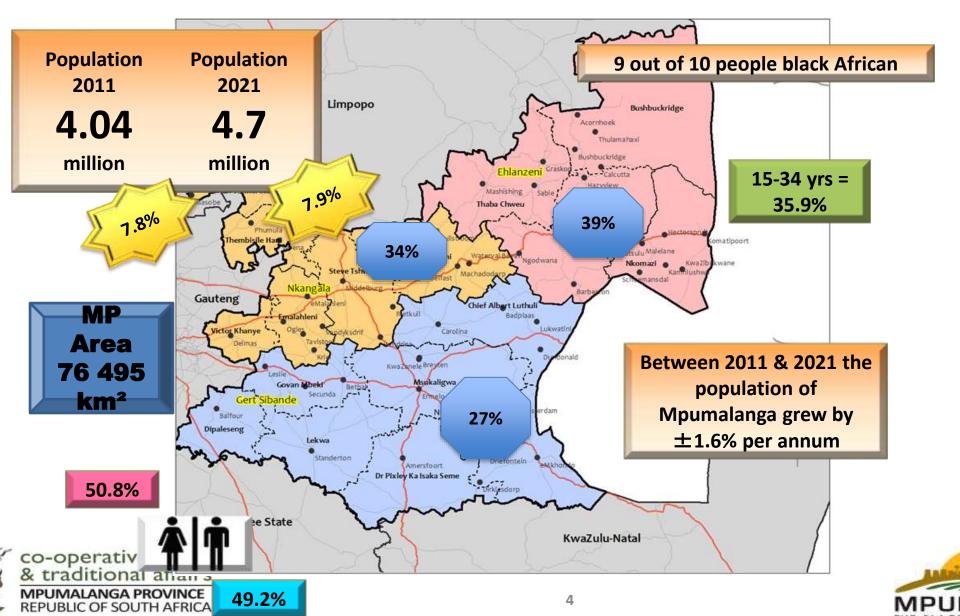
PURPOSE OF THE PRESENTATION

The purpose of the presentation is to outline high impact basic services pressure areas and human settlements initiatives with emphasis on the following considerations:

- Catalytic projects to be delivered within a 10 month duration,
- **Required budgets** within the set timeframes;
- Project Delivery **Budget Shortfalls**;
- Delivery Milestones and Outputs/job opportunities; and
- Number of Households to benefit out of the set human settlements delivery targets.



BACKGROUND



BACKGROUND TO MPUMALANGA PROVINCE

Leading challenges facing Mpumalanga Municipalities

According to the Community Survey (CS) of Stats SA, the 5 leading challenges facing Municipalities as perceived by households in Mpumalanga are the following:

- Lack of safe and reliable water supply.
- 2. Lack of/inadequate employment opportunities.
- Inadequate roads.
- 4. Cost of electricity.
- 5. Cost of water.

Important information for decision-making purposes at municipal level and especially for IDP, budget and LED purposes. Also very relevant in the implementation of the District Development Model (DDM).

	PROVINCIAL SUMMARY OF SHORTFALL ON PRESSURE AREAS										
Service			,		Integrated Human Settlement R'000						
Shortfall	R1 086 012,00	R1 010 956,00	R612 505,00	R1 069 628,00	R1 389 126,00						





BACKGROUND TO MPUMALANGA PROVINCE

Leading challenges facing Mpumalanga Municipalities

Indicator	I CANCILE JULL	Community Survey 2016	General Household 2019	General Household 2021	Trend 2011- 2021
Total no. of households	1 075 488	1 238 861	1 332 000	1 354 000	1
No. of HH with access to Water	939 959 (87.4%)	1 090 892 (88%)	1 134 864 (85%)	1 190 166 (87.9%)	•
No. of HH with access to Flush/ Chemical toilets	485 791 (45%)	607 082 (49%)	848 484 (64%)	871 976 (64.4%)	1
No. of HH with access to Electricity	967 138 (90%)	1 123 038 (91%)	1 200 132 (90%)	1 245 680 (92%)	1
No. of HH with access to Refuse removal	542 206 (50%)	594 892 (48%)	499 500 (38%)	541 600 (40%)	↓

Basic service delivery

- Between 2011 and 2021 the number of households in the Mpumalanga Province had increased from 1 075 488 to 1 354 000 which is an increase of approximately 25%.
- ☐ The increase on the number of households has slowed down the increase on access to water which can be clearly seen in the reduction of access in 2019 when compared to access to water in 2016. However, the year 2021 statistics indicate an increase by 2,9% when compared to the 2019 levels of access to water.
- ☐ There has been a gradual increase on the number of households with access to flush/chemical toilets from 45% in 2011 to 64,4% in 2021.
- ☐ The access to electricity is best performing area of basic service delivery with the highest percentage of 92% of households with access.
- ☐ More efforts are required to improve access to refuse removal given the less than 50% access over the years.



CITY OF MBOMBELA MUNICIPALITY

Population (Pop) = 695913

Area size $(km)2 = 5394 km^2$

Pop Growth rate = 2.3% per annum

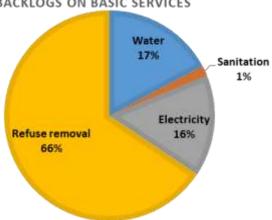
Pop Gender = 49% males and 51% females

Number of Households = 206 136

Unemployment =44.3%

Poverty rate = 45,5%

BACKLOGS ON BASIC SERVICES



No. of wards: 45

No of regions: 4 (Central region, Eastern region, Northern region and Southern region)

No. of traditional Councils: 10

Key primary nodes (City Centres): Mbombela, White River, Barberton and Hazyview

Secondary nodes: Kanyamazane, Matsulu, Swalala, Rockydrift and Kabokweni

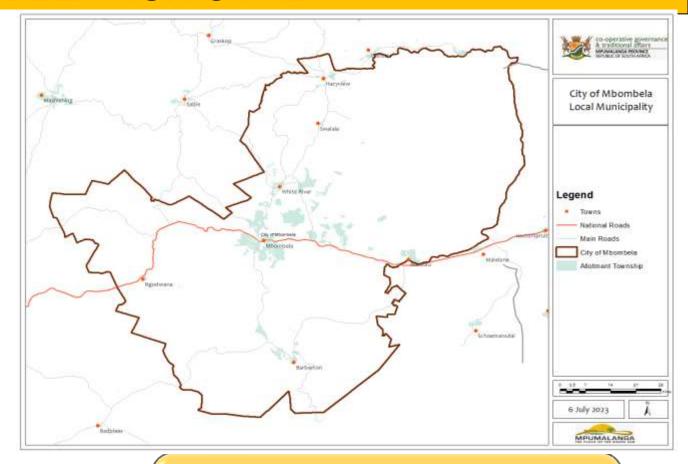
Mining settlements: Sheba, Fairview, New Consort and Barbrook

Rural Service Centres:, Ngodwana, Elandshoek, Kaapschehoop, Sheba Siding, Louw's Creek, Emjindini Trust,

Lomshiyo Trust, Verulam and Shiyalongubo

Main economic sectors include - trade (24.4%) which includes tourism, community services (23.5%), finance (14.8%), Private Households 8,60%, Agriculture 10,10%, Utilities 0.90%, Manufacturing 6,10 %, Mining 5,00%, Finance 14, 80%, Transport 6,0%

	SUMMARY OF SHORTFALLS ON PRESSURE AREAS										
Service	Water R'000	Sanitation R'000	Electricity R'000	Roads & Storm water	Integrated Human						
Service	water K 000	Samuation R 000	Electricity K 000	R'000	Settlement R'000						
Shortfall R13 000 R29 000 R173 278 R178 000 R174 5											



Municipal Priorities

- 1. Water supply & sanitation
 - 2. Road infrastructure development and storm water 9. Community development & 3. Electricity supply and
 - management
 - 4. Local economic development & Tourism
 - 5. Waste and environment management
 - 6. Sports, Arts and Culture

- 7. Financial management and viability
- 8. Integrated human settlement
- Public Safety
- 10. Good governance and public participation
- 11. Public transport

CITY OF MBOMBELA LOCAL MUNICIPALITY

OTT OF WIDOWIDELT COOKE WIOTHOU ALTE											
Project type	Project Name	Project Location (Ward, area,	Total Project Cost (R'000)	Available Budget R'000	Shortfal I (R'000)	Expenditure to date (R'000)	Project status	Star t date	Planned completion date	No of HH to benef it	Planned work opportun ities
Water	Construction of Phola water reticulation and house connections	Phola, Ward 5	15,000	2,000	13,000	785	Tender	01 Septe mber 2023	29 June 2024	5 600	45
Sanitation	Upgrade & Sewer pipe replacement at Emjindini ext 11 & 12	Mjindi	30,000	1,000	29,000	0.00	Tender	31 Augus t 2023	25 June 2024	12 827	50
Electricity	33kV-132kV Back Bone Upgrade	17, Steiltes	75 000	2 000	73 000	0	Project at 0%	N/A	30 June 2024	1000	30
	11kV Emjindini Ext 17 Switching Station	45, Umjindi Ext 17	23 517	5 000	9 517	9 000	Project at 60%	03 Nov 2021	30 June 2024	4000	20
	132kV, 12.5km line from Noorkaap to 40MVA Waterworks Substation	45, Umjindi	52 000	5 000	44 707	2 292	Project at 60%		30 June 2024	4000	30
	Msholozi Bulk Supply (Msholozi Substation and 132kV Bulk Line)	14, Msholozi Nelsriver	50 000	5 000	11 782	33 217	Project is at 80% complete		30June 2024	6 000	20

CITY OF MBOMBELA LOCAL MUNICIPALITY

Project type	Project Name	Project Locatio n (Ward, area,	Total Project Cost (R'000)	Available Budget R'000	Shortfal I (R'000)	Expenditure to date (R'000)	Project status	Start date	Planne d comple tion date	No of HH to benef it	Planned work opportun ities
Electricity	Electrification of Msholozi	14, Msholozi	30 000	5 000	4 770	20 230	Project is at 60% complete	20 Apr 2021	30 June 2024	1 800	10
	Electrification of Matsafeni	14, Matsafen i	57 552	5 000	29 502	23 050	Project is at 35% complete	03 Nov 2021	30 June 2024	3700	20
Roads and storm water	Upgrading of OR Tambo Road at Msholozi	Msholozi, Ward 14	85,000	2,000	83,000	1,800	Tender	26 Septemb er 2023	3 August 2024	4.9Km	60
	Mataffin Settlement Storm water management and road upgrade	Mataffin, Ward 14	95 000	0.0	95 000	0.00	Tender	11 Septembe r 2023	31 July 2024		60



Phumlani/Msholozi Integrated Human Settlement

Project Description	Scope of Works / Key Deliverables	Allocated Budget 2023/24	Planned Deliverables for 2023/24 – 10 months duration	Required Budget / Shortfall '000	Additional Impact through funding support - Key Milestone Date
	Construction of 100 top structures	R 0	Construction of 100 top structures	R 13 800	Construction of 100 top structures
	Servicing of 3 960 sites with water and sewer	R 29 916	400 sites servicing completed	R 53 000	Completion of 1000 serviced sites
Integrated Residential Development Programme (IRDP) Phumlani/Msholozi,	Installation of bulk water and sewer	R 2 741	Forty (40)% completion of designs for bulk water and sewer	R 50 000	100% complete designs for bulk water and sewer and construction
City of Mbombela Local Municipality	Surfacing of internal streets for 3 960 sites	R 0	None	R 25 000	Surfacing of internal streets for 1000 sites
	Delivery of 3 960 title deeds for rightful subsidy beneficiaries	R0	None	R 1 700	Land release and delivery of 200 title deeds
Community Residential Unit – City of Mbombela – Sonheeuwel CRU	Construction of 168 Units	R 12 000	Completion of 40 Units	R31 000	Completion of 168 additional units

BUSHBUCKRIDGE LOCAL MUNICIPALITY

Population (\overline{Pop}) = **548 760**

Area size $(km)2 = 10 250 km^2$

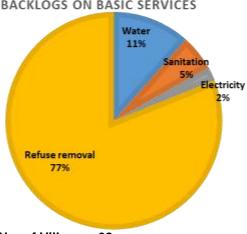
Pop Growth rate = 0.03% per annum

Number of Households = 137 419

Unemployment =53.9%

Poverty rate = 63.5%





No. of Villages: 68 No. of wards: 38

No. of traditional Councils: 10

Main Urban nodes: Bushbuckridge, Acornhoek, Thulamahashe and

Mkhuhlu

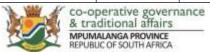
Primary nodes: Casteel, Shatale/ Dwarsloop, Hluvukani, Agincourt,

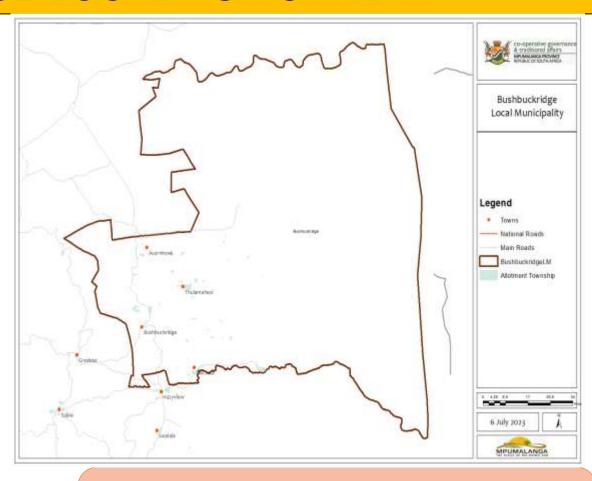
Kildare and Marite

Main economic sectors include - agriculture, tourism, trade, community

services and sand mining.

	SUMMARY OF SHORTFALLS ON PRESSURE AREAS										
Service		Sanitation R'000	,		Integrated Human Settlement R'000						
Shortfall	R260 227	R0	R2 100	R0	R49 284						





Municipal Priorities

- 1. Water
- 2. Sanitation
- 3. Roads / Streets and bridges
- 4. Human Settlement
- 5. Education
- 6. Health
- 7. Energy
- 8. Economic Growth and Development

- 9. Transport
- 10. Disabled
- 11. Waste disposal sites
- 12. Safety and Security
- 13. Spatial Planning and Land Use

MPUMALANGA

- Management
- 14. Social Development
- 15. Community Services

BUSHBUCKRIDGE LOCAL MUNICIPALITY

Project type	Project Name	Project Location (Ward, area,	Total Project Cost (R'000)	Available Budget R'000	Shortfal I (R'000)	Expenditu re to date (R'000)	Project status	Start date	Planned completi on date	No of HH to benef it	Planned work opportun ities
Water	Reticulation and yard meter connection at Sommerset	Ward	R 61 670	R 17,350	R 44 320	R 0.00	0% construction progress	01/09/202 3	30/07/2024	989	100
	Reticulation and yard meter connection at Englinton	Ward	R 34 718	R 18,403	R 16 315	R 0.00	0% construction progress	01/09/202 3	30/07/2024	500	80
	Reticulation and yard meter connection at Agincourt	Ward 28	R 134 283	R 0.00	R 134 283	R 0.00	0% construction progress	01/09/202 3	30/07/2024	1250	300
	Reticulation and yard meter connection at Huntington	ward	R 81 169	R 15,860	R 65 309	R 0.00	0% construction progress	01/09/202 3	30/07/2024	1400	150
Electricity	Electrification of Croquetlawn	Ward 27	R 4 000	R 1 900	R 2 100	R 2 405	54% construction progress	05/05/2 023	30/09/202 3	200	12



Kumana Integrated Human Settlement

Project Description	Scope of Works / Key Deliverables	Allocated Budget 2023/24	Planned Deliverables for 2023/24 – 10 months duration	Required Budget / Shortfall '000	Additional Impact through funding support - Key Milestone Date
	Construction of 400 top structures	R 55 888	Construction of 200 top structures	R 27 944	Construction of 200 top structures
Integrated Residential	Servicing of 756 sites with water and sewer	R 0	None	None	None
Development Programme (IRDP)	Surfacing of 756 sites	R0	Surfacing of 756 sites	R 11 340	754 sites surfaced
Kumana, Bushbuckridge Local Municipality	Installation of bulk water and sewer	R 6 000	Phase 1 completion of bulk water	R 10 000	Bulk sewer completion
	Delivery of title deeds to the rightful subsidy beneficiaries	R0	R0	R0	Release of State Land



Population (Pop) = **410 907**

Area size $(km)2 = 4787 km^2$

Pop Growth rate = 1.0% per annum

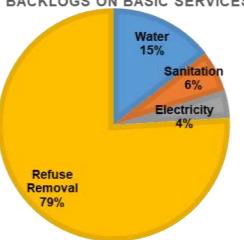
Pop Gender = 47,7% males and 52,3 females

Number of Households = 103,965

Unemployment = 42.0%

Poverty rate = 63.5%

BACKLOGS ON BASIC SERVICES



No. of Villages: 57 No. of wards: 33

No. of traditional Councils: 8

Primary Activity Nodes: Malelane, Komatipoort (Nkomazi SEZ and Smart City).

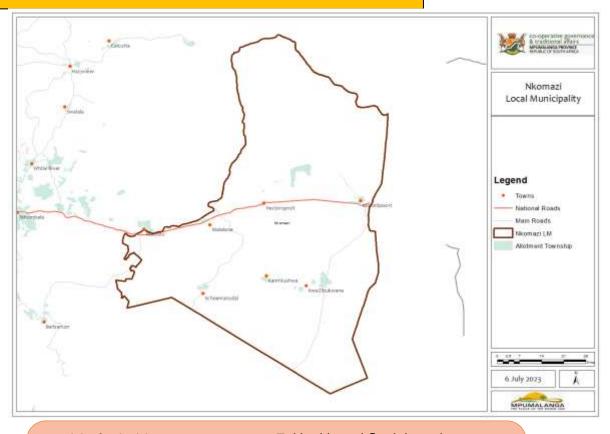
Secondary Activity Nodes: Schoemansdal, KaMhlushwa, KaMaqhekeza (Tonga A, B, and C) and

Hectorspruit

 $\begin{tabular}{ll} \textbf{Activity Corridors:} Schoemans dal-KaMhlushwa-KaMaqhekeza. \end{tabular}$

Main economic sectors include - Agriculture 6,8%, Finance 26,4%, Trade 10,8%, Community services 21,9%, Transport 4,2%, manufacturing 9,6% Mining 1,0%,, Construction 3,4% and Utilities 9,8%.

	• •		• • • • •	<u> </u>	·					
Summary of shortfall on Pressure Areas										
Service	Water R'000	Sanitation R'000	Flectricity R'000		Integrated Human Settlement R'000					
Shortfall	R42 769	CHARLEST CONTRACTOR CO.	R16 000	R19 000	R252 000					




Municipal Priorities

- 1. Water and Sanitation.
- 2. Roads and storm water.
- 3. Local Economic Development and job creation.
- 4. Waste Management
- 5. Electricity
- 6. Community facilities

- 7. Health and Social services
- 8. Education
- 9. Human Settlements
- 10. Crime prevention





Project type	Project Name	Project Locatio n (Ward, area,	Total Project Cost (R'000)	Available Budget R'000	Shortfall (R'000)	Expenditu re to date (R'000)	Project status	Start date	Planned completi on date	No of HH to benef it	Planned work opportuni ties
Water	Extension of water reticulation and upgrade of package in Louieville	30 Louieville	R62,382	R30,822	R0,00	R31,561	Construction	15 March 2023	30 May 2023	1828	30
	Construction of bulk pipeline, reinforced concrete reservoir and booster pumpstation in Jeppes Reef and Buffelspruit	32,Jeppe s Reef 27,29 Buffelspr uit	R249,669	R221,900	R27,769	R220,968		08 April 2022	15 July 2023	2500	
	Cobstruction of bulk pipeline ,reinforced concrete reservoir and booster pumpstation in Magogeni and Langeloop	18, Magogen i 25, Langeloo p					Construction 96%				80



Project type	Project Name	Project Location (Ward, area,	Total Project Cost (R'000)	Availab le Budget R'000	Shortfall (R'000)	Expenditur e to date (R'000)	Project status	Start date	Planned completi on date	No of HH to benef it	Planned work opportuni ties
Sanitation	Construction of 500 toilets new villages	31,Schulzendal 15, Mgobodzi 2,5,Block B 19,20 Mzinti 11, Hhoyi 16,Magudu 19,Sikhwahlane 31, Middleplaas	R8,500	R8,500	R0,00	R462	Tender	28 July 2023	30 December 2023	500	60
	Refurbishme nt of Hectorspruit WTW Oxidation ponds	29, Hectorspruit	R20,064	R20,064	R0,00	R13,743	Construction 57%	10 January 2023	30 August 2023	871	20
	Construction of 500 toilets in old villages	08,Steenbok , 13,Mbuzini 12,Mbangwane 27,28,33, Schoemansdal 06 Ngwenyeni 09,17, Mangweni 11, Goba 3, Block C Sibayeni	R8,500	R8,500	R0,00	R462	Tender	28 July 2023	30 December 2023	500	60

									_		
Project type	Project Name	Project Location (Ward, area,	Total Project Cost (R'000)	Availab le Budget R'000	Shortfall (R'000)	Expenditur e to date (R'000)	Project status	Start date	Planned completi on date	No of HH to benefi t	Planned work opportuni ties
Electricity	Electrificati on of 274		R10,000	R10,000	R0,00	R9,360	Construction (90%)	06 Feb 2023	30 July 2023	274	15
	households in Phiva/ Khumbekh aya						Construction (67%)	22 March 2023	30 July 2023	226	20
	Electrification of 226 households in Mdladla phase 1	07, Mdladla									
	Electrification of 820 households	9,Tonga 07,Mdladla 25, Langeloop	R16,400	R16,400	R0,00		Design and Tender	02 October 2023	30 June 2024	820	45
Roads and Storm water	Construction of Mgobodzi bus route	15, Mgobodzi	R53,867	R53,867	R0,00	R42,208	Construction 72%	02 July 2021	30 October 2023	6,13km	15
	Resurfacing of roads	Driekoppies (24,26) Naas (1) Block C (33) Schoemansdal (27,28,33)	R27,000	R27,000	R0,00	R0,00	Design and Tender	25 Aug 2023	30 June 2024	8km	20

KaMhlushwa Ext 3 Integrated Human Settlement

Project Description	Scope of Works / Key Deliverables	Allocated Budget 2023/24	Planned Deliverables for 2023/24 – 10 months duration	Required Budget / Shortfall '000	Additional Impact through funding support - Key Milestone Date
	Construction of top structures	R 0	Construction of top structures	R 0	None
	Servicing of 5 083 sites with water and sewer	R 27 347	2 000 sites servicing completed	R 53 000	1000 sites serviced
Integrated Residential Development Programme (IRDP)	Surfacing of internal for 3 083 sites	R0	R0	R 30 000	Surfaced internal streets for 2000 sites
Kamhlushwa Ext 3, Nkomazi Local Municipality	Installation of bulk water and sewer	R 5 999	Bulk Water and Sewer Designs completed	R 47 000	Phase 1 bulk water and sewer
	Delivery of title deeds for rightful subsidy beneficiaries	R 0	None	R 3 000	Delivery of 500 title deeds



Komatipoort Integrated Human Settlement

Project Description	Scope of Works / Key Deliverables	Allocated Budget 2023/24	Planned Deliverables for 2023/24 – 10 months duration	Required Budget / Shortfall '000	Additional Impact through funding support - Key Milestone Date
	Construction of 1000 top structures	R 0	None	R 27 000	Delivery of 200 top structures
	Servicing of 1 008 sites with water and sewer	R 0	900 sites servicing completed	None	None
Integrated Regidential	Surfacing of internal street for 1009 sites	R0	R 0	R 15 000	Surfaced internal streets for 1009 sites
Integrated Residential Development Programme (IRDP) Komatipoort, Nkomazi Local Municipality	Installation of bulk water and sewer	R 1 500	Ten (10)% completion of designs for bulk water and sewer	R 52 000	100% designs complete of bulk water and sewer and construction of bulk infrastructure
	Acquisition of land and Delivery of 1000 title deeds	R 27 000	R 0	R 25 000	Land acquisition and 500 title deeds delivered



CHIEF ALBERT LUTHULI LOCAL MUNICIPALITY

Population (Pop) = 184 682

Area size (km)2 = 5560 km2

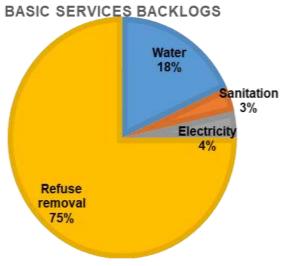
Pop Growth rate = 0,2% per annum

Pop Gender = **48%** males and 52% females

Number of Households = 53 480

Unemployment =37.5%

Poverty rate = 49.7%



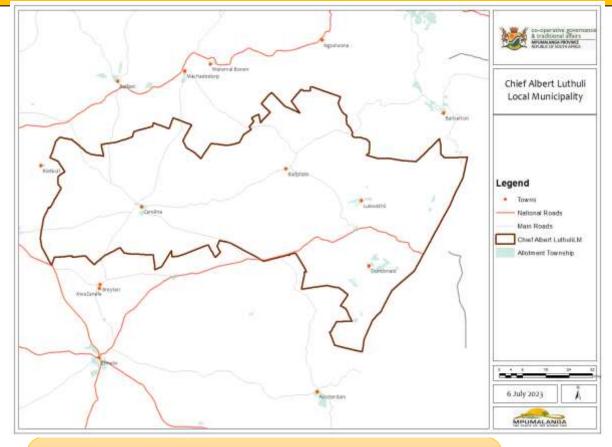


Activity and development nodes: Emelo, Wesselton

Key towns: Carolina, Emanzana (previously Badplaas), Elukwatini, Empuluzi, Ekulindeni.

Main economic sectors include – Community Services 28,8%, Trade 21,4%, mining 7,6%, Construction 4,9% and Agriculture 16,8%.

SUMMARY OF SHORTFALLS ON PRESSUARE AREAS												
				Integrated Human Settlement R'000								
R12 800	R5 000	R5 000	35 000	R38 178								
	Water R'000	Water R'000 Sanitation R'000	Water R'000 Sanitation Electricity R'000 R'000	Water R'000 Sanitation Electricity Roads & Storm R'000 R'000 water R'000								



Municipal Priorities

- 1. Revenue collection.
- 2. Access to basic services by communities.
- 3. Job creation and economic development.
- 4. Infrastructure maintenance and upgrading.
- 5. Community participation in the affairs of the municipality.
- 6. Fight against fraud and corruption.
- 7. Capable and responsive organizational structure.
- 8. Capabilities of the municipal ICT.
- 9. Integrated human settlements.





CHIEF ALBERT LUTHULI LOCAL MUNICIPALITY

Project type	Project Name	Project Location (Ward, area,	Total Project Cost (R'000)	Available Budget R'000	Shortfall (R'000)	Expendi ture to date (R'000)	Project status	Start date	Planned completio n date	No of HH to benefit	Planne d work opport unities
Water	Upgrading of Water treatment works at Mpuluzi WTW	Mayflower	R72 000	R76 000	R10 000	R65 000	Construction	May 2021	September 2023	3000	20
	Installation of water meters	Emanzana	R 28 800	R26 000	R2 800	R26 000	Practical Completion	On going	January 2023	550	10
Electricity	Upgrading of Carolina Substation	Silobela	R5 000	R0.00	R5 000	R0.00	Waiting for Eskom to energised	July 2023	September 2023	3100	10
Roads and Storm water	Construction of Fernie A Road	Elukwatini	R31 000	R25 000	R6 000	R 21 000	Construction	June 2021	September 2023		10
	Construction of Nhlazathe Road	Nhlazatshe	R8000	R6000	R 2000	R0 000	Procurement	July 2023	June 2024		12
	Construction of Nhlazathe Road	Nhlazatshe	R33 000	R6 000	R 27 000	R0 000	Procurement	July 2023	June 2024		12



Silobela Integrated Human Settlement

Project Description	Scope of Works / Key Deliverables	Allocated Budget 2023/24 '000	Planned Deliverables for 2023/24 – 10 months duration	Required Budget / Shortfall '000	Additional Impact through funding support - Key Milestone Date
	Construction of top structures	R 0	None	R 13 800	Construction of 100 top structures
	Servicing of 3 481 sites with water and sewer	R 10 939	200 sites serviced	R 26 500	200 sites serviced
Integrated Residential	Surfacing of internal streets for 3 481 sites	R 0	None	R 10 500	Internal roads for 500 sites completed
Development Programme (IRDP) Silobela, Chief Albert Luthuli Local Municipality	Installation of bulk water and sewer	R 10 000	Forty (40)% completion of bulk water and sewer	R 38 000	100% complete of designs for bulk water and sewer as well as construction
	Delivery of title deeds for 3 481 rightful subsidy beneficiaries	R 0	None	R 173	Delivery of title deeds for 100 subsidy beneficiaries



Population (Pop) = 164608

Area size (km)2 = 60616 km2

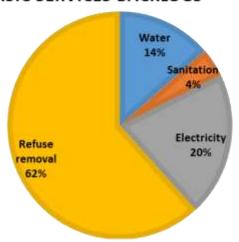
Pop Growth rate = 2.2% per annum

Pop Gender = **49.9%** males and 50.1% females

Number of Households = 51 089

Unemployment =25.1%

BASIC SERVICES BACKLOGS



No. of wards: 19

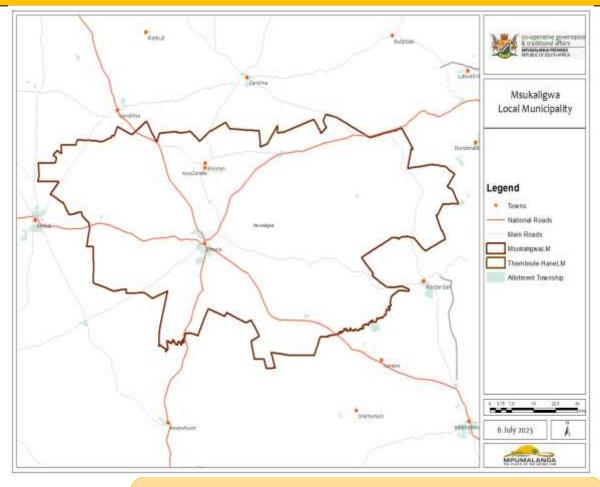
Activity and development nodes: Emelo, Wesselton

Breyton, KwaZanele, Chrissiesmeer, KwaChibikhulu, Warbutom, Nganga, Lothair, Silindile

Main economic sectors include – mining, agriculture, forestry, tourism.

			•	•	• •							
	SUMMARY OF SHORTFALLS ON PRESSUARE											
Service	Water R'000		,	Roads & Storm	Integrated Human Settlement R'000							
Shortfall	R34 382	R86 632	R33 700	R85 500	R171 308							





Municipal Priorities

- 1. Revenue collection.
- 2. Access to basic services by communities.
- 3. Job creation and economic development.
- 4. Infrastructure maintenance and upgrading.
- 5. Community participation in the affairs of the municipality.
- 6. Fight against fraud and corruption.
- 7. Capable and responsive organizational structure.
- 8. Capabilities of the municipal ICT.
- 9. Integrated human settlements.



Project type	Project Name	Project Location (Ward, area,	Total Project Cost (R'000)	Available Budget R'000	Shortfall (R'000)	Expenditur e to date (R'000)	Project status	Start date	Planned completion date	No of HH to benefit	Planned work opportunit ies
Water	Water reticulation at Breyten Ext 6: Ward 13	Ward 13	R1 200	R0,00	R1 200	R0,00	0%	07/10/23	31/03/2024	150	10
	Installation of 1MI steel elevated tank and construction of booster pump station at Everest Park	W 1	R15 794	R7 500	R8 294	R0,00	0%	21/06/23	30/06/2024	Bulk	10
	Installation of 1MI steel elevated tank and construction of booster pump station at Extension 34 Ermelo	W 16	R16 594	R7 500	R9 094	R0,00	0%	21/06/23	30/06/2024	Bulk	10
	Installation of 1MI steel elevated tank and construction of booster pump station in Silindile	Ward 15	R15 794	R0,00	R15 794	R0,00	0%	21/06/23	30/06/2024	Bulk	10
Sanitation	The Refurbishment of Lothair Oxidation Ponds Phase 2	Ward 15	R11 000	R0,00	R11 000	R0,00	0%	24/07/23	30/11/23	Bulk	15
	The Upgrade of Phumula Outfall Sewer Pipeline	Ward 3,4,17	R12 400	R0,00	R12 400	R0,00	0%	9/03/23	30/06/24	Bulk	10



Project type	Project Name	Project Locatio n (Ward, area,	Total Project Cost (R'000)	Available Budget R'000	Shortfal I (R'000)	Expend iture to date (R'000)	Projec t status	Start date	Planned completi on date	No of HH to benef it	Planned work opportun ities
Sanitation	Rehabilitation of Ermelo WWTW	Ward 3	R28 000 000,0	R0,00	R28 000 000,0	R0,00	0%	01/10/2 023	30/06/24	Bulk	20
	The Upgrade of Everest Outfall Sewer Pipeline	Ward 1,17,3	R19 277 450,00	R4 544 846,64	R14 732 603,36	R0,00	0%	9/03/23	30/06/24	Bulk	20
	Construction of Wesselton Extension 7 outfall sewer line	Ward 9	R8 500 000,00	R0,00	R8 500 000,00	R0,00	0%	07/07/2	30/06/24	Bulk	10
	Upgrading of sewer pipeline form 110mm to 200mm	Ward 13	R500 000,00	R0,00	R500 000,00	R0,00	0%	24/07/2 3	20/02/24	Bulk	5
	Construction of VIP toilets in Ermelo Farm areas	Ward 10,11,18, 19	R10 000 000,00	R0,00	R10 000 000,00	R0,00	0%	1/09/23	30/03/202 4	428	10



Project type	Project Name	Project Locatio n (Ward, area,	Total Project Cost (R'000)	Available Budget R'000	Shortfall (R'000)	Expe nditu re to date (R'00 0)	Project status	Start date	Planned completi on date	No of HH to benef it	Planned work opportun ities
Electricity	Overhaul maintenance of 88kv sub	W 8	R 3,500	0	R 3,500	N/A	Planning stage	JULY 2023	JUNE 2024	13000	10
	Replacement of fiberglass kiosks	All	R 12,500	0	R 12,500	N/a	Planning stage	July 2023	June 2026	24 000	26
	Overhaul maintenance of 11kv sub	W1,2,3,4 ,5,6,7, 9 and 17	R 1 000	0	R 1 000	N/a	Planning stage	July 2023	June 2024	12 000	4
	Overhaul maintenane of ext 34 sub	W 16	R 1 200	0	R 1200	N/a	Planning stage	July 2023	June 2024	6 000	4
	Refurbishment of mv/lv network at davel/kwadela	10	0	0	R 3,500	N/a	Planning stage	July 2023	June 2024	1000	8
	Upgrading of 11kv feeder line	13	R 3 million	0	R 3 million	N/a	Planning stage	July 2023	June 2024	2 500	4



Project type	Project Name	Project Locatio n (Ward, area,	Total Project Cost (R'000)	Availabl e Budget R'000	Shortfall (R'000)	Expe nditu re to date (R'00 0)	Project status	Start date	Planned completi on date	No of HH to benef it	Planned work opportuni ties
Electricity	Refurbishment of wesselton switching station	1,4, 5, 2, 9 and 17	R 6 000	0	R 6 000	0	Planning stage	July 2023	June 2025	12000	12
	Upgrading of mv switching station davel/kwadela	10	R 3 000	0	R 3 000	0	Planning stage	July 2023	June 2026	1500	8
Roads and storm	Construction of the Road in Wesselton Extenssion 6	Ward 2	R9 336	R0	R9 336	0	0%	31/07/23	15/06/24	Bulk	20
water	Construction Of paved road in Wesselton Extension 6 Emadamini	Ward 2	R4 099	R0	R4 099	0	0%	31/07/23	15/06/24	Bulk	10
	Rehabilitation of Mofekeng street Extension 2	Ward 5	R5 389	R0	R5 389	0	0%	31/07/23	15/06/24	Bulk	10
_	Upgrading of road in KwaZanele Extension4 (Siyazi Street)	Ward 13,14	R7 824	R0,00	R7 824 093,11	R0,00	0%	31/07/23	15/06/24	0,8KM	10
	The Rehabilitation of Extension 32, 33, 34 Taxi Collector Street (Ring Road)	Ward 16	R22 778	R5 000	R17 778	R0,00	Designs Completed	31/07/23	15/06/24	1,5KM	20



Project type	Project Name	Project Locatio n (Ward, area,	Total Project Cost (R'000)	Available Budget R'000	Shortfall (R'000)	Expe nditu re to date (R'00 0)	Project status	Start date	Planned completi on date	No of HH to benefit	Planned work opportun ities
Roads and storm water	The Rehabilitation of Mabilisa , Magwaza & MabuzaTaxi Collector	W3,6,17,	R27 430	R8 383	R19 047	R0,00	Design stage	31/07/23	15/06/24	2Km	25
	Rehabilitation of Merino Road (2.4km)	W 16	R12,000	R0,00	R12,000	R0,00	Road assessmen t completed	01/08/202 3	30/08/202 3	15000	18
	Rehabilitation of John Foster Road (milling & resurfacing2km)	W 8,	R10,000,	R0.00	R10, 000	R0,00	Road assessmen t completed	01/08/202 3	30/08/202 3	22000	12



Ermelo Ext 44 Integrated Human Settlement

Project Description	Scope of Works / Key Deliverables	Allocated Budget 2023/24	Planned Deliverables for 2023/24 – 10 months duration	Required Budget / Shortfall '000	Additional Impact through funding support - Key Milestone Date
	Construction of 2000 top structures	R 0	None	R 27 944	Construction of 200 top structures
Integrated Residential Development	Servicing of 5 921 sites with water and sewer	R 19 143	360 sites servicing completed	R 53 000	1000 sites serviced
	Surfacing of internal streets for 2000 sites	R 0	None	R 40 000	Surfacing of internal streets for 2000 sites completed
Programme (IRDP) Ermelo Ext 44, Msukaligwa Local Municipality	Installation of bulk sewer	R 15 000	Phase 1 of bulk sewer completed	R 50 000	Installation of Bulk Sewer Phase 2 completed
	Delivery of title deeds for 5 921 sites	R 0	None	R 364	Delivery of 200 title deeds



Population (Pop) = 85395

Area size $(km)2 = 5 227,km^2$

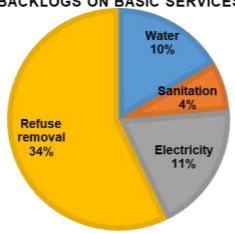
Pop Growth rate = 0.6% per annum

Pop Gender = 49.9% males and 50.1% females

Number of Households = 22546

Unemployment = 38,3%

BACKLOGS ON BASIC SERVICES

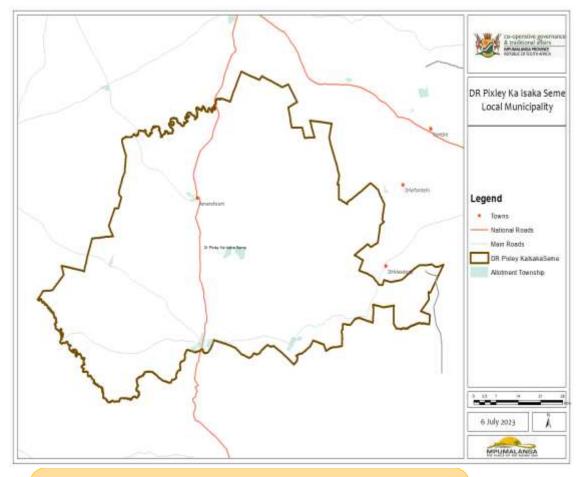


No. of wards: 11

Volksrust, Vukuzakhe, Wakkerstroom, Perdekop, Amersfoort, Daggakraal Main economic sectors include - trade 19,9%, manufacturing 4,6%, construction 12,1%, finance 5,9%, transport 4,4%, utilities 3,8% and **mining 2,2%**

SUMMARY OF SHORTFALLS ON PREASSURE AREAS												
Service					Integrated Human Settlement R'000							
Shortfall	R25 147	R235 349	RO	R52 385	R26 169							





Municipal Priorities

- 1. Revenue collection.
- 2. Access to basic services by communities.
- 3. Job creation and economic development.
- upgrading.
- 5. Community participation in the affairs of the municipality.
- 6. Fight against fraud and corruption.
- 7. Capable and responsive organizational structure.
- 4. Infrastructure maintenance and 8. Capabilities of the municipal
 - 9. Integrated human settlements.



Project type	Project Name	Project Locatio n (Ward, area,	Total Project Cost (R'000)	Available Budget R'000	Shortfall (R'000)	Expenditur e to date (R'000)	Project status	Start date	Planned completion date	No of HH to benefi t	Planned work opportuni ties
Water	Provision of Boreholes in Rural Areas	Farms(War d 4,5,6,7,8,9, 10 &11)	17 139	3 000	3 587	10 552	Construction	01/07/22	30/06/2024	820	40
	Water Reticulation in Amersfoort	Amersfoort 7 & 8	20	0,00	19 801	1 999	Construction	01/07/22	30/06/2024	962	54
	Refurbishment of Volkrust WTW	Ward 4	6 759	5 000	1 759	0,00	Construction	01/07/23	30/06/24	2269	50
Sanitation	Sewer reticulation In Vukuzakhe Ward 1	Ward 1	4 908	2 000	1 2589	1 649	Construction	01/07/22	30/06/24	330	40
	Sewer Reticulation in Wakkerstroom	Ward 5	21 794	2 000	10 192	9 602	Construction	01/08/21	30/06/2025	306	52
	Sewer reticulation in Perdekop Siyazenzela	Ward 6	8 829	0,00	8 473	356	On Hold	01/07/20 21	30/06/2025	433	60
	Refurbishment & Upgrading of Amersfoort WWTW	Ward 7&8	79 307	61 090	12 217	6 000	Construction	01/07/22	30/07/2024	4 238	60

Project type	Project Name	Project Locatio n (Ward, area,	Total Project Cost (R'000)	Available Budget R'000	Shortfall (R'000)	Expenditu re to date (R'000)	Project status	Start date	Planned completi on date	No of HH to benefit	Planned work opportunitie s
Sanitation	Sewer reticulation In Vukuzakhe Ward 1	Ward 1	4 907	2 000	1 259	1 649	Construction	01/07/22	30/06/24	330	40
	Sewer Reticulation in Wakkerstroom	Ward 5	21 794	2 000	10 192	9 602	Construction	01/08/21	30/06/2025	306	52
	Sewer reticulation in Perdekop Siyazenzela	Ward 6	8 829	0,00	8 473	356	On Hold	01/07/2021	30/06/2025	433	60
	Refurbishment & Upgrading of Amersfoort WWTW	Ward 7&8	79 38	61 090	12 217	6 000	Construction	01/07/22	30/07/2024	4 238	60
	Refurbishment & Upgrading of Volksrust WWTW	Ward 4	95 284	0,00	91 556	3 728	On Hold	01/07/2022	30/07/2024	2 432	60
	Outfall sewer in Amersfoort town	Ward 7 & 8	67 116	0,00	65 116	2 000	On Hold	01/07/2022	30/07/2024	4 238	60
	Toilet top structures in Rural Arears	Farms	15 597	4 457	3 065	8 075	Construction	01/07/2022	30/07/2024	820	50



Project type	Project Name	Project Location (Ward, area,	Total Project Cost (R'000)	Available Budget R'000	Shortfal I (R'000)	Expendi ture to date (R'000)	Project status	Start date	Planned completi on date	No of HH to benef it	Planned work opportun ities
Electricity	Electrification of Vukuzakhe A & B	Vukuzakhe A & B	25 000	0,00	0,00	0,00	Planning	01/07/202 3	30/07/2025	1 222	70
	Madiba Substation 10MVA Transformer	Vukuzakhe	25 000	0,00	0,00	0,00	Planning	01/07/202 3	30/07/2025	5 260	40
	Electrification of new site in Mountain View	Volksrust Ward 4	20 000	0,00	0,00	0,00	planning	01/07/202 3	30/07/2025	1 780	52
Roads and storm water	Construction of paved roads in Volksrust	Ward 4	20 000	6 500	13 500	3 500	Construction	01/07/22	30/07/2024	2 432	50
	Construction of paved roads in Vukuzakhe	Ward 1,2 and 3	59 575	4 000	38 885	16 689	Construction	01/07/22	30/07/2024	5 260	60



Vukuzakhe Integrated Human Settlement

Project Description	Scope of Works / Key Deliverables	Allocated Budget 2023/24	Planned Deliverables for 2023/24 – 10 months duration	Required Budget / Shortfall '000	Additional Impact through funding support - Key Milestone Date
	Construction of top 730 top structures	R 44 012	Construction of 351 top structures	R 11 877	Construction of 85 top structures completed
Integrated Residential Development	Servicing of 751 sites with water and sewer	R 0	751 sites servicing completed	Achieved	Achieved
Programme (IRDP) Vukuzakhe, Pixley Ka	Surfacing of internal street for 751 sites	R 0	None	R 13 600	Surfacing of internal streets for 751 sites
Isaka Seme Local Municipality	Installation of bulk sewer (Installation done by the local municipality)	R 24 222	Construction of bulk sewer complete	R 0	None
	Delivery of 400 title deeds for rightful subsidy beneficiaries	R 0	None	R 692	Delivery of 400 title deeds



Govan Mbeki LOCAL MUNICIPALITY

Population (Pop) = 340091

Area size (km)2 = 2955 km2

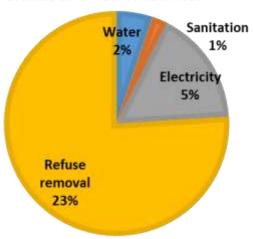
Pop Growth rate = 0.8% per annum

Pop Gender = 52% males and 48% females

Number of Households = 108 894

Unemployment =32.5%

BACKLOGS ON BASIC SERVICES



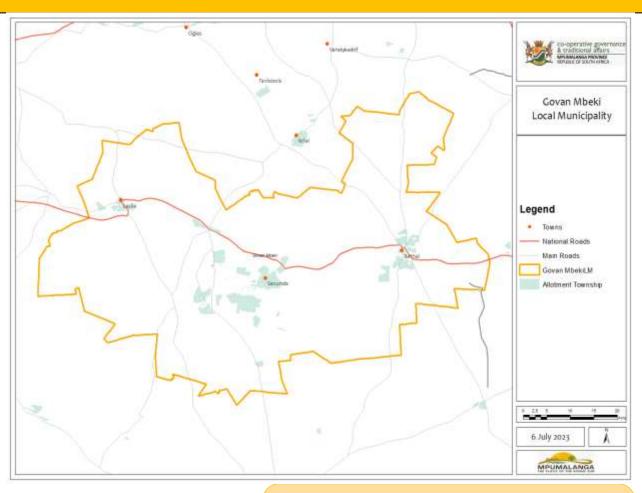
No. of wards: 19

Key 3 urban glomerates: Leandra (Leslie, Lebohang and Eendracht) in the western edge, the Greater Secunda (Trichardt, Evander, Kinross and Secunda /Embalenhle) conurbation in the central part and Bethal / Emzinoni in the east

Main economic sectors: Trade, Mining, Agriculture, Finance and Manufacturing.

	SUMMARY OF SHORTFALL ON PRESSUARE AREAS											
Service					Integrated Human Settlement R'000							
Shortfall	R130 000	R63 531	R35 000	R0	R147 470							





Municipal Priorities

- 1. Revenue collection.
- 2. Access to basic services

by communities.

- 3. Job creation and economic development.
- 4. Infrastructure

maintenance and upgrading. 9. Integrated human

the affairs of the municipality.

- 6. Fight against fraud and corruption.
- 7. Capable and responsive organizational structure.
- 8. Capabilities of the municipal ICT.
- 5. Community participation insettlements.



GOVAN MBEKI LOCAL MUNICIPALITY

Project type	Project Name	Project Location (Ward, area,	Total Project Cost (R'000)	Available Budget R'000	Shortfa II (R'000)	Expendit ure to date (R'000)	Project status	Start date	Planned completi on date	No of HH to benefit	Planned work opportuni ties
Water	Embalenhle Bulk Water Pipeline Replacement/Upgr ade	17,18	234	104	130	18	Construction	25/01/ 2023	27/01/2024	69 472	55
Sanitation	The construction of a bulk water pipeline and reservoir in Leandra	1	73,531	10,000	63,531	0	Design and documentatio n	30/09/20 23	30/06/2024	4656	30
Electricity	88kv/11kv Emzinoni substation	15	78,154	35,000	43,154	0	Construction	2023	2025	11 000	30



Leslie Ext 8 Integrated Human Settlement

Project Description	Scope of Works / Key Deliverables	Allocated Budget 2023/24	Planned Deliverables for 2023/24 – 10 months duration	Required Budget / Shortfall '000	Additional Impact through funding support - Key Milestone Date	
	Construction of top structures	R 0	None	R 0	None	
	Servicing of 3 686 sites with water and sewer	R 44 874	600 sites serviced	R 79 500	1500 sites serviced	
Integrated Residential Development	Surfacing of internal streets for 3 686 sites	R 0	None	R 15 000	Surfacing of internal streets for 1000 sites	
Programme (IRDP) Leslie Ext 8, Govan Mbeki Local Municipality	Installation of bulk sewer	R 11 000	100% complete Phase 1 bulk water and sewer	R 40 000	Phase 2 bulk water and sewer completed	
	Delivery of title deeds for the rightful subsidy beneficiaries	R 0	None	R 0	None	



Secunda West Integrated Human Settlement

Project Description	Scope of Works / Key Deliverables	Allocated Budget 2023/24	Planned Deliverables for 2023/24 – 10 months duration	Required Budget / Shortfall '000	Additional Impact through funding support - Key Milestone Date
	Construction of top structures	R 0	None	R 0	FTOP / GAP Market
Integrated Residential Development Programme (IRDP) Secunda West, Govan Mbeki Local Municipality	Servicing of 6 730 sites with water and sewer	R 21 877	400 sites servicing completed	R 53 000	1 000 sites serviced
	Surfacing of internal streets for 6 730 sites	R 0	None	R 30 000	Internal streets for 2000 sites surfaced
	Delivery of title deeds for rightful subsidy beneficiaries	R 0	None	R 0	FTOP / GAP Market



LEKWA LOCAL MUNICIPALITY

Population (Pop) = 140970

Area size (km)2 = 4585km2

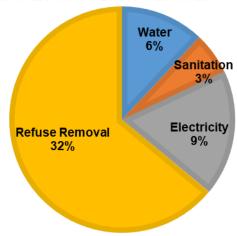
Pop Growth rate = 1.4% per annum

Pop Gender = 50.25% males and 49.75% females

Number of Households = 37 334

Unemployment =22.8%

BACKLOGS ON BASIC SERVICES



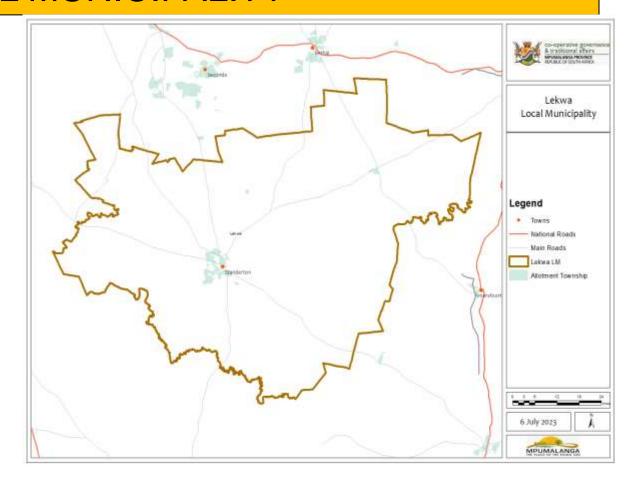
No. of wards: 15

Key towns: Standerton, Morgenzon, Thuthukani, Platrand and

Holmdene

Main economic sectors include – mining (11.4%), agriculture (24.1%), manufacturing (10.2%), construction (12.5%), trade (14.1), Transport (12.7%), Finance (14.4%), Community services (13.8%), Utilities (28.9%)

SUMMARY OF SHORTFALL ON PRESSURE AREAS									
Service	Water R'000		,		Integrated Human Settlement R'000				
Shortfall	R29 185	vernancB25 631	R47 226	R70 876	RO				
A POST OFFICE AND ADDRESS OF THE PARTY OF TH	0 smalistanal affi	100000000000000000000000000000000000000	•						



Municipal Priorities

- 1. Basic services
- 2. Skills development
- 3. Infrastructure development
- 4. Rejuvenation of public spaces
- 5. Employment creation
- 6. Informal trade programme
- 7. Road and stormwater

- 8. Informal settlement
- 9. Recreationsl Social amenities
- 10. Financial viability and management
- 11. Communication



LEKWA LOCAL MUNICIPALITY

Project type	Project Name	Project Location (Ward, area,	Total Project Cost (R'000)	Available Budget R'000	Shortfall (R'000)	Expenditur e to date (R'000)	Project status	Start date	Planned completion date	No of HH to benefit	Planned work opportuni ties
Water	Construction of 5 ML Kieser Reservoir and 0.3kl pressure tower	10	51 515	27 952	15 388	8 175	Construction	January 2023	30 June 2024	10 611	20
	Installation of boreholes in rural/farm areas	9,12 & 13	18 367	1 000	13 797	3 570	On tender to appoint Contractor	1 August 2023	30 June 2024	10	30
Sanitation	Installation of VIP toilets in rural/farm areas.	9,12 & 13	30 210	2 000	25 631	2 578	On tender to appoint Contractor	1 August 2023	30 June 2024	100	20
Electricity	Upgrade of A Substation, Construction of bulk line for A sub to Rooikoppen and construction 10 MVA switching station at Rooikoppen	7,11	37 000	8 500	28 500	3 000	Implementati on of 20 MVA transformer projects in progress.	25 January 2023	30 June 2025	4 000	20
	Installation of 26 High mast lights	Wards 9 ,12,13 & 14	19 126	400	18 726	0	Procurement of Consultant for design from Panel in progress.	1 August 2023	30 June 2026	8 455	39



LEKWA LOCAL MUNICIPALITY

Project type	Project Name	Project Location (Ward, area,	Total Project Cost (R'000)	Available Budget R'000	Shortfall (R'000)	Expendit ure to date (R'000)	Project status	Start date	Planned completion date	No of HH to benefi t	Planned work opportuni ties
Roads and storm water	Rehabilitation of Hlongwane drive road	Sakhile wards 1,2,3,5,6	21 686	0	10 000	11 686	1.9km rehabilitated of 2.9km	July 2022	30 June 2024	15 609	25
	Rehabilitation of 5km Bauman street adjoining R39 and R50 Provincial Roads	8,10	61 276	400	60 876	0	Procurement of Consultant for design from Panel in progress.	1 August 2023	30 June 2024	10 220	30



MKHONDO LOCAL MUNICIPALITY

Population (Pop) = 189036

Area size (km)2 = 4.882km2

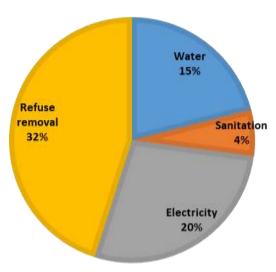
Pop Growth rate = 2.1% per annum

Pop Gender = **47.7%** males and 52.3% females

Number of Households = 45 595

Unemployment =32.3%

BACKLOGS ON BASIC SERVICES

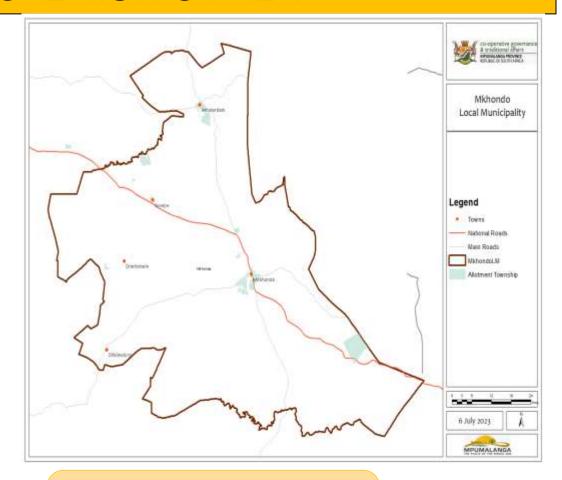


No. of wards: 19

Main Urban nodes: eMkhondo, Amsterdam, Driekiesdorp, Iswepe, Saul Mkhizeville and kwaNgema.

Main economic sectors include – mining, agriculture, forestry, tourism, manufacturing, transportation and logistics

	<u> </u>		<u> </u>							
SUMMARY OF SHORTFALLS ON PRESSURE AREAS										
Service			- /		Integrated Human Settlement R'000					
Shortfall	R69 000	R15 200	R11 201	R61 000	R75 517					



Municipal Priorities

- 1. Water
- 2. Electricity
- 2. Road storm water
- 3. Electricity
- 4. Sanitation
- 5. Human Settlements

- 6. Township establishment
- 7. Job opportunities
- 8. Title deeds



MKHONDO LOCAL MUNICIPALITY

Project type	Project Name	Project Locatio n (Ward, area,	Total Project Cost (R'000)	Available Budget R'000	Shortfall (R'000)	Expenditu re to date (R'000)	Project status	Start date	Planned completi on date	No of HH to benef it	Planned work opportuni ties
Water	Construction of filtration chamber at Mabola	Ward 3	R 1 500	R 0.00	N/A	R0.00	Complete	08 May 2023	30 June 2023	150	8
	Reticulation of watersmith farm	Ward 4	Funded by Mondi	R120	R0	R 120 procurement of material	Not yet started	August	31 October	126	Labour will be from the municipality
	Refurbishement of Mkhondo WTW	Ethanduk ukhanya and Mkhondo Town	R34 000	R0.00	R34 000	R0,00	Planning technical report. DWS planned site visit 06/07/2023	Funding required prio	Funding required prio	26 000	20
	Installation of 40 boreholes in rural wards	Ward1,2, 3,4,5,6,8, 9,15,17,1 8&19	R 35 000	R0.00	R35 000	R0.00	Planning technical report.	Funding required prio	Funding required prio	11 000	50
Sanitation	Eradication of sewer spillage at eziphunzini (Oufall sewer line)	War 11 eziphunzi ni	R15 000	R0.0	R15 000	R0	Planning	Funding required prio	Funding required prio	10200	34



MKHONDO LOCAL MUNICIPALITY

Project type	Project Name	Project Location (Ward, area,	Total Project Cost (R'000)	Available Budget R'000	Shortfall (R'000)	Expenditu re to date (R'000)	Project status	Start date	Planned completi on date	No of HH to benef it	Planned work opportuni ties
Electricty	Upgrading of Amsterdam NMD	Amsterdam Ward 5 & 19	R4500	R500	R4000	R0.00	Planning	01/07/202 3	31/12/2023	5600	10
	Electrification of Sqintini and Bazane villages	Sqintini and Bazane ward 15	R 12 000	R4799.	R7201	R0.00	Planning	01/07/202 3	30/06/2024	102	20
Roads and storm water	Construction of main access road to KwaThandeka	Kwa Thandeka ward19	R 33 656	R20 000	R13 000	R0.00	Design Stage	01/08/202	30/04/2024	3400	34
	Rehabilitation of Retiefville, Magadeni and Kempville streets	Retiefville , Magadeni and Kempville/ ward10	R20 000	R1 000	R19 000	R0.00	Planning	01/09/202	30/04/2024	2400	20
	Rehabilitation of Harmony park taxi route	Harmony Park ward 14	R 30 000	R1 000	R29 000	R0.00	Planning	01/09/202	30/04/2024		



Amsterdam Integrated Human Settlement

Project Description	Scope of Works / Key Deliverables	Allocated Budget 2023/24	Planned Deliverables for 2023/24 – 10 months duration	Required Budget / Shortfall '000	Additional Impact through funding support - Key Milestone Date
	Construction of 1000 top structures	R 44 222	315 low-cost houses completed	R 13 900	Construction of 100 top structures completed
Integrated Residential	Servicing of 1 000 sites with water and sewer	R 10 938	200 sites servicing completed	R 15 900	200 sites serviced
Development Programme (IRDP)	Surfacing of internal streets for 1000 sites	R 0	None	R 15 000	Internal streets for 1000 sites completed
Amsterdam, Mkhondo Local Municipality	Construction of bulk water and sewer	R 0	None	R 30 000	Bulk water and sewer infrastructure delivered
	Delivery of title deeds for rightful subsidy beneficiaries	R 0	None	R 717	Delivery of 415 title deeds secured



Population (Pop) = 455 228

Area size (km)2 = 2677.67km2

Pop Growth rate = 3.2% per annum

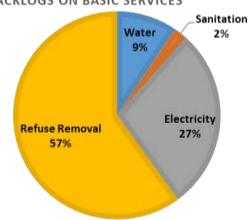
Pop Gender = 47.4% males and 52.6% females

Number of Households = 150 420

Unemployment =33.3%

Poverty rate = 29.8%

BACKLOGS ON BASIC SERVICES





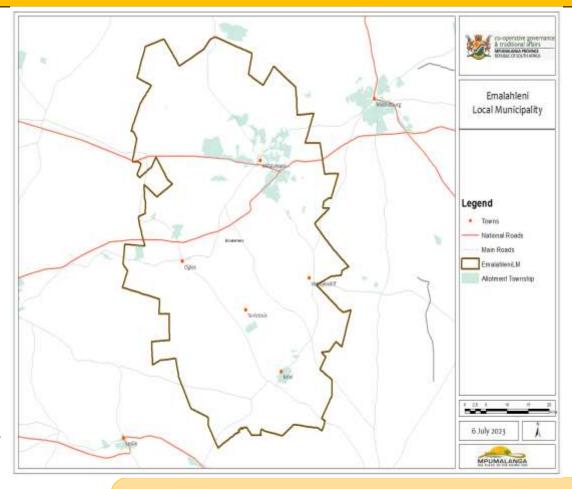
Second order activity nodes: eMalahleni CBD, Ga Nala, Ogies,

Third order activity nodes: Highveld, Klipfontein, Thubelihle, Phola, Safeways and Klarinet

Main economic sectors include – mining, energy, agriculture, retail business, industrial development, manufacturing, tourism.

	Summary of shortfall on Pressure Areas											
Service	Water R'000	Sanitation R'000	Flectricity R'000	IROARS & STORM	Integrated Human Settlement R'000							
Shortfall	R236 000	R395 000	R53 000	R85 000	R320 100							





Municipal Priorities

- 1. Water
- 2. Sanitation
- 3. Electricity
- 4. Roads and Stormwater, speed humps
- 5. Human settlements
- 6. Waste, environment and illegal dumping, cemeteries
- 7. Sports and recreation, Community

halls, crime preventions, libraries

- 8. Health/Clinic
- 9. Educational facilities
- 10. Shopping complex
- 11. Public facilities
- 12. Social Services
- 13. Town planning and land
- 14. LED
- 15. Multipurpose Centre



Project type	Project Name	Project Location (Ward, area,	Total Project Cost (R'000)	Available Budget R'000	Shortfall (R'000)	Expenditur e to date (R'000)	Project status	Start date	Planned complet ion date	No of HH to benefit	Planned work opportuni ties
Water	Construction of Engineering Services for Klarinet and Siyanqoba Phase 2 Link and Bulk Water Supply Lines	12 & 15	92 000	15 000	62 000	37 000	Constructi on	2021	2024	30 382	30
	Doornpoort Pump Station and Pumping Main	22 & 34	59 000	10 000	49 000	0	Constructi on	2023	2025	30 382	15
	Empumelelweni & Kwaquqa	23 & 29	10 000	5 000	5 000	2 000	Constructi on	2021	2024	65 522	14
	Thubelihle Ext 7 to 9	25	110 000	10 000	90 000	0	Tender	2023	2025	3 458	59
	Replacement of AC Pipes	24 & 34	45 000	15 000	30 000	15 000	Constructi on	2023	2025	154 880	45
sanitation	Upgrading of Klipspruit WWTW	1,4,23 & 29	200 000	40 000	60 000	120 000	Constructi on	2019	2024	56 266	17
	Installation of Outfall Sewer Bulk Line for Empumelelweni	23 & 29	80 000	10 000	20 000	10 000	Constructi on	2023	2025	150 420	25



Project type	Project Name	Project Location (Ward, area,	Total Project Cost (R'000)	Available Budget R'000	Shortfall (R'000)	Expendit ure to date (R'000)	Project status	Start date	Planned completion date	No of HH to benefi t	Planned work opportuni ties
Sanitation	Upgrading of Klipspruit WWTW	1,4,23 & 29	200 000	40 000	60 000	120 000	Construction	2019	2024	56266	17
	Installation of Outfall Sewer Bulk Line for Empumelelweni	23 & 29	80 000	10 000	20 000	10 000	Construction	2023	2025	150420	25
	Upgrading of Ferrobank Sewerage Treatment Works	10,11,13,14,16 & 17	377 000	24 000	100 000	30 000	Construction	2023	2024	51959	78
	Upgrading of Naauwpoort Waste Water Treatment Works	18	250 000	1 000	200 000	0	Tender	2023	2024	48019	15
	Empumelelweni extensions Internal Sewers	23 & 29	20 000	5 000	15 000	0	Construction	2023	2024	150420	35



Project type	Project Name	Project Location (Ward, area,	Total Project Cost (R'000)	Available Budget R'000	Shortfall (R'000)	Expendit ure to date (R'000)	Project status	Start date	Planned completio n date	No of HH to benef it	Planned work opportuni ties
Electricity	Electrification of Duvha park 500 stands	21	9 000	4 000	50 000	0	Tender	2023	2024	2305	36
	Electrification of Siyabonga 320 stands	28	8 000	5 000	3 000	4 000	Construction	7895		7895	25
Roads and storm water	Empumelelw eni Internal roads	23 & 29	92 000	5 000	85 000	0	Tender	2023	2024	150420	35



Phola/Iraq Integrated Human Settlement

Project Description	Scope of Works / Key Deliverables	Allocated Budget 2023/24 '000	Planned Deliverables for 2023/24 – 10 months duration	Required Budget / Shortfall '000	Additional Impact through funding support - Key Milestone Date
	Construction of top structures	R 0	None	R 13 800	Construction of 100 top structures
	Servicing of 5 000 sites with water and sewer	R 10 938	Servicing of 200 sites with water and sewer	R 26 500	Servicing of 500 sites with water and sewer
Integrated Residential Development Programme	Surfacing of internal streets	R 0	None	R 8 000	Surfacing of 500 sites
(IRDP) Phola/Iraq, Emalahleni Local Municipality	Installation of bulk water and sewer	R 45 000	Phase 1 completion of bulk water and sewer	R10 000	Phase 2 Bulk water
	Delivery of title deeds to the rightful subsidy beneficiaries	R0	None	R 600	Delivery of 300 title deeds



DR JS MOROKA LOCAL MUNICIPALITY

Population (Pop) = 246016

Area size (km)2 = 1416 km2

Pop Growth rate = -0.3% per annum

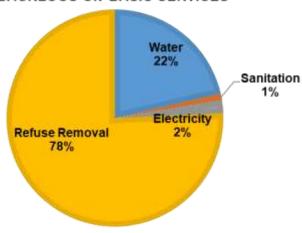
Pop Gender = 47.3% males and 52.7% females

Number of Households = 62 367

Unemployment =68,0

Poverty rate = 58,9%

BACKLOGS ON BASIC SERVICES



No. of Villages: 70 No. of wards: 31

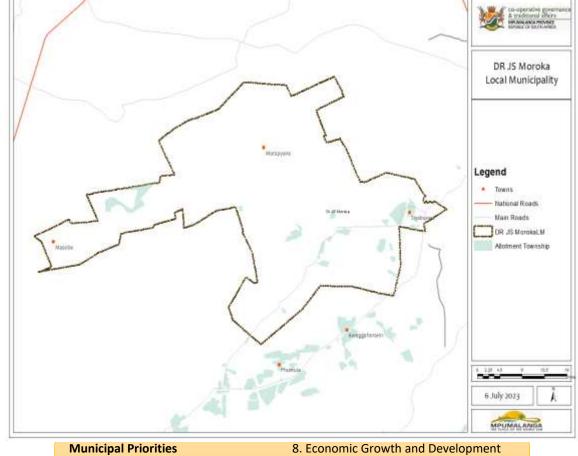
No. of traditional Councils: 08

Primary nodes: Siyabuswa libangeni, Makometsane, Meestmadlala, Nokaneng.

Main economic sectors include - trade, tourism, construction, manufacturing,

agriculture, transport

_	=										
Summary of shortfall on Pressure Areas											
Service	Water R'000	Sanitation R'000	FIACTRICITY R'UUU		Integrated Human Settlement R'000						
Shortfall	R127 502	R11 013	RO	R153 950							




- 1. Water
- 2. Sanitation
- 3. Roads / Streets and bridges
- 4. Human Settlement
- 5. Education
- 6. Health
- 7. Energy

- 9. Transport
- 10. Disabled
- 11. Waste disposal sites
- 12. Safety and Security
- 13. Spatial Planning and Land Use

Management

- 14. Social Development
- 15. Community Services





DR J S MOROKA LOCAL MUNICIPALITY

Project type	Project Name	Project Location (Ward, area,	Total Project Cost (R'000)	Available Budget R'000	Shortfall (R'000)	Expendit ure to date (R'000)	Project status	Start date	Planned completi on date	No of HH to benefit	Plann ed work oppor tunitie s
Water	Construction of Maphotla water reticulation	W14 Maphotla	R10 700	R114	R750	R10 635	80% complete. Installation of 100 KVA Transformer and Eskom connection outstanding	22	15/12/2023	1912	8
	Replacement of asbestos bulk line from water treatment plant to Kuilen	Mthambothini	R 11 041	R125	R37 116	R10 916	1km of 4,4km completed on available funds. 3,4km to be completed	14-Nov-22	30-Mar-24	1650	30
			R38 466	R12 844	R89 636	R26 015	Project 73%. The contractor is challenged with hard rock along the pipe route. The project market rate is estimated at a design and construction amount of R 11,4 mil per kilometre due to hard rock along the pipe route.	09-Nov-23	31-Aug-23	14191	20



DR J S MOROKA LOCAL MUNICIPALITY

			V O O IVI	<u> </u>		// \ 	<u> </u>	_ \			
Project type	Project Name	Project Location (Ward, area,	Total Project Cost (R'000)	Available Budget R'000	Shortfall (R'000)	Expendit ure to date (R'000)	Project status	Start date	Planned completio n date	No of HH to benefi t	Planned work opportuni ties
Sanitation	Construction of Sewer Reticulation in Libangeni	W16 & W17 Libangeni	R32 915	R2 729	R5 513	R32 9145	75% Complete.	05-Aug- 21	15-Nov-23	200	15
	Upgrading of Siyabuswa Sewer Treatment works	W4 Siyabuswa	R25 286	R164	R5 500	R25 122	Civil works are 98% complete.	08-Apr-21	31-Oct-23	14418	15
Roads and storm water	Construction of Matshiding bus and Taxi route	W12 Matshiding	R24 000	R17 094	R4 000	R 6 906	1,9km remaining	02 June	30 November 2023		20
	Construction of Makopanong bus and Taxi route	W2 Siyabuswa	R44 800	R44 800	R30 200	R0,00	Preliminary design report indicates that the shortfall is required to complete the road closing out the the bemudas	02 June 2023	28 February 2024		20
	Construction of Radijoko bus and Taxi route	W22 Radijoko	R48 000	R36 591	R63 000,	R11 408	1,2km of road completed. 4,8km of road and 6km of stormwater outstanding. further than planned	02 June 2023		1100	20

DR J S MOROKA LOCAL MUNICPALITY

Project type	Project Name	Project Location (Ward, area,	Total Project Cost (R'000)	Available Budget R'000	Shortfall (R'000)	Expendit ure to date (R'000)	Project status	Start date	Plann ed compl etion date	No of HH to benefit	Plan ned work oppo rtunit ies
Roads and storm water	Construction of Siyabuswa C bus and Taxi route (Next to Vezulwazi high School)		R 32 000	R21 822	R31 750	R10 178	1,5km of road and 1,2km stormwater is complete. 2,5km road and 2,7km stormwater outstanding	02 June 2023			20
	Construction of Mmametlake bus and taxi route		R 32 000	R22 157	R23 000	R9 842	1km of 4km completed. Storm water channel not budgeted for in available budget	02 June 2023			20



STEVE TSHWETE LOCAL MUNICIPALITY

Population (Pop) = 229M 831

Area size (km)2 = 3 984.1km2

Pop Gender = 50.25% males and 49.75% females

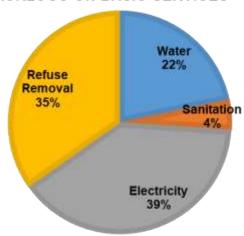
Number of Households = 86 713

Unemployment = 19.7%

Housing: 51 570 units

Poverty rate = 31.5%

BACKLOGS ON BASIC SERVICES

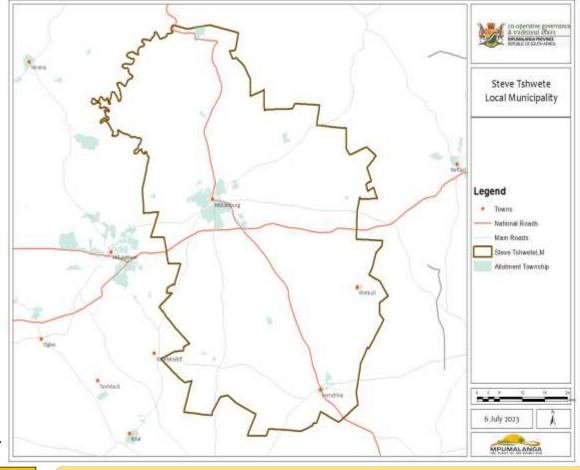


No. of wards: 29

Key Cities/Towns: Middleburg, Mhluzi, Kwazamokuhle, Hendrina,

Main economic sectors – Steel and metal manufacturing, mining, tourism, retail.

	Summary of shortfall on Pressure Areas											
Service	Water R'000	Sanitation R'000	LIACTRICITY D'UIU	DAAR Y. LEARM	Integrated Human Settlement R'000							
Shortfall	R80 000	R132 800	R226 000	R199 000	R86 700							



Municipal Priorities

- 1. Water
- 2. Electricity
- 3. Storm water drainage systems
- 4. Housing and Land access
- 5. Social facilities
- 6. Waste management and illegal dumping maintenance

- 7. Infrastructure
- 3. Sanitation
- 2. Law enforcement





STEVE TSHWETE LOCAL MUNICIPALITY

Project type	Project Name	Project Location (Ward, area,	Total Project Cost (R'000)	Available Budget R'000	Shortfall (R'000)	Expendi ture to date (R'000)	Project status	Start date	Planned completion date	No of HH to benefit	Planned work opportu nities
Water	New water network Mhluzi X 2	Ward 23; Mhluzi x2	18 000	6 952	0	0	Work in progress	15/06/2 018	30/06/2023	486	15
	Upgrade Vliegveld Reservoir Complex WTW	Ward 12 Aerorand	32 000	12 000	0	0	Work in progress	01/11/2 022	30 /12/2023	8342	20
	Refurbishment and Upgrading of Vaalbank	Ward 11 Vaalbank	242 000	100 000	50 000	0	Work in progress	15/11/2 020	30/06/2024	55 628	80
	Siting and drilling of boreholes and package plants	Ward 3,4,5,6,7,9	R30 000		R30 000	0	Not funded	Not funded	Not funded	14683	20
Sanitation	New Sewer Network Mhluzi	Ward 2	R40 000	11 951	0	Work in progress	15/06/201 8	30/06/2 023	6 952	486	10
	Upgrade Sewer network	Ward 28 27, 23,15,11,3	R 65 000	0	R65 000	0	Not funded	Not funded	Not funded	3250	50
	Upgrade Waste water treatment works pump stations	Ward 27,3,4,5,Kom ati, Blinkpan, Kwaza	R50 000	0	R50 000	0	Not funded	Not funded	Not funded	21320	10
	Upgrade Waste water treatment	Ward 18 /19 Middelburg/ Mhluzi	R280	0	R280	0	Not funded	Not funded	Not funded	55 628	60
	New biological Toilets	Ward 3,4,5,6,7,9	R 10 000	0	R 10 000		Not funded	Not funded	Not funded	14683	20

STEVE TSHWETE LOCAL MUNICIPALITY

Project type	Project Name	Project Location (Ward, area,	Total Project Cost (R'000)	Availabl e Budget R'000	Shortfall (R'000)	Expendi ture to date (R'000)	Project status	Start date	Planned completion date	No of HH to benefit	Planned work opportu nities
Electricity	Replacement of 88kV Cable	Ward 13,14,15 and 16	R 350 000	R30 000	R200 000	R20 Million	Cunstructio n Stage 10%	July 2022	June 2024	12000	300
	Electrification 1200 in Kwazamokuhle	Ward 3	R 13 000	R 2 000	R 11 000	-	Inception stage	Octobe r 2023	June 2024	1200	600
	Electrification 2000 in Rondebosch	Ward 10	R 23 000	R 8 000	R 15 000	-	Inception stage	Octobe r 2023	June 2024	1200	700
Roads and storm	New Roads and stormwater	Ward 2	5 000	5 000	50 000	0	Not funded	Not funded	Not funded	6880	10
water	New Roads and stormwater	Ward 6	280 000	1 4000	64 000	0	Not funded	Not funded	Not funded	5510	5
	New Roads and stormwater	Ward 17	10 000	5 000	R55 000	0	Not funded	Not funded	Not funded	7560	10
	New Roads and stormwater	Ward 11	R55 000	22 863	0	0	Work in progress			All	25
	Construction of stormwater	Ward	R30 000	2 000	R30 000	0	Not funded	Not funded	Not funded	8256	30



Rondebosch Integrated Human Settlement

Project Description	Scope of Works / Key Deliverables	Allocated Budget 2023/24 '000	Planned Deliverables for 2023/24 – 10 months duration	Required Budget / Shortfall '000	Additional Impact through funding support - Key Milestone Date
	Construction of low cost houses	R 55 900	Completion of 400 top structures	R13 800	Completion of 100 top structures
Integrated Residential Development	Servicing of 6 721 sites with water and sewer	R 16 408	Completion of 300 serviced sites	R 15 900	Completion of 300 serviced sites
Programme (IRDP) Rondebosch, Steve Tshwete Local	Surfacing of internal streets	R0	None	R 26 000	Surfacing of 2000 sites
Municipality	Installation of bulk water and sewer	R 35 000	100% complete of Phase 1 bulk water and sewer	R 30 000	100% complete of Phase 2 bulk water and sewer
	Delivery of title deeds to the rightful subsidy beneficiaries	R0	None	R 1000	Delivery of 500 title deeds



THEMBISILE LOCAL MUNICIPALITY

Population (Pop) = 333331

Area size (km)2 = 2 384 km2

Pop Growth rate = 1.6% per annum

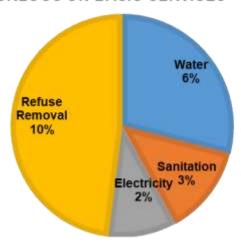
Pop Gender = 47.6% males and 52.4% females

Number of Households = 75 634

Unemployment =39.7%

Poverty rate = 52.7%

BACKLOGS ON BASIC SERVICES

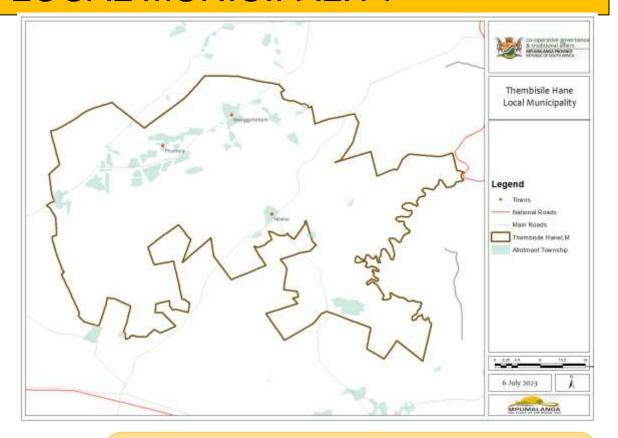




Activity nodes: Kwamhlanga, Moloto, Enkelldoornog B, Vlaklaagte, MathysZynLoop, Verena. Main Economic sectors include – mining, agriculture, finance, manufacturing, trade and

construction

	SUMMARY OF SHORTFALL ON PRESSURE AREA											
Service	Water R'000	Sanitation R'000	Electricity R'000	water R'000	Integrated Human Settlement R'000							
Shortfall	R50 298	RO	RO	R49 619	RO							



Municipal Priorities

- 1. Water
- 2. Sanitation
- 3. Public lighting
- 4. Roads and Storm water
- 5. Environment and Waste management
- 6. Municipal facilities, Sport, Recreation, Art13. HIV/Aids
- & Culture
- 7. Spatial Planning and Land Use

Management

8. Financial management and sustainability



9. Local Economic Development and Job

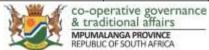
10. Institutional development

12. Youth Development

11 Good Governance and Public

Creation

Participation



THEMBISILE HANI LOCAL MUNICIPALITY

Municipality	Project Name	Project Location (Ward, area,	Total Project Cost (R'000)	Available Budget R'000	Shortfall (R'000)	Expenditure to date (R'000)	Project status	Start date	Planned completion date	No of HH to benefit	Planned work opportunit ies
	Mathyzensloop Booster Pump station	7 & 24	R45 000	R 7 000	R7 000	R30 727	45% Construction	01-Jul-22	31-Oct-2023	12 000	41
Water	Upgrading of Sheldon Water Infrastructure (Multi-Year Project) - Ward 9,14	9 & 14	R 55 843	R 8 757	R 24 302	R27 541	65% Construction	31-Jul-22	31-Jan-24	1 828	50
	Upgrading of Tweefontein C and DK Water Infrastructure (Multi-Year Project) - Ward 12	12	R 56 784	R15 000	R18 996	R 22 788	33% Construction	31-Jan-23	30 Dec 2023	1 000	30
	Rehabilitation of Roads- Vlaklaagte	Vlaaklagte	R 17 996	R 3 000	R 10 940	R 4 057	50% Construction	December 2022	December 2023	4Km	25
	Rehabilitation of Roads- KwaMhlanga	KwaMhlan ga	R 12 316	R 3 000	2 100	R 7 193	50% Construction	December 2022	December 2023	3Km	25
Stollil Water	Construction of Zakheni Bus Route - Ward 04-32	Zakheni	R 24 534	R 3 000	R 12 622	R 8 991	55% Construction	December 2022	December 2023	3km	30
	Construction of Phola Park to Sheldon Bus Route Bus and Taxi route - Ward 6 and 14	Phola Park	R 34 958	R 5 000	R 23 957	R 60 002	60% construction	April 2023	December 2023	2km	30

