



INFRASTRUCTURE AND CATALYTIC PROJECTS OVERVIEW



CONTENT

1.	Вас	ckground
2.	KZN	l Economic, Social and Expenditure Analyses
3.	Pro	gress on Infrastructure and Catalytic Projects
		Program Structure
		PGDP Alignment
		Programme pipeline
		Programme Development
		Completed Projects
		Required Interventions
		Lekgotla Resolutions
		Risks and Mitigation Strategies
5.	Annex	ure:
EP۱	WP - Pe	rformance by Sphere and Demographics
Ca	ıtalytic I	Projects List Samples:
		Government Projects
		SOE Projects
		Private Sector Projects
	2	SIPS Projects
		Floods Projects



BACKGROUND

- In alignment with the National Development Plan (NDP), KwaZulu-Natal (KZN) has the Provincial Growth and Development Plan (PGDP) to drive the economic growth and transformation needed to address the triple threat of poverty, unemployment and inequality within the province.
- □ Infrastructure development was identified as a critical enabler of the PGDP and hence found resonance in the PGDP in the form of what is now termed as "Catalytic Projects".
- ☐ The Department of Public Works(DPW) was tasked with coordinating all Infrastructure and Catalytic Projects in KZN.



BACKGROUND

The Department of Public Works has the Infrastructure Master Plan.

The Department is managing the Master Plan in conjunction with the Provincial Infrastructure Coordination Workgroup and the Provincial Planning Commission through the implementation of the PGDP Strategic Objectives and the Presidential Infrastructure Commission's Strategic Integrated Projects (SIPs).

INFRASTRUCTURE MASTERPLAN COMPONENTS:

Integrated Infrastructure Coordination

Catalytic Projects

Integrated Infrastructure Information
Portal
(INFRASTRUCTURE NERVE CENTRE)

Land and Asset Utilisation

Green Building Strategy

Oceans Economy

SECTORS:

Transport
Alternative Energy
Water and Sanitation
Education
Health
Human Settlements
ICT

Agriculture Infrastructure
Enabling: Mining, Industry, Tourism
Other: Land Utilisation, Green Building,
Oceans Economy



BACKGROUND

Integrated Infrastructure Coordination

Alignment of sector strategic plans, MTSF, Catalytic projects with PGDS. Stakeholder engagement

Catalytic Projects

Drive and improve economic growth and transformation needed to address triple treat of poverty, unemployment and inequality

Land and Asset Utilisation

Implement plan to maximize the utilization and / or commercialization of the Provincial Property Portfolio (land and buildings) with a focus on transformation of property & land sector and opportunities for incubation of Land / Property SMME's.

Green Building Strategy

Implementing green building strategy for provincially owned facilities and other facilities utilized to reduce impact on climate change

Oceans Economy

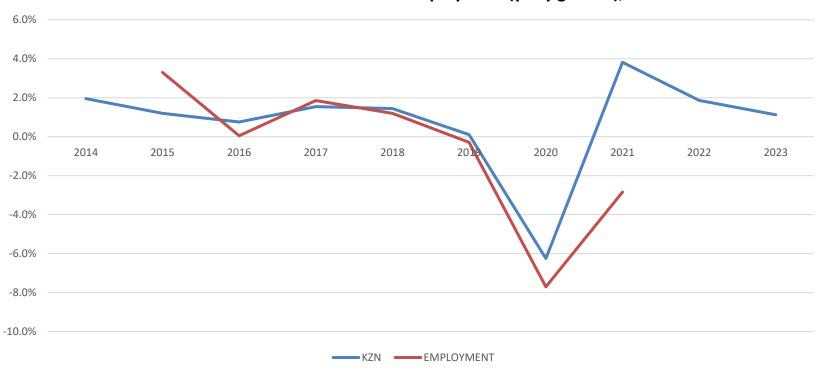
Facilitate implementation of developments that have commenced to improve economic growth and socio economic improvements



GROWTH IN THE INFRASTRUCTURE INVESTMENT

Growth in Infrastructure Investment, Gross Domestic Product & Employment (y-o-y growth)

Growth in Infrastructure Investment Gross Domestic Product & Employment (y-o-y growth),

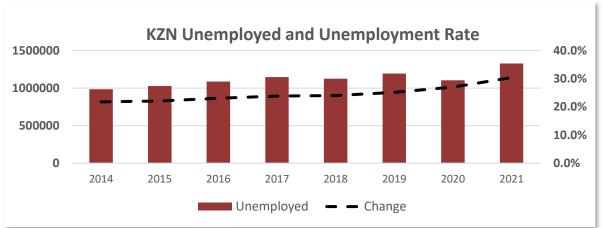


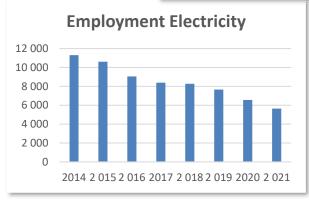


PERFORMANCE OF MACRO VARIABLES

Employment

- ☐ The provincial unemployment rate for Q2 2022 was 32.7% which is below the national rate of 33.9%, excluding discouraged work seekers
- □The level of unemployment in 2021 and 2022 has been the highest jobless rate since the start of 2008
- □Job losses for KZN during 2020 amounted to 210,000 and for SA losses were 1,397,000





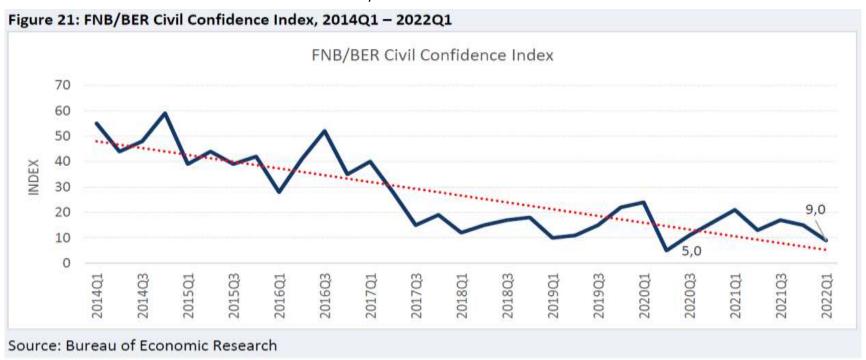




CONSTRUCTION SECTOR INDICATORS

CIVIL CONFIDENCE INDEX PERFORMANCE 2014Q1 – 2022Q2

- Indicator aims to gauge the economic sentiments of businesses about their future prospects of economic conditions in a region. Low business confidence is as a result of:
 - · Low private sector credit growth
 - Declining business investment spending
 - External shocks related to Covid -19, Social unrest and Floods



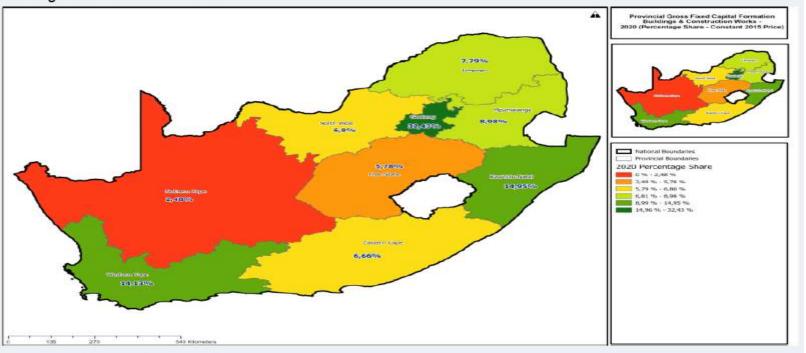


PERFORMANCE OF MACRO VARIABLES

Regional Investment

Spatial Image of Gross Fixed Capital Formation by Province, 2020, Constant 2015 Prices, Percentage Share, Buildings and Construction Works- MAP

Figure 12: Spatial Image of Gross Fixed Capital Formation by Province, 2020, Constant 2015 Prices, Percentage Share, Buildings and Construction Works



Source: Quantec Easy Data, ISA Mapping

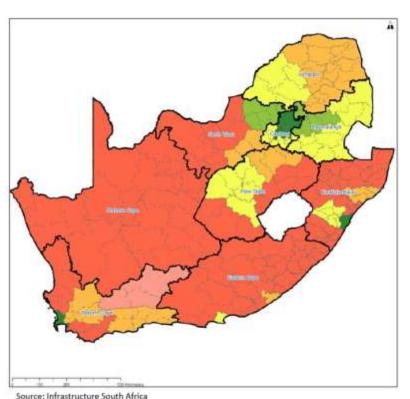


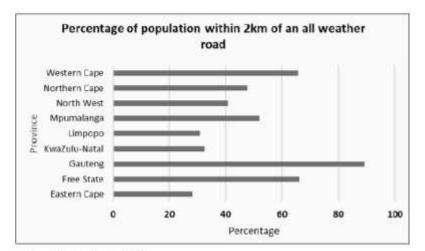
ECONOMIC RECONSTRUCTION AND RECOVERY PLAN

Infrastructure that meets the goals of NDP

Measuring Infrastructure Performance -The Urban-Rural Divide -The **SA Reality**

%age population within 2km of an all weather road





Source: Infrastructure South Africa

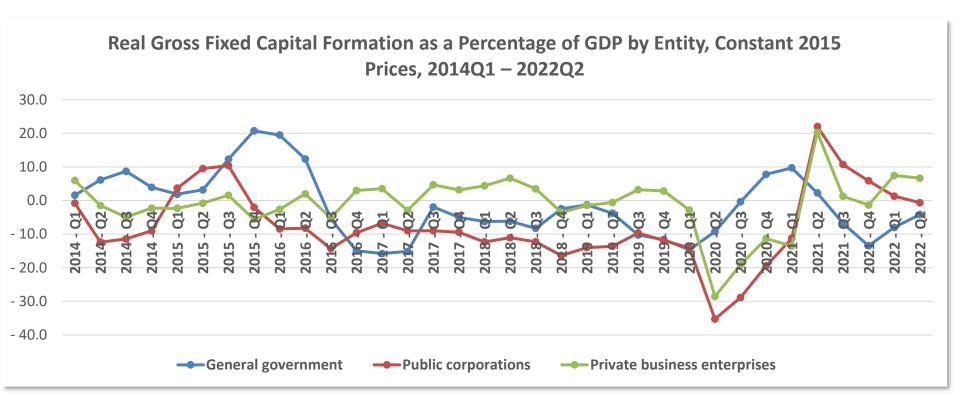
An additional investment of R900 billion per annum will be required if the gross fixed-capital-formation target, i.e. 30% of GDP, is to be achieved.





PERFORMANCE OF MACRO VARIABLES

Fixed Investment and Infrastructure

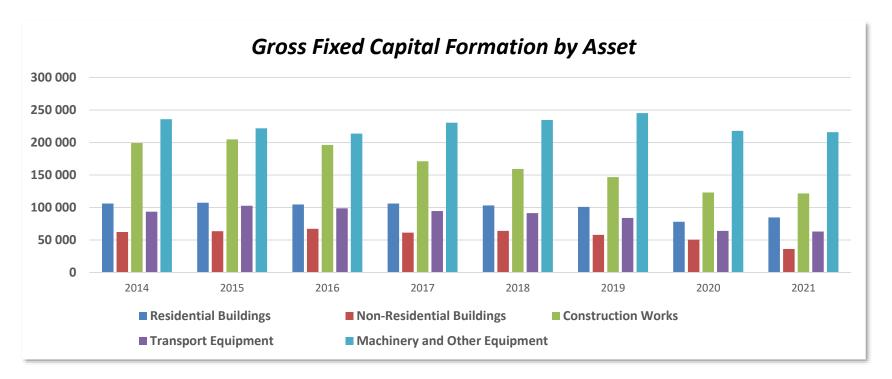




PERFORMANCE OF MACRO VARIABLES

Fixed Investment per Asset

Gross Fixed Capital Formation by Asset, Constant 2015 Prices, Seasonally Adjusted, 2019Q1 – 2021Q4 (Residential Buildings, Non Residential Buildings, Construction Works, Transport Equipment, Machinery and other equipment)





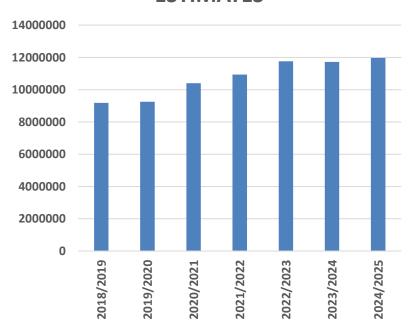
INFRASTRUCTURE SPENDING

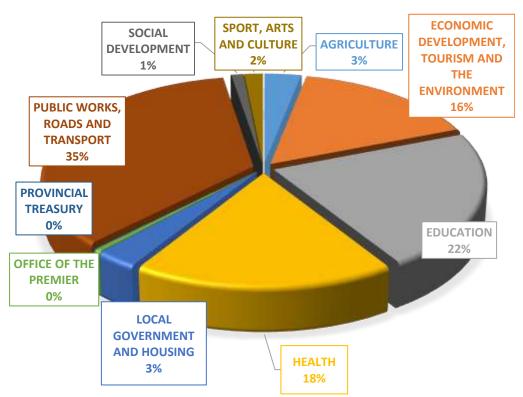
MEDIUM TERM EXPENDITURE OUTLOOK

Fiscal Infrastructure Spending, 2014/15 - 2024/25

MEDIUM TERM EXPENDITURE OUTLOOK: Composition of MTEF by Sector (2022/23 – 2024/25) (Energy, Water and sanitation, Transport and logistics, Other economic services, Health, Education, Agriculture, Other social services, Administration services)

KZN MTEF INFRASTRUCTURE ESTIMATES





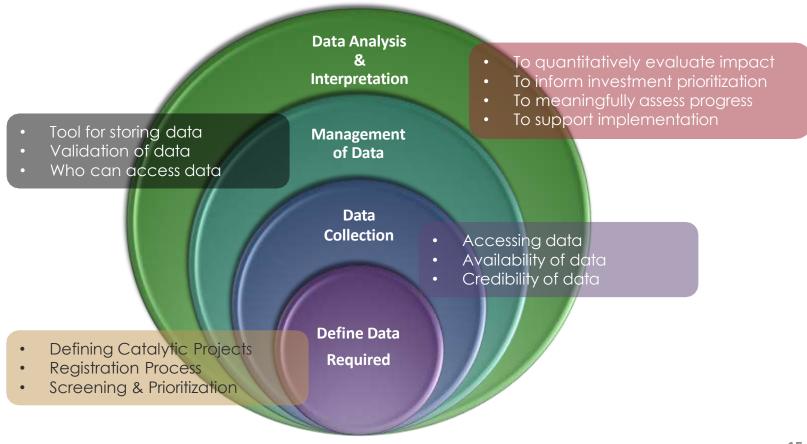


PROGRESS ON INFRASTRUCTURE AND CATALYTIC PROJECTS



PROGRESS REPORT

The Catalytic Projects portfolio is a component of the KZN Infrastructure Master Plan. The portfolio itself has different elements as summarised in the Figure below.





CATALYTIC PROJECTS OVERVIEW

Total Number of Catalytic Projects/Programs	198
Total Number of Existing Projects	153
New from Provincial Reports	45
Currently Active Projects	171
,	17.
Total Number of Projects Cancelled (Airport Rapid Rail Transit)	1





PGDP ALIGNMENT FRAMEWORK

ltem	INFRASTRUCTURE CATEGORY	PGDP FOCUS AREA	Qty	Value
1)	Security Related Infrastructure	Infrastructure to Support the Aspirations of a Secure, Dignified and Harmonious Population	34	R3 365 555 769 438.13
2)	Social Infrastructure	Infrastructure to Support Aspirations of a Healthy Population	5	R3 979 000 000.00
3)	Economic Infrastructure	Infrastructure to Support Aspirations of a Skilled Population	1	No Investment value provided
		Infrastructure to Support Aspirations of a Gateway	113	R1 398 726 298 826.09
	TOTAL		153	R4 768 261 068 264.22



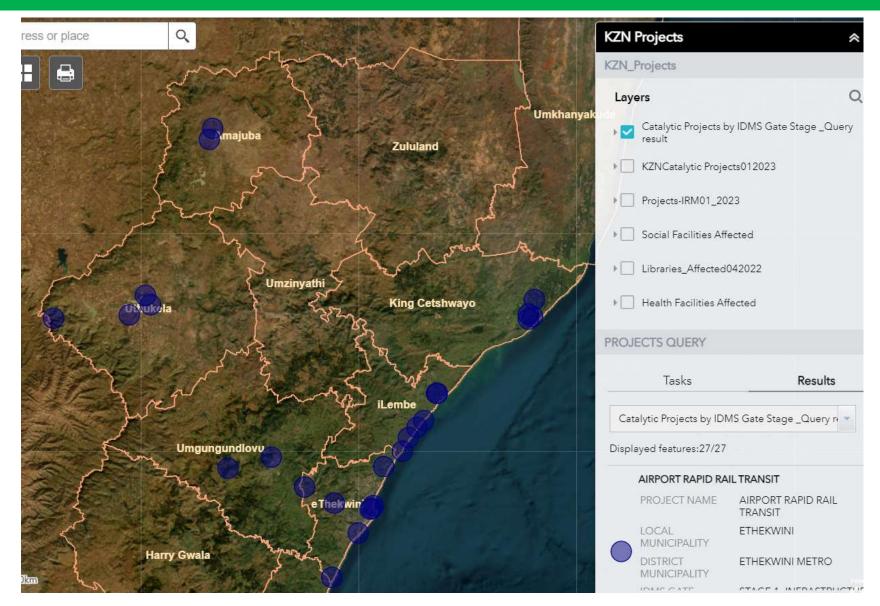
CATALYTIC PROJECTS – INDICATIVE PIPELINE

PROJECT DESCRIPTION	SHORT TERM PROJECTS	MEDIUM TERM PROJECTS	LONG TERM PROJECTS	TOTAL
PERIOD	Next 1 to 3 years	Next 3 to 5 years	5 years & More	
Investment Value	R11,1 billion	R52.4 billion	R178,1 billion	R241.6 billion
Job Opportunities to be created: (Construction & Permanent)	5 570	18 821	24 300	34 691

- Above is an indicative / potential target to grow the catalytic project programme. It illustrates that the programme needs to expand in a deliberate and measured way through interventions to scale up the whole supply chain.
- A programme of this nature requires significant support and takes a long time to mature as there are several
 complex interventions that culminate in the output and this is due to the scale of the projects.
- The current environment (supply chain) also has to scale up to support the implementation of such a programme, e.g., SANRAL spent 3 years researching and sourcing adequate supply of stone for the N2/N3 upgrades.
- As the projects are large and complex, the implementation is cumbersome and needs to be deliberate and aligned and so agility and frivolous reactionary changes actually have a detrimental effect.
- The objective is to develop a sustainable pipeline to create incremental, consistent and exponential growth.

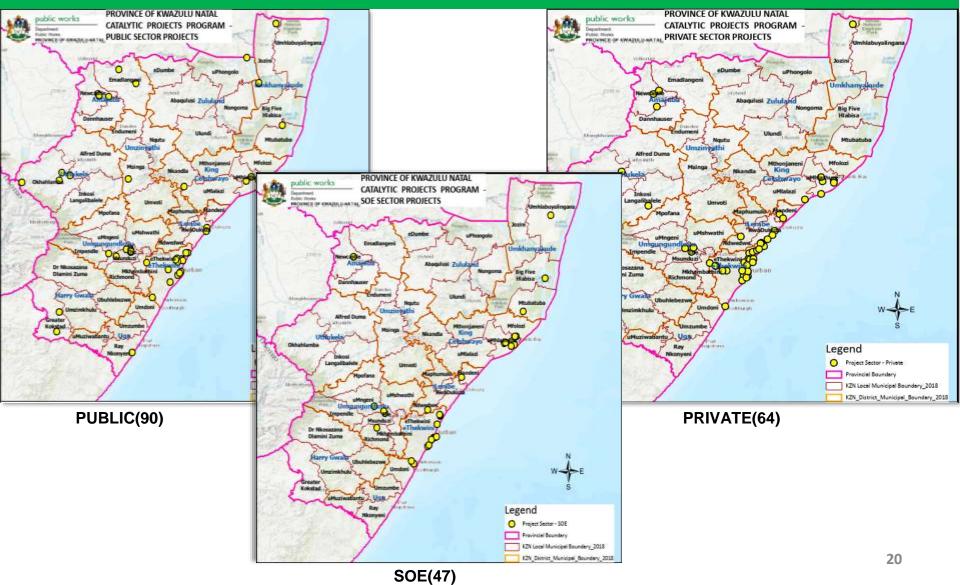


CATALYTIC PROJECTS – PIPELINE





CATALYTIC PROJECTS: SECTORS





CATALYTIC PROJECTS: RATIONALISATION

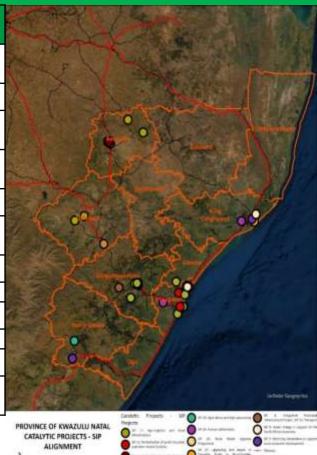
Description	Total Projects
Original Catalytic Project List	153 + 35 = 198
Projects Cancelled	1
Projects Closed Out/Handover	26
Current Active Projects	171

D_Code	District Municipality	No of Projects	%age
ЕТН	eThekwini	67	40,36%
DC21	Ugu	2	1,20%
DC22	UMgungundlovu	25	15,06%
DC23	UThukela	6	3,61%
DC24	UMzinyathi	1	0,60%
DC25	Amajuba	9	5,42%
DC26	Zululand	2	1,20%
DC27	Umkhanyakude	4	2,41%
DC28	King Cetshwayo	28	16,87%
DC29	iLembe	13	7,83%
DC43	Harry Gwala	7	4,22%
	Province Wide	4	2,41%



CATALYTIC PROJECTS PROFILE –STRATEGIC INFRASTRUCTURE PROJECTS (SIP)

	DESCRIPTION		NO OF PROJECTS
		SIP 2 Projects - Durban- Free State– Gauteng Logistics and Industrial Corridor	14
		SIP 6 Projects - Integrated Municipal Infrastructure Project	1
		SIP 8 Projects - Green Energy in support of the South African economy	2
		SIP 9 Projects - Electricity Generation to support socio- economic development	5
SII	SIP (45)	SIP 11 Projects - Agri-Logistics and Rural Infrastructure	4
		SIP 12 Projects - Revitalization of public hospitals and other health facilities	
		SIP 14 Projects - Higher Education Infrastructure	1
		SIP 21 Projects – Transport	4
		SIP 23 Projects - Agriculture and Agro-processing	2
		SIP 24 Projects - Human Settlements	7
		SIP 26 Projects - Rural Roads Upgrade Programme	1
		SIP 27 Projects - Upgrading and Repair of Township Roads in Municipalities Programme	1





CATALYTIC PROJECTS PROFILE - INFRASTRUCTURE SECTOR

DESCRIPTION	NO OF PROJECTS	PROJECTS VALUE
Infrastructure Sector - Transport	37	R174 Bn
Infrastructure Sector - Water	11	R24 Bn
Infrastructure Sector - Sanitation	3	R60 Mil
Infrastructure Sector - Energy	11	R2,6 Bn
Infrastructure Sector - Refuse Removal	2	R2,6 Mil
Infrastructure Sector - Education	4	R2,3 Mil
Infrastructure Sector - Health	8	R6,131 Bn
Infrastructure Sector - Human Settlements	38	R3 Tril
Infrastructure Sector - Agriculture	9	R75 Mil
Infrastructure Sector - Social	13	R33,707 Bn
Infrastructure Sector - ICT	5	R4,4 Bn
Infrastructure Sector – Tourism Enabling	15	
Infrastructure Sector – Mining Enabling	4	D02 D
Infrastructure Sector – Industry Enabling	60	R83 Bn
Infrastructure Sector - Economic	1	



KZN Provincial Treasury

CATALYTIC PROJECTS PROFILE

CATALYTIC PROJECTS PROFILE – PROVINCIAL DEPARTMENTS

DESCRIPTION	NO OF PROJECTS
Department Of Agriculture And Rural Development	8
Department Of Cooperative Governance And raditional Affairs	3
Department Of Economic Development, Tourism And Environmental Affairs	10
Department Of Health	3
Department Of Human Settlement & HDA	10
Department Of Water And Sanitation & UMhlathuze	1
Department Of Transport	1
Office Of The Premier (KZN Broadband and Inkululeko development project 2 : Cwaka)	2

CATALYTIC PROJECTS PROFILE – MUNICIPAL PROJECTS

ī		
	DESCRIPTION	NO OF PROJECTS
1	EThekwini Municipality	6
1	Greater Kokstad Municipality	5
1	Isimangaliso Authority	1
1	Msunduzi Municipality	5
1	Newcastle LM	2
	UMhlathuze Municipality: City Development Department	4

CATALYTIC PROJECTS PROFILE – SOE PROJECTS

DESCRIPTION	NO OF PROJECTS
Dube Trade Port	4
Durban Point Development Company (Pty) Ltd	1
PRASA	1
Eskom / EThekwini etc	1
Richards Bay Industrial Development Zone	8
SANRAL	8
Transnet	1
Transnet National Ports Authority And	4
Transnet Port Terminals / Port Of Durban	
Transnet National Ports Authority And Transnet Port Terminals / Port Of Richards Bay	1
Umgeni Water / DWS	3



COMPLETED PROJECTS – (FROM 2019/20 TO DATE)

PROJECT NAME	SECTOR	TOTAL BUDGET/INVESTMENT VALUE	JOBS CREATED
ARCELOR MITTAL BLAST REFURNANCE	PRIVATE	R500 000 000,00	1328
BHAKRESA SA MILLS	PRIVATE	R75 000 000,00	199
CANELANDS INDUSTRIAL ESTATE	PRIVATE	R20 662 560,00	110
CORNUBIA INTEGRATED HUMAN SETTLEMENT PHASE 1	PRIVATE	R20 000 000 000,00	53121
Cornubia Ph 1A	PUBLIC	R 45 459 024,98	121
Cornubia Ph 1B	PUBLIC	R 459 155 233,54	1220
CORNUBIA SKILLS HUB - BUSINESS INCUBATOR	PRIVATE	R10 000 000,00	
DUBE TRADE PORT SEZ (SIP 2)	SOE	R106 000 000,00	116
GREATER DUKUDUKU PROJECT	PUBLIC	R37 630 000 000,00	99947
HILLSIDE ALUMINIUM	PRIVATE	R1 200 000 000,00	3187
ISIMANGALISO WETLAND PARK	SOE	R250 000n000	2187
LOWER TUGELA BULK WATER SUPPLY SCHEME - PHASE 1	SOE	R1 546 038 000,00	20000
MAKHATHINI INTEGRATED DEVELOPMENT PROJECT	PUBLIC	R270 000 000	1711
MR PRICE DISTRIBUTION CENTRE - KEYSTONE PARK	PRIVATE	R1 100 000 000,00	3100
msunduzi freeway node development (SIP 2)	PUBLIC	R1 000 000 000,00	2922
N2 - JOHN ROSS INTERCHANGE	SOE	R21 351 000 000,00	56709
N2 - NKODIBE INTERCHANGE	SOE	R21 351 000 000,00	56709
nsuze irrigation scheme	PUBLIC	R3 800 000,00	10
DEVELOPMENT OF REGIONAL AIRPORTS: PIETERMARITZBURG AIRPORT UPGRADE	PUBLIC	R40 000 000,00	1328



COMPLETED PROJECTS – (FROM 2019/20 TO DATE)

PROJECT NAME	SECTOR	TOTAL BUDGET/INVESTMENT VALUE	JOBS CREATED	
TECHNO HUB IN RICHARDSBAY	SOE	R1 000 000 000,00	3000	
regional airports -mkhuze	PUBLIC	R72 000 000,00	1500	
RICHARDSBAY DESALINATION PLANT	PUBLIC	R300 000 000,00	797	
SAMSUNG ELECTRONICS	SOE	R260 000 000,00	691	
TAB (TOYOTA AUTO BODY)	PRIVATE	R6 100 000 000,00	16202	
TUGELA FERRY IRRIGATION	PUBLIC	R40 000 000,00	325	
VULINDLELA RURAL HOUSING PROJECT (EPHP)	PUBLIC	R2 359 050 000,00	1832	
WESTWOOD ESTATE	PRIVATE	R3 200 000 000,00	8499	
UMHLANGA NODES - OCEANS UMHLANGA	SOE	R 4 000 000 000,00	17500	
UMHLANGA NODES - THE ARCH	SOE	R1 300 000 000,00	26000	
umhlanga nodes - nedbank square	SOE	R1 000 000 000,00	2000	
DR PIXLEY KA ISAKA SEME MEMORIAL HOSPITAL	PUBLIC	R2 000 000 000,00	5312	
DURBAN PASSENGER CRUISE TERMINAL	SOE	R500 000 000,00	1328	
OVERALL TOTAL		R 129 549 164 817.00	389 038	



PROJECTS REQUIRING INTERVENTION

PROJECT NAME	SECTOR	PROJECT STAGE	INTERVENTION REQUIRED
Cato Ridge Logistics Hub	Private	Stage 1: Infrastructure Planning	Funding Agreement Between Sanral, KZN DOT, EThekwini Transport Authority And Develop Needed For New N3 KwaXimba Interchange And All Connector Roads (R103 And Eddie Hagan Roads)
Brickworks	Public	Stage 1: Infrastructure Planning	KZN Dot To Provide Funding Commitment Towards Provincial Portion Of ONCR
Oceans Umhlanga: Public Transport Infrastructure	Public	Stage 1: Infrastructure Planning	City to approve the TMP after Bus Holding Site has been resolved
Beachwood	Public	Stage 1: Infrastructure Planning	EWS to allow developer build on-site
Durban Film Studio	Private	Stage 1: Infrastructure Planning	Land Transfer to Developer Anticipated to be Completed Nov 2022



PRIVATE SECTOR INVESTMENT IN BULK INFRASTRUCTURE

- ☐ Private sector has committed to invest into bulk infrastructure, where developments are affected.
- ☐ The incentive to fund these infrastructure demands, business has proposed a rates rebate / discount / holiday for the period of the investment into the infrastructure
- ☐ However, the institutional framework needs to be designed to ensure compliance on how both the Municipality and Business will benefit from the initiative
- □ COGTA will seek guidance from Treasury on how best to design these agreements and support Municipalities in understanding what is required to form these processes.



RISKS AND MITIGATION STRATEGIES

MITIGATION STRATEGIES	RESPONSIBILITY	TIME FRAME
Conduct trainings and workshops educating forum members on tendering for work and the adverse effects of intimidation tactics	• DOPW, DOT	31 March 2024
 Collaborating with SAPS, Hawks and NPA to ensure speedy and resolute arresting and prosecution of perpetrators. 	SAPS & Comm Safety	31 March 2024
 Establishing a anti-forum special unit with the Hawks where intimidated parties can quickly share information on perpetrators and ensure quick arrests. 	SAPS & Comm Safety	31 March 2024
Public campaigns against unruly forums.	SAPS & Community Safety	31 March 2024
• Implement strategies on bringing private producers onboard to assist with production of electricity.	OTP, EDTEA & COGTA	31 December 2023
Ensure municipalities are capacitated and supported to generate alternative electricity supplies (outside ESKOM supply) especially within the Metro and secondary cities including deal with delinquency	• COGTA	31 December2023
	 Conduct trainings and workshops educating forum members on tendering for work and the adverse effects of intimidation tactics. Collaborating with SAPS, Hawks and NPA to ensure speedy and resolute arresting and prosecution of perpetrators. Establishing a anti-forum special unit with the Hawks where intimidated parties can quickly share information on perpetrators and ensure quick arrests. Public campaigns against unruly forums. Implement strategies on bringing private producers onboard to assist with production of electricity. Ensure municipalities are capacitated and supported to generate alternative electricity supplies (outside ESKOM supply) especially within the Metro and secondary cities 	 Conduct trainings and workshops educating forum members on tendering for work and the adverse effects of intimidation tactics. Collaborating with SAPS, Hawks and NPA to ensure speedy and resolute arresting and prosecution of perpetrators. Establishing a anti-forum special unit with the Hawks where intimidated parties can quickly share information on perpetrators and ensure quick arrests. Public campaigns against unruly forums. Implement strategies on bringing private producers onboard to assist with production of electricity. Ensure municipalities are capacitated and supported to generate alternative electricity supplies (outside ESKOM supply) especially within the Metro and secondary cities



RISKS AND MITIGATION STRATEGIES

RISKS	MITIGATION STRATEGIES	RESPONSIBILITY	TIME FRAME
Bulk Services Supply	Closely monitor the approval processes of statutory requirements e.g. SPLUMA, WULA etc.	EDTEA	31 March 2024
	Reprioritize funding for bulk infrastructure services such as water, roads, sewer etc.	COGTA, DOT & Treasury	30 September 2023
Land Claims	 Collaboration and regularly engage with Traditional Councils on land matters. 	COGTA	31 March 2024



RECOMMENDATIONS

☐ It is recommended that the meeting notes the progress on the Provincial Infrastructure and Catalytic Projects

THANK YOU

GROWING KWAZULU-NATAL TOGETHER



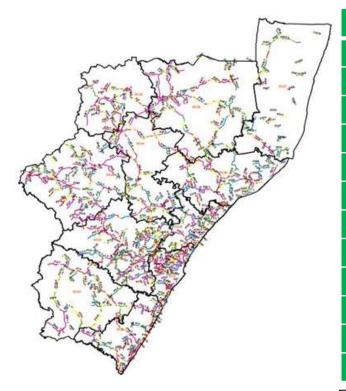
CATALYTIC PROJECTS ANNEXURES



CATALYTIC PROJECTS LIST SAMPLES: PUBLIC (GOVERNMENT) SECTOR



KZN DOT ROAD NETWORK



DISTRICTS	BLACKTOP	CONCRETE	GRAVEL	TOTAL
DC21_Ugu	627.496	5.373	1861.375	2494.245
DC22_Umgungundlovu	1232.349	7.987	2614.850	3855.186
DC23_UThukela	1087.803	3.018	2197.809	3288.630
DC24_UMzinyathi	782.284	0.758	2320.719	3103.762
DC25_Amajuba	454.179	0.546	1365.082	1819.807
DC26_Zululand	1067.397	0.431	3478.682	4546.510
DC27_Umkhanyakude	390.507	4.351	3222.958	3617.816
DC28_King_Cetshwayo	836.342	0.608	2881.163	3718.113
DC29_ILembe	556.736	0.401	1446.503	2003.641
DC43_Harry Gwala	655.746	0.240	312.611	3782.597
eThekwini	911.598	1.709	598.688	1511.995
TOTAL	8602.437	25.422	25114.442	33742.301

• The total investment is R 5,5 billion



SANRAL ROAD NETWORK



ROUTE	DESCRIPTION	LENGTH	Column1
		Toll	Non-Toll
N2	Brooks Nek to Durban (EB Cloete I/C)	176.47	136.31
N2	Durban (EB Cloete) to Pongola (Mpumalanga Border)	398.89	123.23
R22	Hluhluwe to Kosi bay Border Posts		109.56
R69	N2/R69 Intersection to Golela Border Posts		9.6
N3	Durban (Westville) to Umgungundlovu (Hilton)	160.36	254.8
N11	N3 (bergville I/C) to Ingongo Rise (Amajuba District Municipality)		60.02
	TOTAL	735.72	693.52

• The total investment is R billion



CORNUBIA PHASE 1 & 2

FROM THIS ______ TO THIS





PHASE 1& 2: SUB PHASES & STATUS

☐ Total Housing Units: Phase 1 - 2 662

Phase 2 - 25 336

□ Development stage: Phase 1 – Complete

Phase 2 - Planning and Feasibility Studies

- ☐ Phase 2 Comprises:
 - Subsidized Low Income & Affordable Housing Units: 12 440
 - Private Sector housing Units: 12 896
 - Associated social amenities to be developed within 7 social clusters



DISTRICT	PROJECT NAME YIELD /BENEFICIARIES		PROGRESS	CHALLENGES AND WAY FORWARD	
ETHEKWINI	CORNUBIA (MEGA / CATALYTIC) IRDP	Phase 2A - 2555 Phase 2B - 3294 Phase 2C - 3034 Phase 2D - 2821 Private Sector- 12 896	submission both anticipated in February 2022. The layout is being amended due to the review of the framework plan. Approvals from the Line Departments at the Municipality are in place. Phase 2B-Prelim studies finalized- currently circulating	Challenges: Contract expiry (Extension of contract submission is done) Revision of the framework plan and alignment of Phase A South portion with the Boulevard area delayed the SPLUMA Application for Phase 2 North. Appeal process on the appointed contractor for installation of services for Phase 2A South delayed the programme. (Municipality is addressing the appointment issue) Way Forward: Continuous follow-ups are been made with the EThekwini Metro.	



DISTRICT	PROJECT NAME	YIELD / BENEFI CIARIES	PROGRESS	CHALLEN GES AND WAY FORWARD
ETHEKWINI	GREATER AMAOTI (MEGA / CATALYTIC) ISU	20 000	 All field Geotech investigation has been completed. Civil Engineer is on site assessing the bulk services in consultation with the Municipality line Departments. Civil Engineer has also commenced with Draft Layout Plans. Detailed Designs have commenced involving engagements with the Municipality regarding the infrastructure requirements will be done. The Environmental Scoping Report is been done. Report on the status of the Bulks Services has been finalized. Heritage Impact Assessment is currently been conducted. Final Layout still to be submitted to DELTA BEC – awaiting completion of the Engineering inputs, in order to continue with SPLUMA application. Draft land audit report submitted- awaited final land audit report- currently being consolidated. Upgrading Plans have been received from the Service Provider. Road design for the entire Amaoti area, has beer completed. Survey on Phase 1 is underway. 	Delays on the finalization of the Engineering designs Way Forward: Continuous follow-ups tare been made with the Service Provider.



EMPANGENI IRDP PHASE 1 & 2

Phase 1A: 488 Sites

- Special Residential 405 Sites (Serviced Sites)
- Medium Density 83 Units (CRU/Social)

Phase 1B: 592 Units

- Special Residential 178 Units (RDP/FLISP)
- High Density 414 Units (CRU/Social Housing)

Phase 1C: 665 Units

- Special Residential 199 Units (RDP/FLISP)
- High Density 466 Units (CRU/Social Housing)

Bulk Services Budget: R55 938 043.20 Internal Services Budget: R97 699 444,11

Phase 2: 8485 Units

- Special Residential min 240m² 1770 Units
- Special Residential Min 450m² 174 Units
- High Density Residential (1) 17 sites (4040 units)
- High Density Residential (2) 10 sites (1301 Units)
- High Density Residential (3) 8 sites (1 200 Units)
- Commercial (3) 4 sites
- Municipal Health and Government 4 sites
- Education (primary/Secondary) 10 sites
- Mixed Use Low Impact 5 sites
- Public open Space 47 Sites
- Conservation 5 sites
- Proposed Roads
- **Bulk Services Budget : R144 087 553,58**
- Bulk Service Expenditure: R109,896,280.18



INFRASTRUCTURE CAPITAL PROJECTS IMPLEMENTED BY DOPW

☐ The Department of Public Works is implementing over 1600 projects for various Departments. Infrastructure capital projects amounting to R 3 billion is under construction over multi financial year.

PROJECT NAME	DESCRIPTION	CLIENT	PROJECT BUDGET	NO. OF JOBS CREATED/ANTICIP ATED
•	Upgrade and Additions to Existing School	DOE	R56 748 375	53
Ekucabangeni Secondary School	Replacement School	DOE	R68 883 945	300
Dundee Junior Secondary School	Replacement School	DOE	R58 712 621	108
llembe District Office	New Office Building	DOPW	R52 000 000	45
Research	Repairs and renovation to farm office and village houses.	DARD	R31 968 000	30
UMzimkhulu Service Office	Repairs and Renovations	DARD	31 784 000	41



PUBLIC INFRASTRUCTURE PROJECTS

PROJECT NAME	DESCRIPTION	CLIENT DEPARTMENT	PROJECT BUDGET	NO. OF JOBS CREATED/ANTI CIPATED
Cedara Agricultural Lab	Repairs and Renovations to Hostels	DARD	R30 000 000	30
Phoenix Service Office	Repairs and renovations	DSD	R29 000 000	32
Osizweni Service Centre	Construction of New Service Office	DSD	R31 808 964	23
230 Prince Alfred	Renovation to the Facility	DAC	R41 000 000	37
Nongoma	New Office: RTI	DOT	R48 000 000	41
Enyokeni Precinct	Upgrade and Renovation	DAC	R 149 000 000	133
Umzinyathi & Harry Gwala District Offices	Community Service Offices Plan	COGTA	R49 000 000	43
Ekhombe Hospital	New Staff accommodation and renovation and upgrades to existing	DOH	R71 000 000	65
Mosvold Hospital	Construction of 40 Units Block of Staff Accommodation and Pediatric Unit	DOH	R200 000 000	150
Nkonjeni Hospital	Build a new Neonatal facility & renovate existing	DOH	R89 000 000	80
Catherine Booth Hospital	Phase 1 & 2 Refurbish existing wards, PEADS, Male / Female, New Pharmacy	DOH	R75 000 000	77
Osindisweni Hospital	New Decentralized MDR Unit	DOH	R140 000 000	129
Grey's Hospital	Upgrade and renovation to Nurse's and Doctor's accommodation	DOH	R 50 000 000	55



(SHORT, MEDIUM AND LONG TERM)

INFRASTRUCTURE PROJECTS IN PIPELINE



PROVINCIAL GOVERNMENT & LEGISLATIVE PRECINCT



- Implementing Agent: DPW
- Location: Pietermaritzburg
- Investment Value: R7.3b
- Job Opportunities: 13 140
- Development Status: Planning
- Funding:
 - Application to ISA via BFI facility unsuccessful further engagement with ISA required
 - Application to AFRIEXIM Bank in progress

ITEM	PROGRESS / TARGET
Convert Master Plan to functional concept to facilitate implementation using DPW resources:	 Draft Legislature Concept Complete (Concept presented to STACOV in Feb 2022 and was well received) Archive Concept Commenced: Concept presented to DSAC and legislature in August 2022 and was well received. All Offices target for completion Dec 2022
Develop Financial Model to support engagement with funders	 Development of models has commenced Draft model to be presented in Dec 2022
Statutory Compliance	 Statutory compliance has commenced Anticipated completion March 2023
Enabling Works	 Commence Documentation: Sept 2022 Target phased Constr. start of June 2023 – duration approx. 18 months



CONSTRUCTION OF KZN PROVINCIAL PUBLIC SERVICE TRAINING ACADEMY

Location	Durban
Project Value	Est. R500m
Project Descriptions	 KwaZulu-Natal Provincial Public Service Training Academy (KZN PPSTA) Training and development of the 182 000 public servants that are employed in the fourteen (14) provincial departments in the Province. The proposed new Training Academy Building will consist of: A Training Facility, 11 lecture rooms (accommodating 300+ trainees); Break-away Rooms for smaller training groups; An Auditorium (105 people; 4 Training/ Meeting Boardrooms (accommodating 100+ users); A Library and two Computer Training Rooms seating a 100+ users.
	 Accommodation Facility consisting of 76 bedrooms with all the support functions. Function Hall with seating for more than 500 people to cater for major conference type of events. Parking and facilitation of public transport.
Project Status and documentation available	The design, technical and specification documents was successfully completed and all the relevant Statutory and Regulatory approvals were obtained. Seeking funding for implementation.
Existing partners and commitments	KwaZulu-Natal Office of the Premier Department of Public Works
Job creation	10000 (construction) 1000 (permanent)



INKULULEKO DEVELOPMENT PHASE 2: CWAKA – UMSINGA

Implementing Agent: Department of Public Works

Project Development Stage: Planning Stage

Project Budget: R 513 Million

Committed Facilities:

DEPARTMENTS	FACILITY	COMMENT
Department of Health	Cwaka Clinic	Design
Department of Education	Bhekabantu Model School Early Childhood	Planning
Department of Human Settlements	Construction of Housing Units	Planning
Department of Transport	Area Office	Planning
Department of Sports, Arts and Culture	Cwaka Library	Planning
Department of Social Development	Youth Development Centre Elderly Day Care	Planning

There were delays in finalizing the land issue with Ingonyama Trust, KZN Public Works working together
with the Office of the Premier intervened and resolved the issue of land.

□ Currently the Departments are facilitating the multiple Lease Agreement for the above projects, which is coordinated by Department of Public Works – the targeted date is 30th November 2022.



TELE COMMUNICATION AND DIGITAL ECONOMY

KZN Broadband Connectivity			
Provincial Location	All Districts		
Company Name and Background	KZNEDTEA, KZN broadband connectivity is a project earmarked to provide internet access to all citizens and government facilities.		
Economic Sector	Information, Communication and Technologies "ICT"		
Description of the project and product	This is a project to enable KZN to be a smart connected Province with broadband infrastructure that enables 4IR technologies, bridge the digital divide, create the Digital and Knowledge economy of the future. All ICT technologies will be utilised, fibre, satellite, microwave and Tv whitespace.		
Investment Value ZAR	R2.482b,		
Source of funding	Centralization of Government ICT budgets		
	Infrastructure South Africa		
	Foreign Direct Investment		
Funding Gap	R2.482b,		
Incentive available	N/A		
No. of jobs	10 000 direct and indirect jobs		



TELE COMMUNICATION AND DIGITAL ECONOMY

Program/Project	Update/Comment
KZN Broadband phase 1	Progress will be fast-tracked only when funding by the province is allocated. District and sites allocations have been identified.
SA Connect Phase 2	Nat.Treasury has eventually approved the deviation to appoint BBI and Sentech for the implementation of the Household and Community connectivity component of the SA Connect Phase 2. Approval is inline with KZN Broadband delivery model. DCDT to visit the province to discuss sites for consideration.
USAASA Connectivity	Discussions are underway with USAASA to improve connectivity in Umkhanyakude District. Funding is available for this project and a meeting will be scheduled to discuss and finalise.
EDTEA WIFI sites	All 15 identified POC sites are up and running. Some were affected by the floods, but services have been restored.
Premiers ICT Indaba	Event was postponed due to floods, new date will be determined

Panel of Service Providers to provide technical engineering services has been appointed by EDTEA to assist in site designs and technology deployment



TELE COMMUNICATION AND DIGITAL ECONOMY

KZN Broadband WIFI Connectivity Sites Breakdown

Various technologies will be used including Fibre in affluent areas, Fixed LTE in urban areas and Satellite services in deep rural and mountainous areas.

SDIC (BBI & Sentech) SA Connect Phase 2

ltem	Scope of works	Project Allocation
1	Base Stations	189
2	VSAT	789
3	Fibre Lease (Km)	227
4	Fibre Build (Km)	100
5	Points of Presence (POPs)	5
6	WIFI hotspots - SA Connect	3000

KZN Broadband Phase 1

No.	District Municipality	Residential	Public hotspots
1	eThekwini Metro	70	75
2	uMgungundlovu	50	65
3	Harry Gwala	40	50
4	uGu	50	75
5	iLembe	50	60
6	Zululand	40	75
7	uMkhanyakude	30	50
8	Amajuba	50	50
9	uMzinyathi	40	50
10	uMhlathuze	50	50
11	uThukela	30	50
		500	650

Telcos

WIFI hotspots - Telco Social Obligation (using	
4G spectrum and Digital Dividend Spectrum.	

Tribal centres	3699
Schools	4494
Health Facilities	677
	8870

NB: Overleaf: Planned roll outs for Y1. The province is to submit a list of communities where Wifi hotspots are to be installed. Need to deploy 57 Base Station infrastructure and 237 vsats in mountainous areas in Y1 that would cover 389 093 households



KZN WATER AND AGRI-HUBS INFRASTRUCTURE PROJECTS



WATER CATALYTIC PROJECTS

DWS Mega Strategic Interventions - "SHOW STOPPERS"

Project name	Stage	Budget
Mkhomazi Water Project-	Planning complete 2025	R20b
Stephen Dlamini Dam	Umgeni to implement 2023	R1b
Lower Mkhomazi	Umgeni to Implement 2023	R3b
Cwabeni Dam	Design Stage- 2023	R1b
Raising of Hazelmere Dam Wall	2019	R600m
Goedetrouw/Tugela Emergency	Transfer- 2019	R647m



WATER CATALYTIC PROJECTS

RBIG Funded bulk water supply projects

PROJECT NAME	NAME OF WSA	2021/2022 (R)	2022/2023 (R)	2023/2024 (R)	TOTAL (R)
Greater Bulwer BWS	Harry Gwala DM	0	20,000,000	20,000,000	40,000,000
Greater Mthonjaneni BWS Ph 2	King Catchyaya DM	0	70,000,000	70,000,000	140,000,000
Middledrift BWS	King Cetshwayo DM	10,000,000	60,000,000	90,000,000	150,000,000
Driefontein-Indaka BWS	uThukela DM	6,090,000	0	0	6,090,000
Mandlakazi BWS Phase 5	Zululand DM	110,000,000	140,000,000	215,312,000	465,312,000
Nongoma BWS	Zululand DM	112,531,000	0	0	112,531,000
Maphumulo BWS	iLembe DM				
IUIVISNWATNI BWS	uMgungundlovu DM	550,858,000	545,673,000	569,723,000	
'	uMgungundlovu DM				
Greytown BWS Phase 2	Umzinyathi				
Jozini BWS					



WATER CATALYTIC PROJECTS

WSIG Funded projects

Name of WSA	2021/2022 Allocation (R)	Transferred to WSA (R)	Expenditure by WSA as at 31 July 2021 (R)	% Spent on allocation	Projected % expenditure on allocation
Ugu DM	72,350,000	10,000,000	0	0%	6%
Msunduzi LM	40,000,000	10,000,000	0	0%	6%
uMgungundlovu DM	85,000,000	30,000,000	8,658,978	10%	10%
uThukela DM	80,000,000	25,000,000	10,107,760	13%	14%
uMzinyathi DM	89,000,000	20,000,000	6,463,944	7%	9%
Newcastle LM	40,000,000	5,000,000	2,690,856	7%	10%
Amajuba DM	60,000,000	10,000,000	0	0%	0%
Zululand DM	110,000,000	35,000,000	6,129,063	6%	6%
uMkhanyakude DM	75,000,000	0	Report not received	0%	Cash flows not received
uMhlathuze LM	30,000,000	15,000,000	0	0%	8%
King Cetshwayo DM	70,000,000	15,000,000	0	0%	2%
iLembe DM	55,000,000	15,000,000	0	0%	2%
Harry Gwala DM	90,700,000	35,000,000	4,247,313	5%	10%
TOTAL	897,050,000	225,000,000	38,297,914	4%	6%



AGRI-HUBS

The Agri-Hubs' value chains are summarized below:

1.The Red Meat Hub consisting of the following:

- a. Cattle Abattoir for 350 cattle per day and Deboning Facility
- b. Sheep & Goat Abattoir and Deboning Facility for 750 Sheep/Goat per Day
- c. Pig Abattoir, Deboning and Processing Facility 500 Pigs per Day
- d. Offal facility
- e. Distribution Centre
- f. Administrative Office

3. The Fresh Produce Hub consisting of the following:

- a. Bulk Vegetable Handling & Distribution Facility– 400 tons daily
- b. Vegetable Processing & Distribution Facility –15 tons daily
- c. Banana Handling & Ripening Facility
- d. Administrative Office

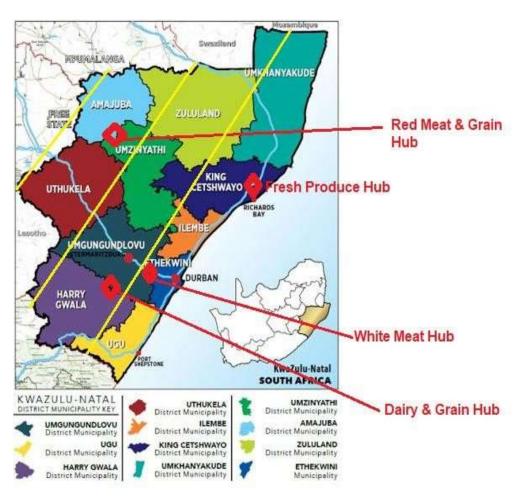
2. The Grain Handling consist of the ff:

- a. Yellow Maize Silos 25 000 tons capacity
- b.White Maize Silos 15 000 tons capacity
- c.Maize Dryer
- d.Soybean Silos 10 000 tons capacity
- e.Dry beans silos Facility 3000 ton facility
- f.Dry bean packaging Facility
- g.Administrative office

- 3. The Dairy Hub consisting of the following:
- a. Raw milk tanks
- b. Long-Life UHT Facility 100 000L/day
- c. Distribution Centre for Long-life UHT Milk
- d. Amaas Factory 100 000L/day
- e. Drinking Yoghurt Factory 10 000L/day
- f. Administrative office



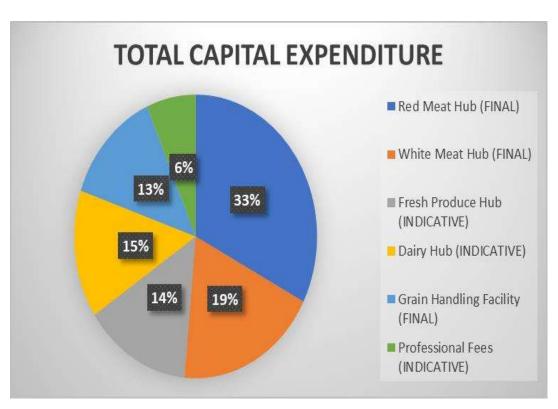
AGRI-HUBS



- Production in coastal districts include, vegetables, banana, pineapples, macadamia nuts, broilers.
- 2. Production in the inland districts include dairy, egg production, broilers, goats & sheep.
- 3. Major production in the western parts of KZN include, maize, cattle beans, sheep, goats soybeans.
- 4. Piggery is found all over the province



AGRI-HUBS: FINANCIAL REQUIREMENTS



Red Meat Hub (FINAL)	R630 163 352
White Meat Hub (FINAL)	R364 672 743
Fresh Produce Hub	
(INDICATIVE)	R274 456 789
Dairy Hub (INDICATIVE)	R281 333 657
Daily Flub (INDICATIVE)	1/201 333 037
Grain Handling Facility	
(FINAL)	R255 320 546
,	
Professional Fees	
(INDICATIVE)	R126 568 360
····/	11.20 000 000
	R1 932 515 447

GROWING KWAZULU-NATAL TOGETHER



CATALYTIC PROJECTS LIST SAMPLES: SOE

(SHORT, MEDIUM AND LONG TERM)



NTINGWE TEA ESTATE

Existing partners and commitments	KZN-DARD and Ithala Finance and Development Corporation (IDFC) Agribusiness Development Agency (ADA) provide strategic management and leadership				
Description of the project and product	Located in Nkandla Ntingwe Tea Estate comprises of 395 hectares of planted tea bushes, tea processing factory has capacity to produce both black and green tea				
Progress	 Tea maintenance is currently underway at Ntingwe with harvesting and processing having started in September 2022 to early months of 2023. Fertilizer application program is nearing completion, with a total of 210 Hectares having been completed to date. Critical equipment and water supply services have been restored to the tea estate to enable both primary and processing activities to continue unhindered. 120 seasonal workers employed since August 2022 for fertilizer application, and general tea maintenance activities on preparation for harvest and processing Filling of critical vacant posts in the workshop is underway for Workshop Mechanic 				
Job Opportunities	160				



NTINGWE TEA ESTATE

Phase-Turn-Around Plan	Required Budget	Budget Allocated	Sales Revenue	Period
 Immediate & Short Term Resuscitation of estate activities Refurbishment & upgrading of estate infrastructure (fields, machinery, & buildings) Improved marketing plan & re-branding 	R60 000 000	R47 025 000	R10 015 934	2019/20 To 2022/23
 Medium Term Market diversification (Access to international markets, retail, & public sector) Attainment of Rainforest Alliance accreditation Addition of the tea packaging line & new warehouse on site 	R36 605 500	R0	R24 475 000*	2023/24 to 2024/25
 Long term Expansion of tea fields & improved processing capabilities (improvement of tea processing machinery & in-filling of gaps) Crop diversification (introduction of high value crops to supplement tea) Implementation of the tea out-grower scheme (nursery establishment) 	R42 270 000	R0	R31 000 000*	2025/26 to 2026/27
TOTAL	R138 875 500	R47 025 000	R65 490 934	



AUTOMOTIVE SUPPLIER PARK - APPROACH

Phase 1 - DLH

- To provide 40 90 Ha of developable industrial land at the old Durban International Airport site for automotive manufacturing supply chain operations.
- To jointly work with KZN EDTEA, eThekwini Municipality, Transnet and TSAM to deliver the project.
- Specific Objectives Phase 1: Pre Feasibility Study (Underway to be completed end February 2022 with preliminary findings being presented end Jan 2022)

Phase 2 - Illovo

- Illovo Development 440 ha
- Phases 1A to 1D



KEY OBJECTIVES – DURBAN LOGISTICS HUB



- To provide 40 90 Ha of developable industrial land at the old Durban International Airport site for automotive manufacturing supply chain operations.
- To jointly work with KZN EDTEA, eThekwini
 Municipality, Transnet and TSAM to deliver the project.
- 3. MoU between Transnet and DTPC signed June 2021.
- 4. Service Provider appointed to prepare Pre-Feasibility Report.
- A infrastructure needs analysis and conceptual designs are in progress by the appointed Engineering Consultants.



KEY OBJECTIVES – DURBAN LOGISTICS HUB



Pre-Feasibility Activities:

- 1. Undertake a land audit to establish constraints and opportunities.
- 2. Assess current capacity and configuration of bulk infrastructure.
- Propose a Site Development Plan based on findings of site assessment.
- Identify required environmental and rezoning requirements to develop the site.
- 5. Finalise commercial and development proposal.
- 6. Submit a **costed implementation plan** for approval February 2022.



KEY OBJECTIVES – ASP ILLOVO



Automotive Supplier Park - Durban Logistics Hub

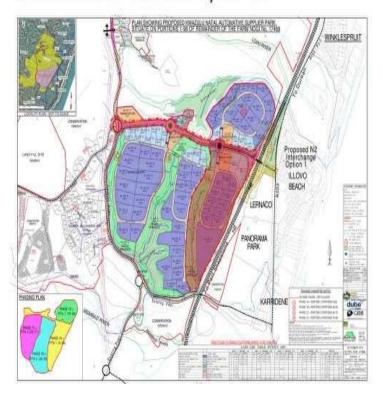
The ASP Illovo Feasibility project kicked off in 2018 with the main objectives to:

- Support new investment in automotive industry;
- 2. Enhance localization, production and supplier capabilities;
- 3. Support Toyota SA Motors (only Original Equipment Manufacturers (OEM) in KZN);
- 4. Attract other OEMs and advance the OEMs growth trajectory;
- Grow the automotive industry in eThekwini, KZN and RSA and unlock investment;
- 6. Provide sustainable jobs



KEY DELIVERABLES – ASP ILLOVO

AUTOMOTIVE SUPPLIER PARK Layout Plan



- 1. The key deliverables of the project is to achieve rezoning of the Township Establishment Area (TEA) which is 440 ha from Agricultural Land-use to Industrial Land-uses with associated land-rights required by end-user tenants for Toyota & other OEMs and establishing fully serviced platforms.
- Key deliverables for re-zoning to be achieved include proof of environmental sustainability, technical feasibility, social acceptance, stakeholder consent and financial viability.
- Key deliverables for construction implementation include business case / funding support for the Phase 1A platform ,bulk & internal services and road network upgrades and construction.



PROGESS UPDATE – ASP ILLOVO

- MoU between Dube Trade Port Corporation, Toyota Tsusho Africa and Toyota South Africa Motors and eThekwini has been signed;
- Release from Act 70 of 70 Achieved;
- Letters of support for the bulk infrastructure received from EThekwini for water ,sanitation and electrical departments:;
- Letters of support for the project received from Department of Transport and eThekwini Transport Authority;
- Additional Environmental Specialist studies are 100% complete;
- Feasibility Study project is 75% complete;
- Professional fee funding secured for the implementation of Phase 1 A;
- Services level agreements with eThekwini at final update / approval stage;
- EIA could not be concluded, due to comments from Interested and Affected Parties (IAP) which
 required additional specialist studies and Sanral's N2 interchange challenges;
- DTPC and the appointed professional team is currently revising the Project timelines and the impact of ASP-DLH on this project:



PROJECT DESCRIPTION	PROJECT ATTRIB	UTES	CONSTRUCTION & ANTICIPATED OPERATIONALISATION				
1. AUTOMOTIVE SUPPLIER PARK – ILLOVO	Location: ASP, Illov Jobs per phase:	70	Phase 1A	Start of Construction 2024	End of Construction 2026	Construction Period 2 Years	Sites Trading by
Aimed at accommodating component suppliers and servicing multiple Original Equipment Manufacturers (OEMs) from a centralised location.	over a 30 year Value: Phase 1 A Bul Phase 1AA – I	Permanent: 4600 Temporary/Construction: 3500 Permanent: 3000 Temporary/Construction: 5000 ational jobs (Permanent and Indirect) r period k & Internal- R760mil N2 Interchange – R560mil R102 Link – R400mil	Phase 1D Phase 1B Phase 1C	2026 2030 2036	2029 2035 2041	3 Years 5 Years 5 Years	2029 2035 2041
	Phase 1 D BulPhase 1 B Bul	k & Internal- R1Bn k & Internal- R610mil k & Internal- R680mil					



PROJECT DESCRIPTION	PROJECT ATTRIBUTES	CONSTRUCTION & ANTICIPATED OPERATIONALISATION		
Project Milestones Achieved:	Next Project Milestones: EIA approval SPLUMA approval Bulk infrastructure provisioning Investor commitments from Tier 1 and Tier 2 companies	Challenges: Funding for interchange Finalise SPLUMA approval Localisation	Mitigation: SLA to be signed with eThekwini – March 2020 Joint funding approach eThekwini, DTPC, SANRAL Localisation framework	
2. Automotive Supplier Park- Phase 1A (Durban Logistics Hub) Aimed at accommodating component suppliers and servicing multiple Original Equipment Manufacturers (OEMs) from a centralised location.	Location: Old Durban International Airport Jobs: TBC Value: R150-R170 million (subject to final Pre Feasibility outcomes)	TBC - subject to final Pre feasibility Assessment outcomes – Jan 2022	Target: Q3 2023 Detailed delivery programme subject to final pre feasibility assessment	
Project Milestone Achieved:	Next Project Milestones: Finalisation of Pre Feasibility assessment Sign off of final agreement between DTPC and Transnet. 	Challenges: Environmental sensitive areas onsite which may require environmental authorisations. Existing land uses which may delay commencement of proposed development i.e. subsistence farmers	Mitigation: O Phased out approach of the overall developable area of the development.	



CHALLENGES – ASP ILLOVO

CHALLENGES	SUPPORT
EIA approvals and the Spluma: timelines.	DTPC requires support to implement offset interventions prior to occurrence of negative impacts on the catchment per phase vs a more stringent upfront interventions for the entire development approach as proposed by EPCPD.
	DTPC requires support for approvals to be accelerated for Environmental authorisations by DEA and Spluma approval by EThekwini Municipality.
Project Funding application.	Support for funding application to Large Infrastructure Funding by National Treasury.
eThekwini and Provincial Transport infrastructure investment initiatives to be finalised	eThekwini and Transport authorities to commit funding and expedite bulk infrastructure provision (including roads upgrades).
Community related issues including Land claims and local community participation	EDTEA has been engaging the local Traditional Councils and the matter is ongoing but needs resolution.
Sanral N2 Interchange	Support for Sanral to prioritise the construction of N2 interchange.



INDUSTRIAL DEVELOPMENT

	Intervention:	Dube TradePort Special Economic Zone						
Projects	Description	Activities	District/ Spatial location	Budget	Outcomes (Jobs)	Implementi ng Agent	Stakeholders/P artnerships	Milestones/ Operationalisation
	TradeZone 1 - 26 hectare manufacturing and specialist logistics zone	 8 SMME's operational and accommodated in Mini-factories and TradeHouse. Ongoing marketing of available facilities. 	eThekwini Municipality	R682 million (2010 – 2021)	Total jobs to date: 3 832	Dube TradePort	NA	2010-2021 Fully Operational. R2 billion private sector investment secured to date. 38 Operational companies.
		Final site under construction ERF 650 - 9 000 sam manufacturing facility leased to Future life for R57 million food processing investment.		R139 million	Jobs: Construction: 220 Operations: 34			ERF650: Construction: Nov 2021 – April 2023 Operational set-up: Dec 2022 – April 2023. Operational: May 2023
	TradeZone 2 - 40 hectare manufacturing and specialist logistics	Synergy Blenders R108	eThekwini Municipality	s and bulk infrastruct ure: R571 million (Project	Target jobs: 2022/2023 Permanent 600 Construction 1 225 Total target jobs: 2021- 2025 Permanent: 3 020 Construction: 5 625	Dube TradePort	NA	TradeZone 2: Construction complete. Operational – July 2022 Investors: Synergy Blenders: Construction – August 2022 Operational – May 2023 LM Diapers: Construction July 2022 Operations: Dec 2022



Stimulate Economic Growth

	Intervention:	Intervention: Dube TradePort Special Economic Zone							
Projects	Description	Activities	District/Spatial location	Budget	Outcomes (Jobs)	Implementing Agent	Stakeholders/ Partnerships	Milestones/Operationalisa tion	
Short Term	AgriZone 1 -	4 x Operational companies; Production and packing. (Rescue)	Municipality	2010 - 2020 Bulk earthworks and bulk infrastructure construction: R480 million	Total jobs to date: Permanent: 350	Dube TradePort	NA	2010 – 2022: Fully operational 64 hectare zone	
		1 x Final site Block B to be developed		Block B – Call for Proposals Process (CFP) – Project financed by investor	Jobs: TBC on final approved proposal			Block B: CFP closed and to be concluded – July 2022 Lease finalisation and site handover- Oct 2022 Construction: Nov 2022 – Dec 2023 Operational: Jan 2024	





	Intervention:	Dube TradePo	ort Spec	ial Econo	mic Zo	ne		
Projects	Description	Activities	District/Spati al location	Budget	Outcomes (Jobs)	Implementin g Agent	Stakeholders /Partnerships	Milestones/Operati onalisation
	production	Investment focus will be on medium technology horticulture, aquaculture, processing and renewable energy on 15 to 20 year leases.		Bulk earthworks and bulk infrastructure Construction: R226 million	Target Jobs: Constructio n: 230 Permanent: TBC	Dube TradePort	NA	In construction (25% complete). Operational - December 2023
Medium Term	Dube City - 12 hectare - Mixed use commercial zone to support office and hospitality investments supporting 120 000 sqm of bulk	Block D - Dube TradePort developed 13 600m² commercial development incorporating Innovation Hub	eThekwini Municipality	R239 million	Block D: Target Jobs: Permanent: 544 Constructio n: 250	Dube TradePort	NA	Dube City and 29 Degrees South- Fully operational. Block D: Construction: October 2022 – Feb 2024 Operational: March 2024



STIMULATE ECONOMIC GROWTH

	Intervention:	Dube Trade	Port S	pecial Eco	nomic Zor	ne		
Projects	Description	Activities	District/Sp atial location		Outcomes (Jobs)	Implemen ting Agent		Milestones/ Operationalisati on
Long Term	TradeZone 3 - 56.4 hectares - Mixed use and light industrial development	TradeZone 3 is in project design and preparation phase. EIA – Approved SPLUMA – Underway to be finalised Sep 2022 Project will move into implementation following SPLUMA approval.	Municipali ty	Bulk earthworks and bulk infrastructure Construction: R112 million	Target Jobs: Construction: 440 Permanent: TBC	Dube TradePort	NA	Detailed designand procurement: July 2022 – June 2023 Construction: July 2023 – May 2025 Operational: June 2025













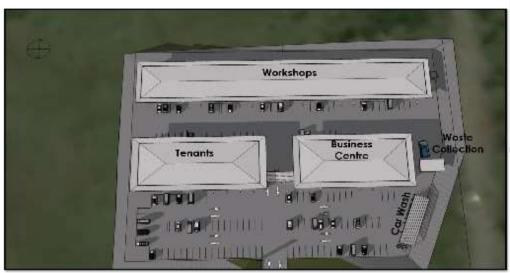
	Intervention:	Auto Supplier Park	(ASP)					
Projects	Description	Activities	District/Spat al location	i Budget	Outcomes (Jobs)	Implementing Agent	Stakeholders/P artnerships	Milestones/Operationalisatio n
Medium Term	Logistics Hub) 90 hectares - Manufacturing, light industrial, and logistics park to accommodate Automotive Tier 1 and Tier 2 suppliers R2.5 billion private sector investment targeted.	Feasibility Assessment, detailed design and final commercial agreement to be concluded by Dec 2022 Procurement and appointment of contractor Jan 2023 – June 2023	Municipality	R170 million Funding budgeted in DTPC MTEF	Target Jobs: Construction: 170 Permanent: TBC	Dube TradePort		July 2022 – June 2023 Detailed design, commercial closure, EIA, SPLUMA, Construction procurement: July 2023 – July 2024 - Construction Site handovers to investors: Dec 2023 – July 2024 Operational: July 2024
Long Term	Industrial, manufacturing and logistics development. 300 hectares in 4	construction start in 2024:		N2 Interchange R760 million Internal and	Target Jobs: Phase 1 – Construction 3500 Permanent 2000 Phase 2 – Construction 3 500 Permanent 4 600. Phase 3 – Construction 3 300; Permanent 2 000 Phase 4 – Construction 5 000; Permanent 3 000	Dube TradePort	TBC	2016 – 2022: Land acquired, Feasibility completed. EIA, WULA and SPLUMA applications underway. Interchange design and location confirmed. Construction and operations Phase 1 - Construction 2024 Operational 2026 Phase 2 -Construction 2026 Operational 2029 Phase3 -Construction 2030 Operational 2035 Phase 4 -Construction 2036 Operational 2041

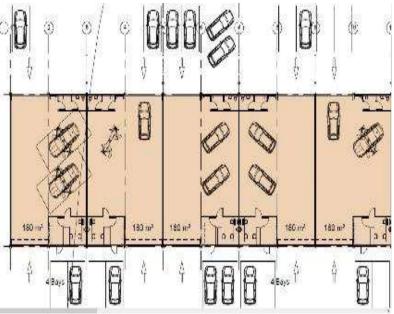


	Intervention:	AUTO SERVICE HUI	BS (GOV	ERNME	NT GARA	AGES) – Ede	endale Auto	o-Service Hub
Projects	Description	Activities	District/ Spatial location	Budget	Outcome s (Jobs)	Implementing Agent	Stakeholders/ Partnerships	Milestones/Operationalisation
Short Term	Program designed to assist township & rural auto service providers through creating a platform/infrastr ucture to obtain skills, share resources, including tools and equipment(spra y booth, chassis, hoist) & get the necessary accreditations required to do all types of auto services. Pilot areas identified were Edendale; uMhlathuze & Madadeni/New castle Location: Rem of Erf 856 Pietermaritzburg (Skhumbuzo Ngwenya Road and Driftside Road	conclude fees & rates with the municipality. 5. Conclude a lease agreement between the LM & IDFC 6. Conclude Funding Agreement between EDTEA & IDFC. 7. Identification of accredited training institution & recruitment of beneficiaries.	uMgung undlovu, Msunduz i	R35M (Construction & Professional fees) R10 million Budget ed in the 2022/23 financial year				Project Conceptualization; Feasibility Study and business plans complete MoU between EDTEA & IDFC signed. Funds (tranches) transferred from EDTEA to the IDFC. Site secured from the Municipality & Lease: Agreement between the Municipality & IDFC signed Accredited Training Institution identified. Training funds confirmed & received from the Services SETA. Database of accredited technicians/mechanics obtained from South African Technicians Association (SATA). Draft Pilot Program to utilize technicians from township & rural areas within the transversal (Wesbank) contract developed by EDTEA & DOT. Appointment of a Multi-Disciplinary Team in the Built Environment: (Consultant: 2MC Consulting Engineers) completed by January 2022 Multi-disciplinary (Civil; Structural; Mechanical; Electrical Engineers; Quantity Surveyor; Architect) appointed by the IDFC.











PORTS

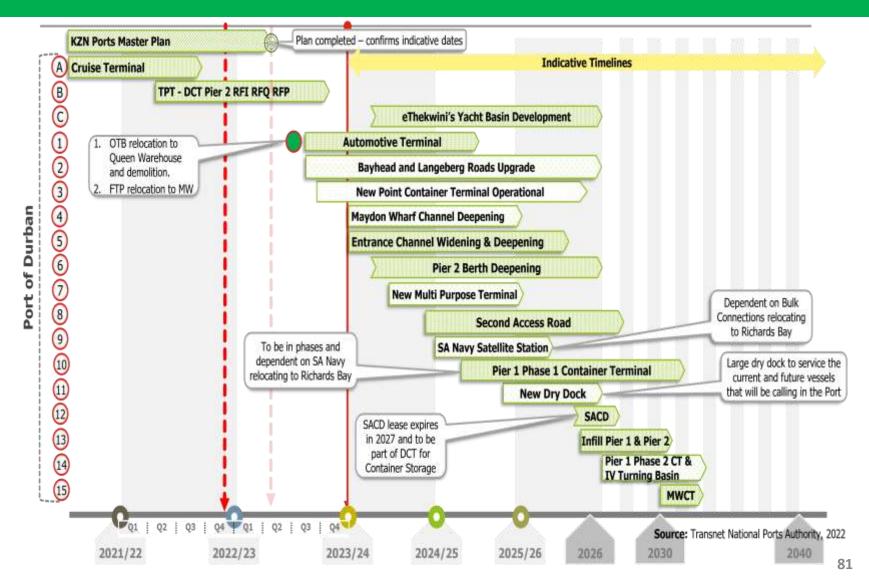


PORT OF DURBAN MASTER PLAN

Master Plar project	Initiatives Overview: A. New Cruise Terminal, B. TPT – DCT Pier 2 PSP and C. eThekwini's Yacht Basin Development – which entails Progress: ZNLH Request for Information (RFI's) Bayhead Ship Repair Facilities in MultiPurpose Terminal (DBN) Advertising 23-Sep-22 (23-Sep-22) Closing date 23-Nov-22 (23-Nov-22) Advertise RFP Apr-23 Apr-23 Progress: Initiatives Overview: A. New Cruise Terminal, B. TPT – DCT Pier 2 PSP and C. eThekwini's Yacht Basin Development – which entails Feasibility study Business Case approved by TNPA CAPIC DBSA funding application at advanced stage Finalising documentation to commence with procurement process of the procurement proces			
Investment			R131 billion	
Advertising Closing date Advertise RFP Close RFP KZNLI Request	Bayhead MultiPurpos Terminal (DB 23-Sep- 23-Nov- Apr- Jul-	Ship Repair Facilities in BN) Bayhead (DBN) -22 23-Sep-22 -22 23-Nov-22 -23 Apr-23 -23 Jul-23	 DBSA funding application at advanced stage Finalising documentation to commence with procurement process High level feasibility scope: Detailed design Construction Drawings Works Information Procurement Plan Environmental Approval including relevant permits and licences Project Execution Plan Operational Readiness Plan 	
(RPI's	ng Te	erminal (DBN) Nov-22	Feasibility phase is forecasted to be concluded by March 2024	
			490 787)



PORT OF DURBAN MASTER PLAN – ROADMAP





PORT OF RICHARDS BAY MASTER PLAN

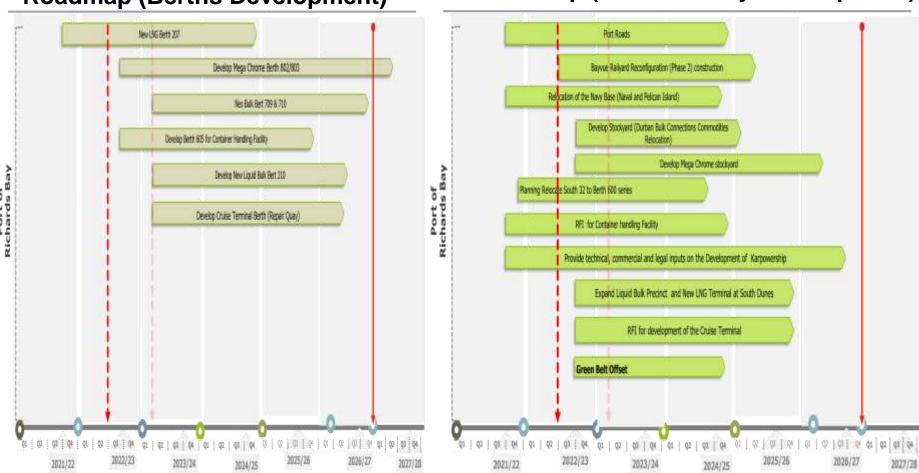
Master Plan and Description of the project	from the SA Naval a	ne Port of Durl Navy base is t	Bay is to handle can and handle co be relocated ands in the Por	e Liquefic I from Sa	ed Natural lisbury Isla	Gas (LNG and in Dur). ban to
Investment	R26 billion						
Progress		Container Handling Facility (RB)	South Dunes Liquid Bulk Sites (RB)		LGN Terminal	Bunkering	Dry Bulk
	Advertising	Nov-22	Nov-22		(RB)	Terminal (RB)	Terminal (RB)
	Closing date	Jan-23	Jan-23		\ /	\ 1	` '
				Advertising	Nov-22	13-Sep-22	Nov-22
	Advertise RFP Close RFP	May-23 Aug-23	Mar-23 Jul-23	Closing date	Mar-23	13-Dec-22	Mar-23
		est for Information			l Request for		
	'		,		•	. ,	,
Job Opportunities	82 951						



PORT OF RICHARDS BAY MASTER PLAN - ROADMAP

Roadmap (Berths Development)

Roadmap (Back of Quay Development)





Stimulate Economic Growth

Intervention:	AUTO SERVICE HUBS (GOVERNMENT (GARAGES)				
Description	Activities	District/ Spatial location	Budget	Outcomes (Jobs)	Implementing Agent	Stakeholders/ Partnerships	Milestones/ Operationalisat on
fencing) and related applications	in the Built environment (23/03/2022) 2. Final design document (01/10/2022). 3. Procurement of Contract October 2022- 31 Januar 2023 4. Award of Contract- 01/02/2023 5. Site hand-over &	rts u; uMsunduzi	(Construction & professional	during		EDTEA, PT; IDFC; DOT; Public Works; uMsunduzi LM; SATA	Construction commencement t 1 March 2023
training of Beneficiaries	institution to do diesel mechanic(15/07/22). 2. Train 24 beneficiaries (12 motor mechanics & 12 diesel mechanics (01/09/ 3. Identification and training	u; uMsunduzi (22) g of	& tools procurement)	trained to operationalise the	EDTEA	SETAs	Beneficiaries identified and trained by 30 June 2023
	of the Auto Service Hub(15/12/24). Procure & install equipme & tools to be utilised by the beneficiaries.	u; uMsunduzi ent ne	(Construction)		IDFC		Construction completion date 15 December 2024
C (C S Find C F C S	Preliminary work commencement Finalisation of designs; site establishment; encing) and elated applications dentification and raining of deneficiaries	Preliminary work commencement Finalisation of Besigns; site establishment; encing) and elated applications Denotification and raining of Beneficiaries Prospical Construction of a 1-top shop Auto ervice Hub. Prospical Compete the construction of a 1-top shop Auto ervice Hub. Prospical Compete the peneficiaries 1. Appointment of Multi-disciplinary team of Experiment of Exper	Prescription Activities District/ Spatial location Preliminary work Commencement Finalisation of designs; site Stablishment; encing) and elated applications District/ Spatial location UMgungundlov U; UMsunduzi Undividual Undividu	District/ Spatial location Preliminary work Commencement Finalisation of designs; site establishment; encling and elated applications District/ Spatial location Appointment of Multidisciplinary team of Experts in the Built environment (23/03/2022) 2. Final design document (01/10/2022). 3. Procurement of Contractor-October 2022-31 January 2023 4. Award of Contract-01/02/2023 5. Site hand-over & establishment (01/03/2023) Density of the Auto Service Hub (15/12/24). Density of the Auto Service Hub (15/12/24). Procure & install equipment & tools to be utilised by the beneficiaries & operationalize the Hub District/ Spatial location Wagungundlov U; UMsunduzi ov U; UMsundu	District/ Spatial location Treliminary work commencement Finalisation of lesigns; site stablishment; encing) and elated applications District/ Spatial location 1. Appointment of Multi- disciplinary team of Experts in the Built environment (23/03/2022) 2. Final design document (01/10/2022). 3. Procurement of Contractor- October 2022-31 January 2023 4. Award of Contract- 01/02/2023 5. Site hand-over & establishment (01/03/2023) dentification and training of teneficiaries Physical construction of a 1- top shop Auto ervice Hub. 1. Complete the construction of the Auto Service Hub (15/12/24). 2. Procure & install equipment & to be ereated during construction. 1. Complete the construction of a 1- top shop Auto ervice Hub. 2. Procure & install equipment & to be utilised by the beneficiaries & operationalize the Hub District/ Spatial location UMgungundlov ICOnstruction & to be created during construction of a 1- top shop Auto ervice Hub. 2. Procure & install equipment & to be utilised by the beneficiaries & operationalize the Hub	Prescription Activities Activities Budget Outcomes (Jobs) Implementing Agent Agent Outcomes (Jobs) Implementing Agent Agent Agent Outcomes (Jobs) Implementing Agent Agent Agent Agent Appointment of Multi- disciplinary team of Experts in the Built environment (23/303/2022) 223/303/2022) Procurement of Contractor- October 2022-31 January 2023 Award of Contract- 01/02/2023 Siste hand-over & establishment (01/03/2023) Dentification and raining of interefficiaries Appointment of accredited institution to do diesel mechanics (12 motor mechanics & 12 diesel mechanics (01/09/22) Identification and raining of beneficiaries - 30/06/2023 Physical construction of a 1- Tonstruction	Description

Reprioritisation of budget due to other pressing urgent needs.



Interve ntion: Richards Bay IDZ

Projects	Description	Activities	District/ Spatial location	Budget	Outcomes (Jobs)	Implementin g Agent	Stakeholders/ Partnerships	Milestones/Operationalisation
Metals (Pty) Ltd	Titanium Dioxide Plant	 Phase1 launch EIA for Phase 2 and 3 Rail requirements Financial close 	KCDM		507 Jobs construction created and 23 Permanent Jobs. Phase 2 &3 to create 800 construction jobs and 550 permanent jobs		dtic Edtea	 Phase 1 complete; operations to commence in July 2022 Phase 2 and 3 to commence construction in March 2023
	Edible Oil Refinery	 Civil works at 90% and mechanical/electrical works and tank farms in progress 12i incentive approved Oil pipeline wayleave approved 10 Interns permanently employed 	KCDM	R 1,3 billion	453 construction jobs created an estimation of another 500 construction jobs to completion	RBIDZ	dtic Edtea	Commissioning and production in July 2023 with 202 Permanent Jobs
	Substation: Phase 1A	 Detail designs of sub-station completed 	KCDM	R 112 Million	Adequate power supply for investors		dtic Edtea	Construction tender advertised for sub-station, closing on 4th July 2022 Completion by May 2023
r // -	Paint Manufactur er	 Contractor for design and construction appointed in April 2022 Detail designs at 90% 	KCDM	R 141 million	Estimated 50 constructions and 50 operational jobs		dtic Edtea	Construction to commence in August 2022 after construction permit received Expected Duration of construction is 12 months
EMV Nanomaterial (Pty) Ltd	Nano Precipitated Calcium Carbonate	 Expedite EIA Application to EDTEA Board (Chair) Expedite Air Emissions License Application- Management Financial close (IDC)- Management Submit Top Structure Application – Management Approval of Top structure Fund – Ms Mangole/ Chair Building plans approval- Management Procurement/Tender – Management 	KCDM	R 368 million	150 construction jobs and 42 operational jobs	RBIDZ	dtic Edtea	Operational by 2023



Interventio

n: Richards Bay IDZ

Projects	Description	Activities	District/ Spatial location	Budget	Outcom es (Jobs)	Implement ing Agent	Stakeholders/P artnerships	Milestones/Operation alisation
Long Term HIA (trading as Nqanawe Holdings)	Tractor Assembly Plant	 Building Plan Approval – July 2022 Financial Close – August 2022 Procurement – October 2022 Construction – January 2023 Phase 1 Operational - October 2023 		(Phase 1) Total Project Value is R800	200 constru ction jobs and 130 operati onal jobs		dtic IDC	Board Approval – May 2022 Detailed Design – June 2022
KZN DARD Agri- hub	Fresh Produce Agri-hub	 Geotech studies – July 2022 Strategic Partner procurement process – July 2022 Top structure application – August 2022 Building Plans Approval - September 2022 Financial Close – November 2022 Procurement – November 2022 Construction – February 2023 Operational – May 2024 	_	R 176 million	TBC		KZN DARD Afreximbank dtic	 Site to be confirmed formally by KZN DARD Proposal to relocate the project to Phase 1A accepted by stakeholders

Challenges

- Section 34 Ministerial Determination for the 3 GW Eskom project
- Environmental lobbyist groups delaying energy projects
- Access to funding for investors
- Access to critical infrastructure funds
- Rail line to site
- Potable water to site
- Community uprising disturbing construction and operational projects
 - Global supply chain constraints



Intervention: RICHARDS BAY INDUSTRIAL DEVELOPMENT ZONE (SOC) Ltd. - OIL AND GAS

	11.				1			
Projects	Descriptio n	Activities	District/Spati al location	Budget	Outcome s (Jobs)	Implement ing Agent	Stakeholder s/Partnershi ps	Milestones/Operationalisation
Long Term Mabasa Energy and Fuels	Gas to Power Plant – 750 MW	 Recognition agreement has been signed with RBIDZ Gas partner has been secured Project facilitation plan approved Met with MJB Dubai based partner that manufactures gas turbine. MJB confirmed the availability of turbines for the project 	KCDM	R10,9 Billion	300 construction jobs 150 operational jobs	RBIDZ		Finalisation of lease agreement with RBIDZ Appointment of Consultants (Engineering & Environmental- July 2022 Commence Environmental Impact Assessment – August 2022 Commence soil testing and site surveys- August 2022 Commence surveys of available network points – August 2022 IPP office bid window opening – December 2022 Preferred bidder announcement – April 2023 500 MW simple cycle – October 2024 750 MW combined cycle – October 2025
RBGP2 (Pty) Ltd	Gas to Power Plant – 400 MW	 IPP office bid window opening – December 2022 Preferred bidder announcement – April 2023 500 MW simple cycle – October 2024 750 MW combined cycle – October 2025 	KCDM	R15 Billion	 260 constr uctio n jobs 70 perm anent jobs 	RBIDZ	•	AEL received for the 400 MW plant EIA is in place Financial Close reached RBGP2 submitted a qualifying bid for the RMIPPP in December 2020
Saudi Aramco	Greenfield Oil Refinery and Petroche micals Complex	 Define the pillars of the petrochemicals complex and including the identification of key stakeholders – March 2022 Prepare for a Workshop to be held to scope the petrochemicals complex including LNG opportunities offered by the Energy Transition in both countries- May/June 2022 Revision of the MOU to incorporate new opportunities and the RBIDZ- July 2022 	KCDM	R164 Billion		RBIDZ	DMRE CEF OTP EDTEA	Saudi Aramco committed to a \$10 billion investment Site identified in Richards Bay Positive pre-feasibility study concluded Saudi Aramco committed to bringing in their subsidiary, Saudi Basic Industries Corporation (SABIC Revision of the MOU to incorporate new opportunities and the RBIDZ-



	Intervention:	CLOTHING AND TEXTILE SPECIAL ECON	IOMIC ZONE					
Projects	Description	Activities	District/S E patial location	Budgel	Outcomes (Jobs)	Implementin g Agent	Stakeholders/Pa rtnerships	Milestones/Operationalisation
Short Term	1Updating of the business case to be resubmitted to DTIC	 Developing a new financial model Developing an institutional Model to fit equal equity split between National, Provincial and National Government Present the updated business case to DTIC 	uThukela F	R600k	The SEZ will have world class infrastructure	Trade and Investment KZN (TIKZN)	TIKZN, EDTEA,DTIC, Alfred Duma Municipality, uThukela District Municipality, Ithala, DTPC	The Clothing and Textill Corridor Approach ("The Textill Belt") has been adopted be the KZN provincial government EDTEA nominated DTPC as the preferred operator for the SE (license extension) Project Steering committee
	Investment Recruitment Process	 Investment Attraction initiatives driven by TIKZN. Committed investment of CMT Global (R350m and 1500 jobs). Interest from Presitex Enterprises (Currently employs 2000 workers in Lesotho. Project value and jobs in SA to be conformed). Additional investors are engaged for locating at the SEZ. Part of the SEZ designation requires investors commitment which TIKZN is championing 		1100k	New investors to take occupation at the SEZ	TIKZN		that includes: Ithala Properties Dube TradePort, EDTEA, DTIC TIKZN and uThukela Economic Development Agency ha been established. Three-way equity split for the ownership of the SEZ – Nationa DTIC 33.3%; Province 33.3% and Municipality 33.3% has been confirmed Revised application to the DTIC by 31 August 2022 Renovation of 5000 sqm of
Medium Term	Phase 1: C&T SEZ Renovation of existing factories within eZakheni industrial estate	Phase 1- Renovation of factories at eZakheni Industrial Estate and fence them Obtain budget for renovation of the industrial estate and establish a PMU Attracting investments within the upgraded industrial estate and establishing Clothing and Textile value proposition and critical mass.			Improved industrial estate infrastructure to host investors	TIKZN		existing space identified for renovation- precise costing and size by end of July 2022

- Not having a fully resourced PMU to run the day to day SEZ activities
- Financial constraints
- The bureaucratic SEZ approval process within the DTIC
- Limited SEZ benefits and incentives. (12i Incentive suspended; 12r incentive (15% corporate tax rate) ends 2031; SEZ fund not funding bulk infrastructure and will only consider top structure funding. Infrastructure funding needs to be three way split between local, provincial and national government)



	Intervention:	BIOMASS FACTORY						
Projects	Description	Activities	District/Spati al location	Budget	Outcomes (Jobs)	Implementin g Agent	Stakeholders/ Partnerships	Milestones/ Operationalisation
Short Term	of a biomass factory in order to produce the following products: Crude Wood Vinegar – 350 000 litres per month. Market secured for 4million litres	refurbishments of the factory to house the R45m Pyrolysis investment. The following was refurbished: 1. Construction of concrete slab 2. Refurbishment of borehole 3. Electrical connection	Nkosazana Zuma Municipality/ Donnybrook	investment- R45m. Property- R7m	Total jobs =203	Harry Gwala Developme nt Agency EDTEA	 EDTEA Harry Gwala District Municipalit y Dr Nkosazana Dlamini Zuma Municipalit y Harry Gwala Developm ent Agency Phambili Energy (private investor) 	August production starts 8hrs per day 2nd week of August production ramp up 16hrs per day

- 2. Leadership stability at the Harry Gwala Development Agency

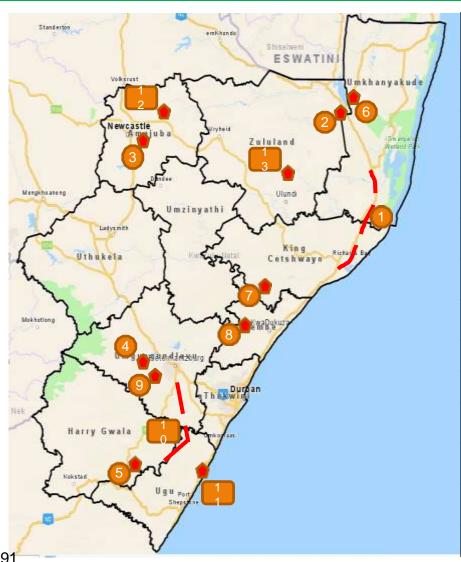


ELECTRICITY





DX STRENGTHENING PROJECTS KZN

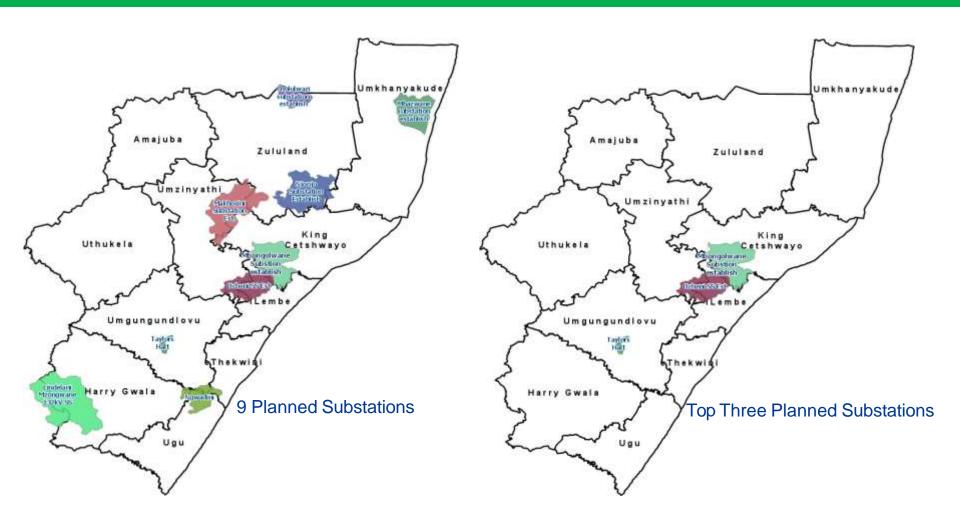


#	Project Name	Expected year based on the current Plan
1	Impala Mtubatuba 2 nd 132kV Line Establish @ R308 546 249	2026
2	Candover 132kV Transformer Establish @ R76 680 374	2022
3	Matsheketsheni 132kV Substation Establish @ R100 908 684	2024
4	Elandskop Substation 2 nd 132/88kV Transformer Establish @ R39 892 631	2022
5	Umzali Substation 2 nd 132/22kV Transformer Establish @ R38 728 757	2022
6	Makhathini Substation 2 nd 132/22kV Transformer Establish - Complete	2021
7	Mbongolwane 132kV Substation Establish @ R144 943 460	2025
8	Ocheni 132kV Substation Establish @ R103 877 899	2025
9	Taylors Halt 132kV Substation Establish @ R82 907 046	2025
10	Ariadne - Kenterton 132kV Line Establish @ R27 898 969	2028
11	Hibiscus Switching Station Establishment @ R29 432 123	2025
12	Klipspruit Substation Transformer Upgrade @ R19 194 144	2024
13	Nyokeni Capacitor Bank @15 394 035	2026 91





TOP THREE ELECTRIFICATION PLANNED SUBSTATIONS

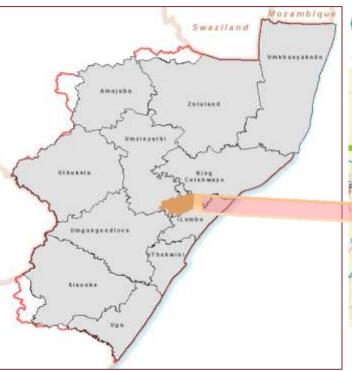






PRIORITY RANKING 1: OCHENI SUBSTATION

Substation Name889	Existing Elec Conns Component	Estimated Elec Backlog	Total Elec Conns within SS Boundary	Electrification Ratio
Ocheni 132/22kV 20MVA Substation Establish	20816	889	21705	135.66%



Completed connections

Additional connections



Total project cost at Concept Stage – R103 877 899 Expected Completion Date – 31 March 2025

No. of Electrification projects completed within SS boundary – 26 Total no. of households connected - 20816





PRIORITY RANKING 2: TAYLORS HALT SUBSTATION

Substation Name889	Existing Elec Conns Component	Estimated Elec Backlog	Total Elec Conns within SS Boundary	Electrification Ratio
Taylors Halt 132/22kV 40MVA Substation Establish	9544	6732	16276	101.73%



Completed connections

Additional connections



Total project cost at Concept Stage – R82 907 046 Expected Completion Date – 31 March 2025

No. of Electrification projects completed within SS boundary – 8 Total no. of households connected - 9544





PRIORITY RANKING 3: MBONGOLWANE SUBSTATION

Substation Name889	Existing Elec Conns Component	Estimated Elec Backlog	Total Elec Conns within SS Boundary	Electrification Ratio
Mbongolwane 132/22kV 20MVA Substation Establish	15026	1176	16276	102.34%



Completed connections

Additional connections



Total project cost at Concept Stage – R144 943 460 Expected Completion Date – 31 March 2025

No. of Electrification projects completed within SS boundary – 17 Total no. of households connected - 15026



CATALYTIC PROJECTS LIST SAMPLES: PRIVATE SECTOR

(SHORT, MEDIUM AND LONG TERM)



WHISPERS-PROJECT DESCRIPTION

PROJECT DESCRIPTION	PROJECT ATTRIBUTES	CONSTRUCTION	ANTICIPATED OPERATIONALISATION
WHISPERS DEVELOPMENT:	Location: Border of	Anticipated completion	Phase 5 to 7:
Development of a mixed use	uMsunduzi and	dates: Phase 1 to 2:	Construction and
commercial, industrial and	uMshwathi	2021/23	operations
residential estate in	Municipalities	Phase 3 to 5: 2023/25	
Pietermaritzburg.		Phase 5 to 7: 2025/29	
	Investment: R15 billion		
	Jobs: 5 000		





IMPACT

Provide human settlement solution to people living in informal settlements. In addition, it will unlock commercial and industrial potential in an area predominantly rural



CATO RIDGE – PROJECT DESCRIPTION





PROJECT DESCRIPTION		PROJECT ATTRIBUTES	CONSTRUCTION	ANTICIPATED OPERATIONALISATION
 Cato Ridge Logistics Hub: Comprise of an Intermodal Terminal, a Logistics Park for manufacturing and warehousing, Mega Truck Stop with 1000 parking bays and a Tank Farm 	•	Location: Cato Ridge Investment: R18bn Jobs: 6500 (P & C)	Construction expected in 2022/2023	Operationalisation expected in 2025
				99



CATO RIDGE – CURRENT STATUS



Project Milestone Achieved:

- Project modelling complete for Phase1
- Some regulatory compliance achieved
- Project Pre-Feasibility Study completed;
- Bankable Feasibility
 Study underway

Next Project Milestone:

- Finalisation of land sale (agreement has been reached between Assmang and the Consortium)
- Finalisation of bulk infrastructure
- Truck Stop
- Funding

Challenges:

- Bulk services –
 eThekwini and
 National Treasury
 looking into this
 and the NDB is
 also considering
 funding the
 infrastructure
- Agreement with Transnet
- Act 70 of 1970

Mitigation:

- TIKZN and
 EThekwini to
 convene a
 brokering unit
- Engagement with National dept of Environmental Affairs

100



CATO RIDGE- PROJECT SIGNIFICANCE

PROJECT DESCRIPTION	ECONOMIC IMPACT	INFRASTRUCTURE COST	ESTIMATED RATES INCOME
Inland Dry Port	 Project will unlock port congestion by providing an Inland Dry Port It will also unlock economic development in an area which is predominantly rural. It will create an export hub for the Province. 	Bulk infrastructure: R2.2 billion	



PROJECT DESCRIPTION	PROJECT ATTRIBUTES	CONSTRUCTION	ANTICIPATED OPERATIONALISATION
Tier 1 : Investment Projects Nyanza Light Metals : Production of Titanium Dioxide Pigments (Chemicals)	Nyanza Light: Value - R 4.5 billion (R130 million for the Technical Service Center-Phase 1) Jobs - 800 constructions and 550 permanent Estate: Phase - 1F Land Size: -49 ha	 Construction of the TSC Practical Completion Phase 2: 2023 	March 2022 TSC Phase 2: Q1 2024
Project Milestones Achieved: o 98% construction of Phase1 o 507 Jobs created	Next Project Milestones: Operation of Phase 1 Detail Design for Phase 2	 Challenges: Revision of WULA application Funding of supporting infrastructure Phase 2 &3 Financial close Offtake agreements lapse and alternative sources are procured 	Mitigation: EDTEA assist in expediting of WULA Application Assist with the funding application support Continuous engagements with stakeholders (Transnet, CoU)
N2 Interchange upgrade	Project awarded – June 2021 – PLC in place – Project awarded at R543million	Construction in progress	o 2023



PROJECT DESCRIPTION	PROJECT ATTRIBUTES	CONSTRUCTION	ANTICIPATED OPERATIONALISATI ON
Wilmar Processing: Edible Oil Refinery (Agro-processing)	Value: R1.1 billion Jobs: 1000 constructions and 202 permanent Estate: Phase – 1A Land Size: 10 ha	Construction underway	March 2023
Project Milestones Achieved:	Next Project Milestones: Completion of civil works Completion of mechanical works and tank farms Value: R1 Billion Jobs: 350 constructions and 182 operational Estate: Phase 1F Land Size: 8.499 ha	 Challenges: Potential community unrest Wayleave extension Timelines on lease lapsed, to be reviewed Financial close 	Mitigation: Facilitate stakeholder community engagements Timelines to be reviewed
Project Milestones Achieved: O Preliminary design completed O Top structure funds approved- R170M O EIA Approved O Black Industrialist Grant Approved- R50M	Next Project Milestones: o Financial close	 Challenges: Risk of offtake agreements lapsing Equity funding challenges 	Mitigation: Continuous engagement with investor and stake holders 102



PROJECT DESCRIPTION	PROJECT ATTRIBUTES	CONSTRUCTION	ANTICIPATED OPERATIONALISATION
Pro Star Paints: Manufacturing of high quality industrial and architectural coating	Value: R 141 Million Jobs: 50 constructions and 50 operational jobs Estate: Phase 1A Land Size: 2. 12 ha	 March 2022 RBIDZ is in the process of appointment of a Contractor to build the top structure ongoing 	December 2022
Project Milestones Achieved: O Approval of top structure funding- R47M O Construction Tenders closed in Dec'21	 Next Project Milestones: Appointment of the Contractor Construction of top structure 		
132/11kV 40MVA Substation: Site identified Detail designs of substation completed	Location: Phase 1A To provide sufficient power to existing investor-Wilmar and other investors in the phase Jobs: 20 Project Value R128M	April 2022 Challenges: Application Funds for Switching Station to dtic of R26 required co-funding Wilmar to start commissioning in Nov 2022	November 2022 Mitigation: Co-funding requested from EDTEA and City of Umhlathuze Ongoing engagements with EDTEA and dtic



PROJECT DESCRIPTION	PROJECT ATTRIBUTES	CONSTRUCTION	ANTICIPATED OPERATIONALISATI ON
PROJECTS TO BE APPROVED BY THE BOARD IN 21/22 FINANCIAL YEAR	 Location: TradeZone 2 Cold Storage Management Jobs: 50; Value: R250m. 	Construction for all listed projects to start in March 2023	Operations expected to commence in the second quarter of
 Cold Storage Management(Citrus Storage) Tightline Fisheries (Seafood 	 Tightline Fisheries - Jobs: 78; Value: R45m. Monustep / Safran - Jobs 	except for Smartway Electronics as it is awaiting funding	2024
processing) 3. Monustep / Safran (Developer/Parachute	100; Value: R95m.Smartway Electronics -Jobs: 150; Value: R56m	approval from the KZN Growth Fund.	
Manufacturing4. Smartway Electronics5. African Surgical Resources (Pharmaceutical)	equipment only. Building TBC. • African Surgical Resources - Jobs 496; Value R385m		
DTP	R835 million		
SPS Manufacturing: Production of PVCO pipes Expansion valued at R106 million was conducted in 2020 & 2021. The expansion will attract an additional 26 permanent jobs once completed in 2022.	Investment Value - R 332 million Jobs — 94 permanent Estate: Phase — 1A Land Size: -4.985 ha	 Construction completed in 2016 Expansion 2020 & 2021 	Operational since 2016
RDIDZ			104



KING CETSHWAYO HOSPITAL – DESCRIPTION & STATUS



PROJECT DESCRIPTION	PROJECT ATTRIBUTES	NEXT MILESTONES	CONSTRUCTION & OPERATIONALISATION
King Cetshwayo Private Hospital: 110 bed facility. Project owners are: Wagna Projects (Pty) Ltd Long term lease secured Market Study done – 2020. Consent from Royal House and Tribal Authority EIA Record of Decision Approval from Department of Health and Valid Hospital Licence.	 Location: Ulundi Investment: R214 m Jobs: 150 to 219 	Site development and infrastructure finance	Construction expected in 2022/2023 Operationalisation expected in 2023
			103



XYLOMED – PROJECT DESCRIPTION

PROJECT DESCRIPTION	PROJECT	CONSTRUCTION	ANTICIPATED OPERATIONALISATION
 XyloMed Pharmaceuticals Manufacturing Project will design and manufacture new (about 2100) medicinal products that have relevance in African Markets and global 	 Location: Ethekwini Investment: R3.5bn Jobs: 500 Jobs (P) 1,000 (C) 	2022/23	2025





XYLOMED – PROJECT DESCRIPTION

PROJECT DESCRIPTION	PROJECT	CONSTRUCTION	ANTICIPATED OPERATIONALISATION
 Project Milestone Achieved: Business Plans Technical Design MOU signed between XyloMed and UKZN for the R&D of product 	 Next Project Milestone: Regulatory approvals Securing funding for BFS Construction 	• Funding for project Bank Feasibility Studies	 Mitigation: Engaging DTIC and IDC for feasibility funding of R15m



COLENSO ADVANCED POWER, ENERGY & CHEMICALS

PROJECT DESCRIPTION AND BACKGROUND	The project focuses on converting coal into gas. The process of gasification to LNG /CNG. Production of co-product and/or bi-product chemicals (& future commercialisation of carbon capture). Synthesized LNG to major power users (such as peaking/baseload power plants, smelters, refiners, mining, manufacturing and other industrial operations) for reliable power generation purposes.
VALUE OF INVESTMENT	R6.3b for the first phase (Gasification Plant to produce 320k tonnes / annum) R3.48b for the second phase (Gas fired power plant).
JOBS TO BE CREATED	19, 000 Full time employment jobs by direct, indirect and induced effect.
PROJECT LOCATION	Colenso town with secured site of 100 ha.
PROXIMITY	The site has been selected on its proximity to fuel supply, water supply and logistics infrastructure.



THUKELA LIFESTYLE RESORT

Provincial Location	Mandeni, iLembe District
Company Name	Thukela Lifestyle is a Medical Tourism and Luxury Lifestyle Resort located on the Tugela River & close to the
and	ocean in KwaZulu-Natal. It is approximately 45 minutes' drive from Durban and 25 minutes' drive from the
Background	King Shaka International Airport
Economic Sector	Tourism and Property Development
Description of	This is a lifestyle wellness estate including residential (eco-estate)
the	Thukela is planned to be a dynamic lifestyle wellness development on approximately 448 hectares of land
Project and	The development is a holistic wellness facility offering a private hospital, complete health, wellness,
product	education, retail and tourism experience.
Investment	R1.4 billion - Initial phase consists of a private hospital, health and hospitality top-structures and
	residential
Value	estate; and
(ZAR)	R2.2 billion – Remaining phases will consist of retail, shopping centre, education facilities,
	retirement and further residential estate
Sources of funding	Project initiators (own funding)
	In due diligence with Development Fund Institutes for 50% of the first phase value
	Looking for other funders of the project
Funding gap (ZAR)	R3 billion
Incentive available	Information available on enquiry
No. of jobs	10 000 direct jobs and 25 000 construction jobs



FUNDING REQUIRED

THUKELA LIFESTYLE RESORT

- Environmental authorisation for the whole development (phases 1-4) has been approved
 The whole site has been released from the provisions of The Subdivision of Agricultural land Act No.70 of 1970
 Licence for the private hospital approved by the KwaZulu-Natal Department of Health
 Project Owner/Developer has land sale agreement with current land owner
 Final feasibility, design and engineering has been completed;
 Planned construction term for initial 8 top structures (Phase I & private hospital) carries a 36month period (a planned draw down schedule can be provided on request)
 Letter of Intent signed with the medical Group to operate the Private Hospital and health divisions
- R1.4 billion Initial phase consists of a private hospital, health and hospitality top-structures and residential estate; and

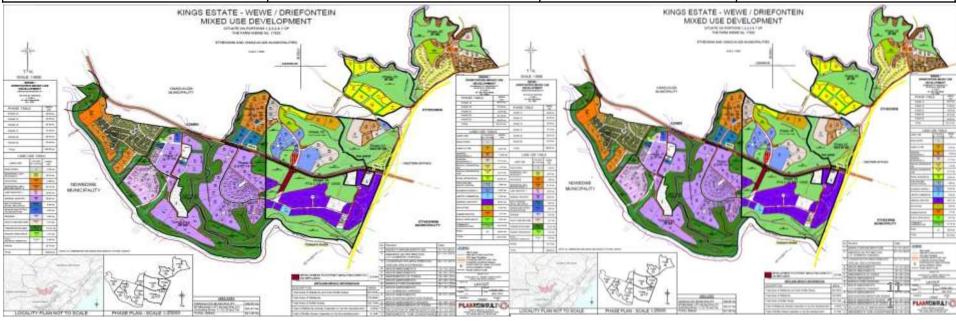
Letter of Intent signed with the hotel and Hospitality Group to operate all hospitality divisions

R2.2 billion – Remaining phases will consist of retail, shopping centre, education facilities,
 retirement and further residential estate



KINGS ESTATE – PROJECT DESCRIPTION

PROJECT DESCRIPTION	PROJECT ATTRIBUTES	CONSTRUCTION	FUNDING SOURCES
Kings Estate: Development of a mixed use commercial, industrial and residential estate in the north near KSIA.	Location: Border of EThekwini Municipality and KwaDukuza Municipality		Developer Looking for additional partners
Land size is 651 ha			





KINGS ESTATE – SIGNIFICANCE

PROJECT DESCRIPTION	ECONOMIC IMPACT	INFRASTRUCTURE COST	RATES CONTRIBUTION
Kings Estate: Development of a mixed use commercial, industrial and residential estate in the north near KSIA.		Infra Cost: R615 million Made up of: Bulks R415 million Roads R200 million	



NTSHONGWENI HUMAN SETTLEMENT- CURRENT STATUS

CURRENT STATUS	PROJECT IMPACT	INFRASTRUCTURE COST	Estimated Rates Income
Human Settlement& Light Industrial	Location: Durban - West	R30 billion	Anticipated rates income: R400 m
☐ Approvals: ☐ Act 70 of 70 – approved	• Investment: R30 billion		
Current Status: □ EIA – underway □ WULA applications □ SPLUMA applications	• Jobs: 5 200		



WHETSTONE BUSINESS PARK- STATUS & IMPACT

CURRENT STATUS	PROJECT IMPACT	INFRASTRUCTURE COST	Estimated Rates Income
Light Industrial, logistics & general business:	• Location: Durban - North		
		R1,4 billion	
☐ Land- 32ha site - secured.	 Investment 	,	
Act 70 of 70 – phase 1 approved	: R1,4		
☐ EIA ROD – Phase 1	billion		
☐ WULA approved – Phase 1	• Johs: 1 850		
Current Status:	• Jobs: 1 850 1 100 (C)		
□ Act 70 of 1970 – Phase 2	750 (P)		
(constraint/key challenge)	750 (17		
☐ SPLUMA application for Phase 2			



PRIVATE CATALYTIC DEVELOPMENT

Catalytic projects in the pipeline

Project	Comments	District
Amajuba Health Care centre	Plans are underway to construct the Amajuba private hospital. Doctors suites, apartment hotel, affordable housing, offices - value R750 million	Amajuba
Newcastle Airport	A proposed refurbishment of the Airport has been planned for.	Amajuba
Newcastle Dry Port	Establishment of dry port within Newcastle	Amajuba
Airport Relocation	The project has been registered as a PPP and full feasibility is to due to commence soon.	KCD
Msunduzi Catalytic project developments	Private funding (Hesketh estate) R22 Billion	UMgungundlovu



INFRASTRUCTURE PROJECTS

PROJECT DESCRIPTION	PROJECT ATTRIBUTES	CONSTRUCTION	ANTICIPATED OPERATIONALISATI ON
Railway line: Route and tie-in point identified	Location: Phase 1F Design and construction Railway line will be an integral part of the project for Nyanza Light Metals as well as it will assist in mitigating increase of traffic volumes Jobs: 50 Project Value R129M	Challenges: ■ Application for funds submitted to dtic (SEZ and CIF)	 Mitigation: Co-funding requested from EDTEA and City of Umhlathuze Ongoing engagements with EDTEA and dtic



STRATEGIC INTEGRATED PROJECTS:



	ANNEXORE. I ROOKESS OF DATE ON STRATEGIC INTEGRATED I ROSECTS (SITS)								
No	Intervention	Intended Outcome	High Level Outputs/Targets (Specify Timelines)	Implementation Progress with quantitative & qualitative analysis including focus on women, youth and persons with disabilities information where applicable	Challenges & Mitigation Measures				
Ir 21 cir co eir R tt co ir e co ir e co ir e ir e co ir e co ir e co ir e co ir e co ir e co ir e co ir e co ir e co ir e co ir e co ir e co ir e co ir e co ir e co ir e co ir e co ir e co ir e ir e co ir e ir e ir e ir e ir e ir e ir e ir	act No. 23 of 2014: antification and control of public and control of public and control of public and control of significant accommon or social and control of public and control of significant accommon or social accommon or	n of shovel ready projects and those identified	investment; 550000 job opportunities created Transformation; sustainability, contractor and skills development	Lower Tugela Bulk Water Supply Scheme - Phase 1 Hand-Over Lower Umkhomazi Bulk Water Supply Scheme Design	Challenge N/A LHWP: Challenge-Namibia No-Objection statement still outstanding-will delay availability of foreign funds once required. An updated progress reports required before we lose the international funding on this project Mitigation-The DWS Minister and DG are taking action and it is proposed to raise the issue at the next BI-National Commission to be held in Namibia. A letter was drafted by the department to Namibia on the issue in June 2022				



No Interver	ntion Intended Outcome	High Level Outputs/Targets (Specify Timelines)	Implementation Progress with quantitative & qualitative analysis including focus on women, youth and persons with disabilities information where applicable	Challenges & Mitigation Measures
Infrastructure Development 2014 -To pro the facilitation ordination or infrastructure development of si economic o importance Republic; to	Act, n of showide for ready project and co-and the form of public identified through which is SIDS process ignificant well resocial regulatory to the reforms ain ensure at build in the public; priviple given partnerships colanning, and on; to at the goals of are	tio Purchase Procurement ovel Programme (2000MW) (RMIPPPP) exts These projects will be available ose to generate energy output where called upon (to avoid load the shedding) and provide ancillary asservices to reduce the significant as cost of using diesel that is currently the only option available to the buyer. At the ling same time, the programme will support socio-economic attended development, job creation, local manufacturing and South African participation. Contributes to the R340 billion private sector investment and potential 550000 job opportunities to be created from the overall investment Transformation; sustainability	**Purchase Procurement Programme (2000MW) **The programme is attracting (R60.2bn in investment) **22,346 employment opportunities for the construction and Post (Sconstruction) **5,68illion in socio-economic, eenterprise and skills development (Commitments) **Scatec Solar PV and Battery Storage (Projects, Kenhardt1, 2 and 3 signed of their project agreements under the	applications (Mulilo & Karpowership) • DTIC: Solar PV panel local content thresholds. • DFFE: Karpower ship environmental appeal. • DoD: SANDF no objection letters. • Water Use License delays Mitigation: • ISA letter to responsible department has been drafted—shared by SIP coordinator • Appeal review consultant appointed. Ministers' decision was due end June 2022, but extension provided • The challenge of Water Use Licenses will be escalated to the DG of the department



No Intervention	Intended Outcome	High Level Outputs/Targets (Specify Timelines)	Implementation Progress with quantitative & qualitative analysis including focus on women, youth and persons with disabilities information where applicable	Challenges & Mitigation Measures
Development Act, 2014 -Tos provide for the facilitation and co-ordination of publici infrastructure tevelopment which is of significant economic or social importance to the Republic; to ensure that infrastructure	mplementation of shovel ready projects and those dentified through the SIDS process well as regulatory reforms aimed at building broad-pased public; private	Transformation; sustainability, contractor and skills development	Inconstruction N3 Cato Ridge to Dardanelles: KwaZuluNatal N3 Dardenelles to Lynnfield Park: KwaZuluNatal N3 Ashburton Interchange to Murray Road: KwaZuluNatal.	The South African National Roads Agency Limited (Sanral) has appointed the Development Bank of Southern Africa(DBSA) as an independent and lead adjudicating body. The DBSA will act as the infrastructure procurement and delivery management support agency for Sanral as the entity works to finalize awarding of the five contracts, which are worth R17.4 billion



No	Intervention	Intended Outcome	High Level Outputs/Targets (Specify Timelines)	Implementation Progress with quantitative & qualitative analysis including focus on women, youth and persons with disabilities information where applicable	Challenges & Mitigation Measures
II C S S F ii C F P ii t 8 P	pevelopment Act, 2014 -To provide for the facilitation and co-ordination of public afrastructure development which is of agnificant economic or accial importance to the depublic; to ensure that afrastructure	implementation of shovel ready projects and those identified through the SIDS process well as regulatory reforms aimed at building broadbased public private partnerships	Transformation; sustainability, econtractor and skills development	•Small Harbours Development –Package B: KwaZulu-Natal, Northern Cape, Eastern Cape	Challenge The N3 New alignment via De Beers Pass in the Free State remains to be resolved. According to the consultants SANRAL has run out of time to build the Pass under the current Concession. Mitigation The PICC Council meeting of 12 May 2022 resolved that the Department of Transport should resolve the matter urgently



No Inter	vention lı	ntended Outcome	High Level Ou	utputs/Targets (imelines)	Implementation Progress with quantitative & qualitative analysis including focus on women, youth and persons with disabilities information where applicable	Challenges & Mitigation Measures
Infrastructur Developme 2014 -To p the facilitati ordination infrastructur developme of economic importance Republic; that in developme Republic priority in approval implementa	nt Act, n brovide for reaction and co-and of public ider e thro nt which is SIDS significant well or social regulate to the refo to ensure at frastructure brownt in the public is given part planning, and ution; to hat the nt goals of te are	elementation of shovel dy projects that those ntified bugh the sprocess as a learn with a specific private	550000 job oppo Transformation; contractor development	ortunities created sustainability, and skills	Human Settlements Projects (SIP24) Projects in construction: Greater Cornubia (KwaZulu-Natal): 2662 units completed in Phase1 along with some social amenities. 1946 units	Mitigation: BFI Submission for 3-year MTEF Period was submitted for Greater Cornubia.



No Intervention	Intended Outcome	High Level Outputs/Targets (Specify Timelines)	Implementation Progress with quantitative & qualitative analysis including focus on women, youth and persons with disabilities information where applicable	Challenges & Mitigation Measures
infrastructure redevelopment which is of significantice economic or social importance to the Republic; to ensure that infrastructurer development in the Republic is given priority in planning, approval and	implementation of shove ready projects and those identified through the SIDS process as well as regulatory reforms aimed at building broad-based public; private partnerships	el 550000 job opportunities created is Transformation; sustainability, econtractor and skills development ess	SIP22: SPACE INFRASTRUCTURE HUB SANSA has updated the business case for the SIH on recommendation from ISA with the assistance of GTAC.	Mitigation: BFI Submission was submitted at the end of May 2022.



No	Intervention	Intended Outcome	High Level Outputs/Targets (Specify Timelines)	Implementation Progress with quantitative & qualitative analysis	Challenges & Mitigation Measures			
			(specify fiffeines)	including focus on women, youth				
				and persons with disabilities				
				information where applicable				
fo C ir C	ocilitation and co- ordination of public ofrastructure levelopment which is of significant	Accelerate implementation of shovel ready projects and those identified through the	R340 billion private sector investment 550000 job opportunities created Transformation; sustainability, contractor and skills development	The implementation of a bridge requires the following skills set:	Challenge: Lack of Skills Set for Implementation. Funding support Mitigation: Artisans from DPWI will join the SANDF teams to augment the available capacity.			
iri R H C R C iri G H	mportance to the republic; to ensure nat infrastructure levelopment in the republic is given priority in planning, approval and	SIDS process as well as regulatory reforms aimed at building broad-based public; private partnerships			These teams will be deployed to provinces for the implementation of 24 bridges per quarter BFI Submission concluded			



	AMMERORE. I ROGRESS OF DATE ON STRATEGIC INTEGRATED I ROJECTS (SII S)							
No	Intervention	Intended Outcome	High Level Outputs/Targets (Specify Timelines)	Implementation Progress with quantitative & qualitative analysis including focus on women, youth and persons with disabilities information where applicable	Challenges & Mitigation Measures			
fooin doein Rt dRpain edtr	acilitation and co- rdination of public frastructure evelopment which is f significant conomic or social apportance to the epublic; to ensure lat infrastructure evelopment in the epublic is given riority in planning, pproval and	Accelerate implementation of shovel ready projects and those identified through the SIDS process as well as regulatory reforms aimed at building broad-based public; private partnerships	550000 job opportunities created Transformation; sustainability, contractor and skills development	SIP26: Rural Roads Programme–685km over MTEF period (228km per year) South African road network is estimated at a total of 750000km– both paved and unpaved (gravel) Of	Mitigation: ISA's Technical Advisory Panel members appointed to assess the pricing for the standardization of the various options for rural roads			



No	Intervention	Intended Outcome		utputs/Targets Fimelines)	Implementation Progress with quantitative & qualitative analysis including focus on women, youth and persons with disabilities	Challenges & Mitigation Measures	
					information where applicable		
fo o in d o e in R th d R p a in e d tr p	nfrastructure evelopment which is f significant conomic or social nportance to the epublic; to ensure nat infrastructure evelopment in the epublic is given riority in planning, pproval and	implementation of shove ready projects and those identified through the SIDS process as well as regulatory reforms aimed at building	IS50000 job opp sTransformation; econtractor development s	ortunities created sustainability, and skills	SIP28: PV and Water Savings on Government Buildings Programme. •The NDPWI has undertaken a Feasibility Study with the assistance of National Treasury's Government Technical Advisory Centre (GTAC) that has identified the benefit of	Mitigation: Artisans from DPWI will join the SANDF teams to augment the available capacity. These teams will be deployed to provinces for the implementation of 24 bridges per quarter BFI Submission concluded	



	Attrexast. Trackets of Date att attached integrated Trace (at a)							
No	Intervention	Intended Outcome	High Level Outp	-	quantitative including for and persons	tion Progress with & qualitative analysis cus on women, youth with disabilities where applicable	Challenges & Mitigation Measures	
for comparing the comparing th	nfrastructure relevelopment which is development which is development or socially mortance to the sepublic; to ensure and infrastructurer levelopment in the republic is given conty in planning, bupproval	mplementation of shove eady projects and those dentified through the SIDS process as well as egulatory teforms aimed at building	investment 550000 job oppor Transformation; contractor development	tunities created sustainability, and skills	Government I Relevant governance established a A Project In developed a Director-Gene	working streams 8 structures have been and operationalized applementation Plan was and presented to the eral of DHA has been developed for	Shortfall in funding to deliver on the phase programme. Approximately R500m was made available from National Treasury. Mitigation: BFI application was submitted to cover the gap of ~R700 million	



No	Intervention	Intended Outcome	High Level Outputs/Targets (Specify Timelines)	Implementation Progress with quantitative & qualitative analysis including focus on women, youth and persons with disabilities information where applicable	Challenges & Mitigation Measures
	economic or socionimportance to the Republic; to ensure that infrastructure development in the Republic is given priority in planning approval	p-implementation of show ready projection of show ready projection of show ready projection of show ready public; private opartnerships ending the show reference of show ready public; private opartnerships ending the show ready private opartnerships ending the show ready project of show ready proj	io investment vel 550000 job opportunitie cts created see Transformation; sustainability contractor and skill he development as as	rSIP33: Solar Water Initiative (Heater) Programme s • Feasibility Completed but requires updating. , • Engagement with funders under sway who have expressed interest in funding the updated feasibility study and the rollout of the programmme. SIP34: Student Accommodation SHIP PHASE1 PROJECT All 8 Projects are in construction with a total of 8, 248 beds in various institutions across the country. SHIP PHASE2 PROJECT A total of 12 feasibility studies have been completed with a potential yield of 23,890 beds to be	Challenge: N/A . Challenge: Delays due to no title deeds, rezoning and land claims on rural campuses. Delays in confirmation and transfer of landparcels from Government departments to Institutions.



No	Intervention	Intended Outcome	High Level Outputs/Targets (Specify Timelines)	Implementation Progress with quantitative & qualitative analysis including focus on women, youth and persons with disabilities information where applicable	Challenges & Mitigation Measures
	infrastructure development which i of significan economic or socio importance to the Republic; to ensure that infrastructure development in the Republic is giver priority in planning	implementation of show ready projects and though through through syllatory reforms aiment building, broad-based public; privo partnerships	o investment vel 550000 job opportunities created ots Transformation; sustainability secontractor and skill development as as as	rSIP35: SA Connect Programme Phase 1: KZN – 1 385 Facilities Schools – 1 023 Post Office – 37 Health – 103 Post Office – 44 Rural – 1 Government – 183 Thusong – 5 Phase 2: KZN SITA Government – 1 007 / 14 742 Telecom Companies Schools – TBC / 18 520 Hospitals – TBC / 1764; Clinics – TBC / 3967 SAPS – TBC/567 Traditional and TACs – TBC / 8241 SDIC (Broadband Infraco & Sentech) Open Access Base Stations = TBC/840 Community WiFi Hotspots – TBC/33 539 Households VSAT connections = TBC/1 600 SMMEs, ISPs, WASPs, MVNOS to lease.	